Manfrotto LIGHTING AND CINE SUPPORT SOLUTIONS

2006/07



LIGHTING AND CINE

Manfrotto offers the widest and most professional choice of lighting support solutions to serve the photographic, motion picture, broadcast and entertainment industries. The company's unrivalled experience combines revolutionary concepts and innovative design with advanced production technology, ensuring quality products that are unmatched for performance and value.

Grouped into two broad families - Lighting and Cine - Manfrotto lighting products and accessories meet the demands of any photographic or video application be it in the studio or on location.

Every studio and location requirement, from lighting support and control to rigging, suspension, mounting and lifting is answered by Manfrotto's comprehensive range of Stands, Clamps, Arms, Brackets, Bars, Grip Head System, Pump Cup and Wall Plates, Lighting Booms, Autopole® System, Background Support Systems, Sky Track System, Still Life Tables, Multiclamp System, Lighting Control, Lighting Control Mountings and Adapters.

Safety is a priority for Manfrotto: all equipment is designed to meet international regulations such as DIN 15560, TUV, CE and ISO standards. Examples of safety features include cranks that cannot accidentally unwind, captive lock-off knobs, stainless steel or rust proof dachromatic treated sockets, high efficiency wheel brake shoes, rock-solid stand locking collars which ensure all-weather operation and first class quality components in steel, stainless steel, aluminum tube and die cast aluminum.

Manfrotto assures a fast and effective after-sales support, including full availability of spare parts for all of our products



SUPPORT SOLUTIONS

This catalog of products is the result of over 30 years of experience in manufacturing stands and supports for the lighting industry. Manfrotto's extensive cooperation with world-leading lighting manufacturers and technicians guarantees a perfect match between professional requirements and tools.

CONTENTS

LIGHTING SUPPORTS **CINE SUPPORTS** LIGHTING AND CINE ACCESSORIES

KEY TO SYMBOLS

















Size *







Height



Length

Footprint







Distributed Load on Level Ground

Maximum Load on Fully Extended Stand at 6° Inclination



Gravity Cast

Cushioned

Black Chrome

17mm Stand Female Attachment

German Safety Standard

* NOTE: in product specifications you will often see a note referring to the spigot/socket type of the product (e.g. 'type 14"). This type number refers to the spigot and socket variants shown on page 197.



For stands with maximum load over 3kg, this brochure specifies, in accordance with DIN 15560 norm, the load when the stand is fully extended at an inclination of 6° from vertical.

DIN 15560 specifies the maximum load on a 'non-windup' stand is 18kg. Optional wheels invalidate the height and load specifications according

ORDERING

Products may be ordered by using the product code together with its title. Optional Black (B) finish, Air Cushioned (AC), Black Chrome (CB) finish and 17mm female attachment (J) versions are available where indicated. Add **B**, **AC**, **CB** or **J** to the product code when ordering.

Lighting Stands don't fall inside the European directive 98/37/CE and for this reason they don't need "CE" mark.






Manfrotto's Lighting line includes everything you need in a photographic or video studio. You can find a wide range of lighting stands, background supports, booms, ceiling suspension systems, still life tables, light and heavy hooks and a large selection of accessories allowing extreme customization of products and set-ups.

Innovative designs and high quality materials make these products safe and user friendly. In every single product you can spot several technical/manufacturing solutions designed to solve day-to-day transportation and handling problems. Last but not least our products' design allows for quick and simple maintenance.

Contents

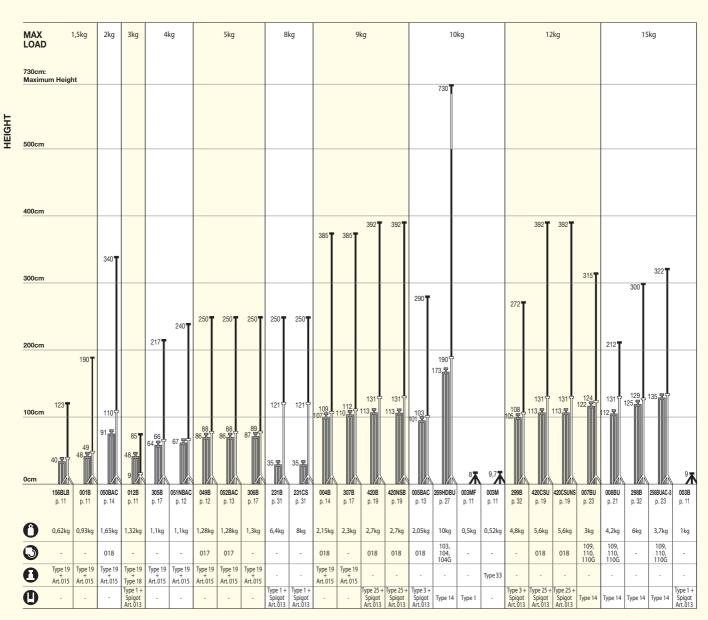
STANDS
CLAMPS
ARMS, BRACKETS, BARS AND PUMP CUP
LIGHTING BOOMS
AUTOPOLE SYSTEM
BACKGROUND SUPPORT SYSTEMS
SKY TRACK SYSTEM
STILL LIFE TABLES AND MULTICLAMP SYSTEM





Manfrotto's range of stands consists of different product families which differ in design and materials depending both on the applications for which they are intended and on the type of light they support.

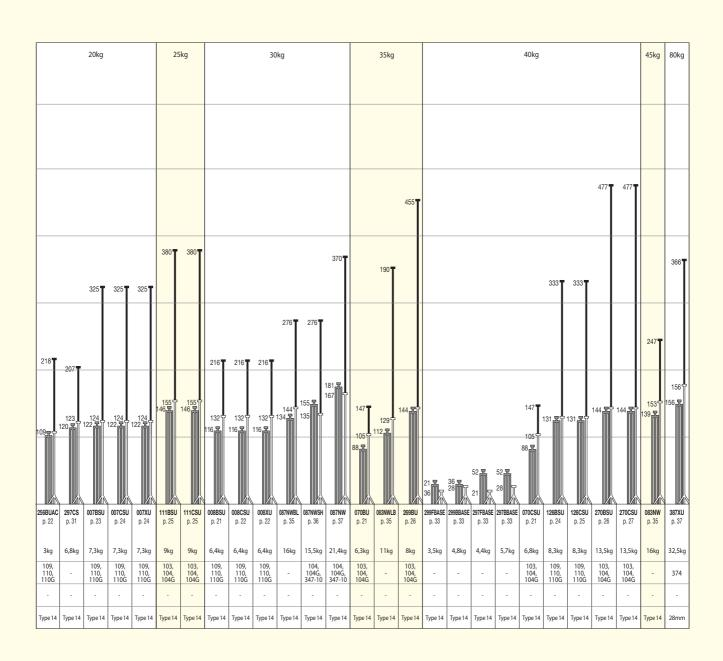
To make reference to this section as easy and as useful as possible we have grouped the stands by load capacity: by knowing the weight of the light for which you need a stand you will be able to choose the one that match you needs from the different versions.



Weight

Suggested Wheels

Spigot Size







MINI BACKLITE BASE **FEMALE ATTACHMENT 003MF**







40cm



The hole at the end of each leg enables the user to nail the stand to the floor, hang it on a wall or fix it to the ceiling.

BACKLITE BASE 003B 60cm Type 1 + Spigot Art. 013 Fold away base. **BACKLITE** STAND 012B 1,32kg Pole type 18 + type 19

MINI BACKLITE BASE **MALE ATTACHMENT 003M**













Type 33 10kg

Same as 003MF but with 16mm male attachment (Type 33).



3kg Base type 1 + Spigot Art. 013



LOW MINI PRO STAND 156BLB

















1,5kg Type 19 + Adapter art. 015

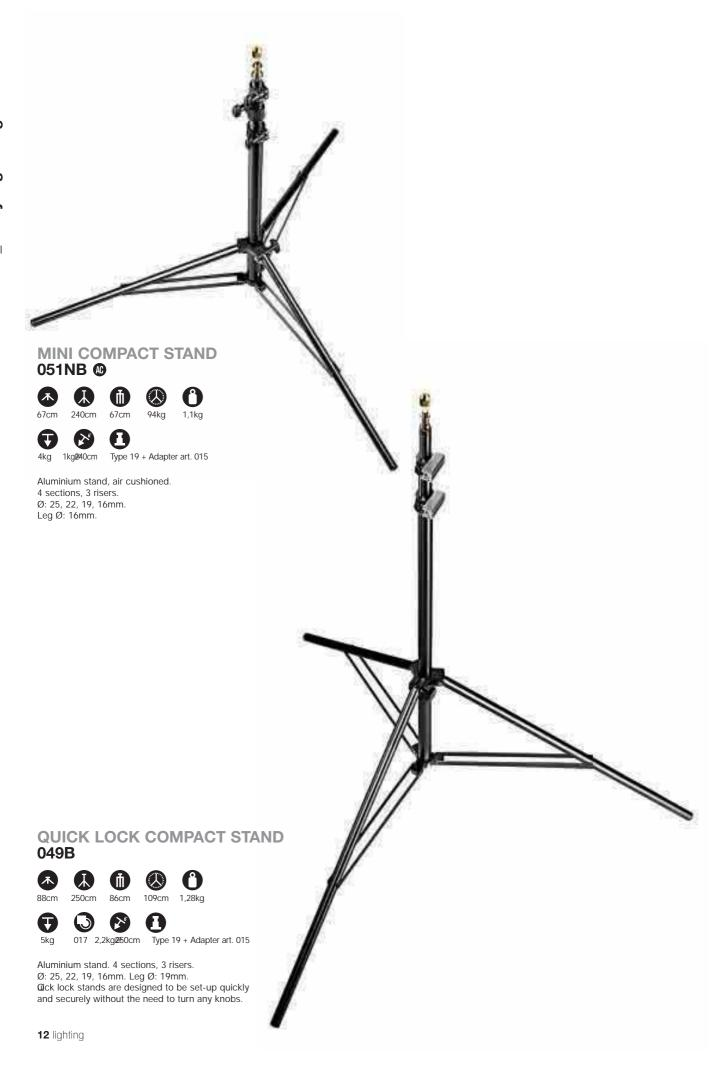
Aluminium stand. 4 sections, 3 risers. Ø: 25, 22, 19, 16mm. Leg Ø: 16mm. Perfect for background lights.



Aluminium stand. 5 sections, 4 risers.

Ø: 25, 22, 19, 16, 13mm. Solid flat legs 15 x 5mm.

An ideal stand for kits due to its compact design.











POLE FOR BACKLITE STAND 122B







0,32kg Top type 18 Bottom type 19

2 section (Ø 22, 19mm) aluminium pole. Minimum height: 48cm. Maximum height: 80cm.



BABY STAND EXTENSION 099B








0,6kg Top type 19 Bottom type 1

3 section (Ø 25, 22, 19mm) aluminium extension. Minimum height: 88cm. Maximum height: 235cm.









COMBI-BOOM STAND WITH SANDBAG 420B

















Type 25 + Spigot art. 013 9kg 0,9kg@92cm 018

Aluminium stand. Supplied with sandbag counterweight (empty) for maximum stability and smoothness 4 sections, 3 risers. Ø: 35, 30, 25, 20mm. Leg Ø: 22mm.

Minimum extension boom: 19cm Maximum extension boom: 191cm

Maximum load at boom full extension: 2kg with counterweight.

COMBI-BOOM STAND WITHOUT SANDBAG 420NSB Not illustrated

Same as 420B without counterweight.

COMBI-BOOM STAND HD WITH SANDBAG 420CSU











lacksquare12kg 1,5kg@92cm 018

Type 25 + Spigot art. 013

Same as 420B but with legs and column in steel, last two sections in aluminium.

Maximum load at boom full extension: 5kg with 35kg of counterweight.

COMBI-BOOM STAND HD WITHOUT SANDBAG 420CSUNS Not illustrated

Same as 420CSU without counterweight.



BLACK ALU FOLLOW SPOT STAND 070BU













Œ



35kg 18kg@47cm Type 14 103, 104, 104G

Black aluminium stand. 2 sections, 1 riser. Ø: 50, 40mm. Leg Ø: 30mm. 1 levelling leg. Memory collar included.

FOLLOW SPOT STAND 070CSU











105cm









Chrome plated stand. 2 sections, 1 riser. Ø: 50, 40mm. Leg Ø: 30mm.

1 levelling leg. Memory collar included. This stand was named for its low height and high payload



Black Aluminium stand. 2 sections, 1 riser. Ø: 35, 30mm. Leg Ø: 22mm. 1 levelling leg.

Black zinc plated stand. 2 sections, 1 riser. Ø: 35, 30mm. Leg Ø: 22mm. 1 levelling leg.



22 lighting

1 levelling leg.





SENIOR STAND 007CSU



















20kg 6,7kg@25cm Type 14 109, 110, 110G

Chrome plated steel stand. 3 sections, 2 risers. Ø: 35, 30, 25mm. Leg Ø: 22mm. 1 levelling leg.

SENIOR STAND 007XU









HEAVY DUTY STAND 126BSU @



Ø






















40kg 3kg883cm Type 14 109, 110, 110G

Chrome plated steel stand. 3 sections, 2 risers. Ø: 40, 35, 30mm. Leg Ø: 22mm. 1 levelling leg











PEG ADAPTER SET 087PA



0,6k

To be used where, for safety reasons, the stand must be secured to the floor. 80mm . Set of three.



WIND-BRACING KIT 087WBK



1kg





SAFETY COLLAR 30MM 697

Secondary safety system for all speaker stands. When locked into position, it stops upper stand sections from dropping when you open the stand locking knob.



SAFETY COLLAR 35MM 698

Same as 697, for 35mm tube.



SAFETY COLLAR 40MM 699

Same as 697, for 40mm tube

BLACK ALU STAND EXTENSION 142B



O



2,4kg Top type 14 Bottom type 37

2 sections (Ø 35, 30mm) black aluminium extension. Minimum height: 125cm. Maximum height: 210cm.



BLACK ALU SHORT EXTENSION 142SHB







2kg Top type 14 Bottom type 37

2 sections (Ø 35, 30mm) black aluminium extension. Minimum height: 75cm. Maximum height: 110cm.



STAND EXTENSION 142CS







3,6kg Top type 14 Bottom type 37

2 sections (Ø 35, 30mm) chrome steel extension. Minimum height: 125cm. Maximum height: 210cm.



SHORT STAND EXTENSION 142CSSH







3kg Top type 14 Bottom type 37

2 sections (Ø 35, 30mm) chrome steel extension. Minimum height: 75cm. Maximum height: 110cm.



BLACK ALU STAND EXTENSION 142ABS







2,1kg Top type 14 Bottom type 37

2 sections (Ø 35, 30mm) black aluminium extension. Length: 104cm.



STAND EXTENSION 142ACS







2,1kg Top type 14 Bottom type 37

2 sections (Ø 35, 30mm) chrome steel extension. Minimum height: 125cm. Length: 104cm.



BLACK ALU HIGH STAND EXTENSION 146B







2,8kg Top type 14 Bottom type 37

3 sections (Ø 35, 30, 25mm) black aluminium extension. Minimum height: 137cm. Maximum height: 314cm.



HIGH STAND EXTENSION 146CS







4,8kg Top type 14 Bottom type 37

3 sections (Ø 35, 30, 25mm) chrome steel extension. Minimum height: 137cm. Maximum height: 314cm.









These bases can be used for backlights of most sizes.

Simply add a century stand column to create your own rolling stand.

For leg storage fold up in a small package.

Universal head with 28mm sockets plus either 16mm socket or "pop-up" spigot.

Low profile base that slips easily into position on sets.

Leg levelling feature.



FOOT BASE SMALL 299FBASE













1 levelling leg. Complete with feet.



BRAKE BASE SMALL 299BBASE













1 levelling leg. Complete with braked wheels.



FOOT BASE LARGE 297FBASE













40kg Type 14

1 levelling leg. Complete with feet.

For compatible extensions see page 29.



BRAKE BASE LARGE 297BBASE









lacksquare

O

Type 14 40kg

1 levelling leg. Complete with braked wheels. Maximum payload up to 80kg at 366cm.

Simultaneous extension and retraction of all sections.

All components inside transmission box are made of carbon-nitrided casehardened steel for improving wear resistance.



Parts made by die cast aluminum to ensure longer lasting mechanical performance and extension linearity of column.



Assembled using bolts instead of rivets for simpler maintenance.



Double braced legs for extra stability, resistance and safety.

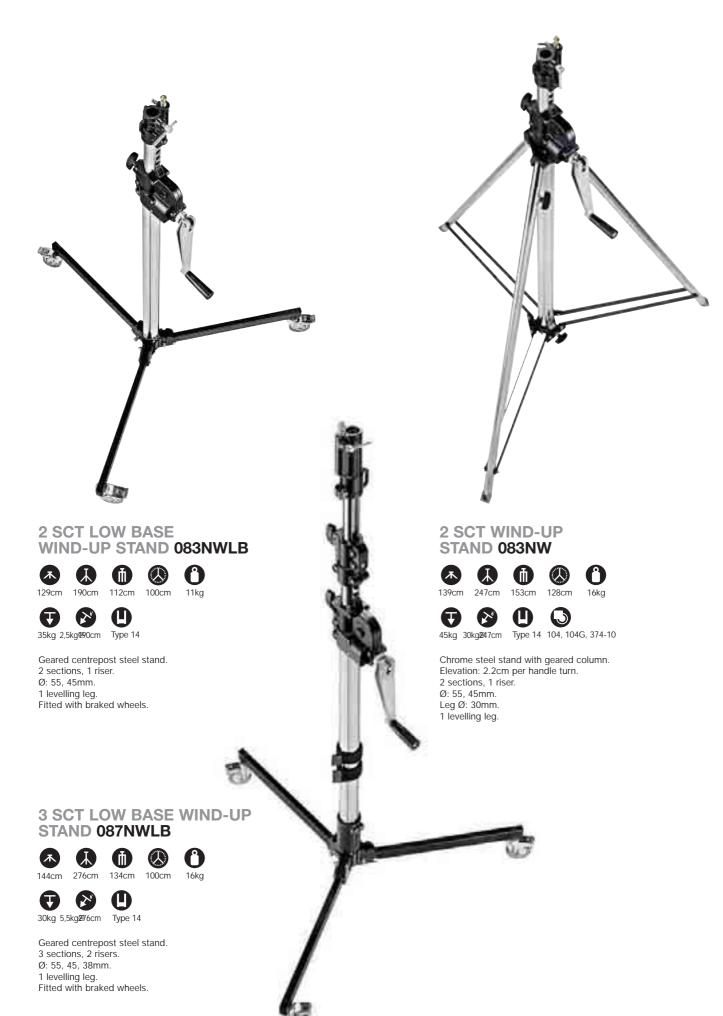


All stands in this series can be equipped with wheels (including types with brakes).



Aluminum feet for improved stability

and longer durability.











ALU MICROPHONE STAND 622B



195cm 108cm









Type 36

Aluminium microphone stand.

MICROPHONE CLIP MICC1



0,05kg

Standard type microphone clip.

MICROPHONE SPRING CLIP MICC2



0,05kg

Universal type microphone clip. Grabs microphones from diameter 20mm to 35mm.



STEEL MICROPHONE STAND 622CS











Chrome steel microphone stand.

TABLE TOP TRIPOD 209B











Small and portable, this table top tripod complete with 3/8" top attachment for microphone fits into any small holdall ready to give quick support, in any location. Supplied without microphone holder.

UNIVERSAL SHOCK MOUNT MICROPHONE HOLDER MICC4





Made in aluminium supplied with a rubber dampening system to prevent shocks and vibrations. This rubber system allows efficient rapid microphone mounting. The swiveling yoke has a 3/8" threaded hole that allows convenient mounting to the range of carbon fiber microphone booms. Accepts a large variety of microphones.



LE LOW STAND 602BSM























109, 110,110G

Black chrome plated steel stand. 2 sections, 1 riser. Ø: 40 - 35mm. Leg Ø: 22mm.

LE SELF LOCK STAND 256BMUAC



















Black steel base, aluminium sections, air cushioned stand. 2 sections, 1 riser.

Ø: 40, 35mm. Leg Ø: 22mm. 1 levelling leg. SELF LOCK SYSTEM PATENTED

LE LEVELLING LEG STAND

























Black aluminium stand, air cushioned. 2 sections, 1 riser.

Ø: 40, 35mm. Leg Ø: 22mm. 1 levelling leg.



154cm

0

182cm

•

40kg 3kg@16cm

316cm

Chrome plated steel stand. 2 sections, 1 riser. Ø: 40 - 35mm. Leg Ø: 22mm.

260cm

Chrome plated steel stand.

40kg 10kg**26**0cm

2 sections, 1 riser. Ø: 40 - 35mm. Leg Ø: 22mm.

132cm

Ø

160cm

Ø

126cm

126cm

lighting 41



SPEAKER ADAPTER FOR 28MM BUSHING 618

This speaker adapter (35mm diameter) can be mounted on all lightstands equipped with a 28mm bushing.



Female adapter equipped with 35mm stud for stands with top tube diameter between 32mm and 38mm.



Designed to be mounted onto tubes from 32mm to 38mm diameter. It is equipped with a 35mm speaker stud tilting from 0°to 20°.

CABINET FITTINGS

612

Ramsa / Bose universal adaptor for 32/38mm tube.

SAFETY COLLAR 35MM

698

Secondary safety system for all speaker stands. When locked into position, it stops upper stand sections from dropping when you open the stand locking knob.





Sometimes a stand simply can't fit on set during a shoot, so Manfrotto has developed several families of clamps to position lights and accessories practically anywhere. The original SUPERCLAMP - world famous and widely copied - stands out for its versatility and numerous accessories, but the entire range of clamps ensures there's always a solution to your problem, no matter the size of the object or the surface you're clamping to. Designed with many years of experience in the field, our clamps' quick-action locking buttons help the operators and make their life easier.

Page
46 47
48
49



Wide choice of spring clamps and grips covers a huge range of applications.

Constructed of aluminium or sheet steel, the clamps have thousands of uses, from supporting lights to clamping backgrounds to crossbars.

SPRING CLAMP 175

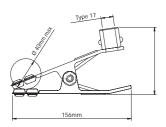








Clamps onto bars up to Ø 40mm.





SPRING CLAMP WITH FLASH SHOE 175F



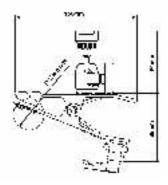








Clamps onto bars up to Ø 40mm. Supplied with a position able miniature ball head with a flash shoe attachment to allow it to clip and position a flash unit wherever it is needed.



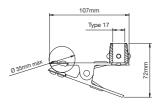
MINI SPRING CLAMP 275







Clamps onto bars up to Ø 35mm. It can be mounted also on 16mm extension arms.

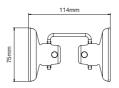




MULTICLIP 375



This versatile double clip can be used to hold gels in front of lights or small reflecting panels.





SKY HOOK 043

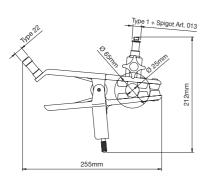






0,65kg Type 22 Type 1+ Spigot art. 013

Gaffer grip with adjustable jaws. Grip from: 25mm to 65mm.





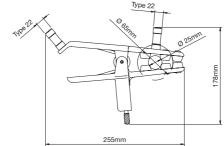
SKY HOOK 043R







Gaffer grip with adjustable jaws. Grip from: 25mm to 65mm.





Manfrotto Pipe Clamps are made in aluminium alloy or rugged gravity cast aluminium for extra strength.

Clamping range encompasses pipes from 2mm to 78mm diameter.

All standard luminaire attachments available, from 16/28mm bushing to 16mm pins and 1/4" - 3/8" - M10 and M12 male thread.

MINI CLAMP 171

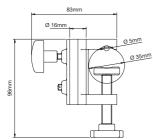




0,16kg

Clamps on bars up to Ø 35mm.



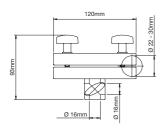


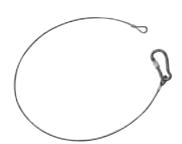
PANEL CLAMP 271





Clamps onto round and square tubes from Ø 22mm to 30mm. Ideal for supporting reflector panels or hanging objects from pipes.





SAFETY CABLE C155

Ø 4mm. Length 100cm. Max Load: 30 kg.

AVENGER

SAFETY CABLE C155-01 Not illustrated

Ø 3,5mm. Length 70cm. Max Load: 20 kg.

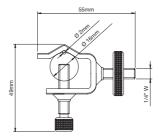
AVENGER

MICRO CLAMP 196AC



Grips items from 2mm to 16mm thick





QUICK RELEASE CLAMP 649

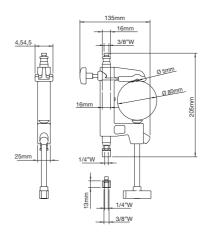






16mm

Different from the other versions that are used mainly on round pipes, this version will also work on square and rectangular tubes. Extremely light, with a good "coupling range", this version also offers an incredible number of attachment sizes. Ideal for photographic applications and dedicated accessories. Pipe size 5-80mm PATENTED



SAFETY CABLE C155-02 Not illustrated

Ø 5mm. Length 70cm. Max Load: 50 kg.

AVENGER

SAFETY CABLE C155-03 Not illustrated

Ø 6mm. Length 100cm. Max Load: 60 kg.

AVENGER

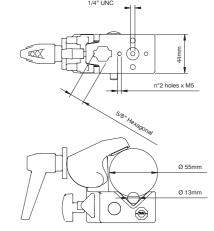
Otte simply the most versatile single piece of light grip gear ever.

You name it and Super Clamp grips it, you imagine where you want it and Super Clamp holds it there.

Friction-lined screw-operated jaws grip everything from 13mm to 55mm.

Hexagonal socket with unique secondary safety lock system holds items in place even if the screw lock comes undone.

Supplied with a wedge to square off the jaws for mounting to flat surfaces. This masterpiece of practicality and solidity is the most widely copied clamp in the world!







SUPER CLAMP 035





15kg

Ideal clamp for photographic application. Ergonomic lever to securely lock clamping position.



STAINLESS SUPER CLAMP 035X Not illustrated

Identical to the 035 with a weather resistant solution, provided with a stainless steel threaded shaft locking screw.









15kg 16mm hexagonal + M5 &/4" threads

The rapid action locking jaw has also been applied to the most well known clamp in the world, the original Super Clamp. These modifications allow us to keep its extreme versatility adding unrivaled speed in locking and unlocking Supplied with wedge to allow the clamp to fit on flat surface.





DOUBLE SUPER CLAMP 038



0,83kg

Set of two Super Clamps fastened together at fixed right angle to provide extra strength support for tubes or bars.

POLE FOR BACKLITE STAND 122B





Length: 53cm.



0,32kg Top Type 18 Bottom type 19

Extendable arm with double male spigot. Min. height 48cm, max. height 80cm.





MAGIC ARM 143N Articulated arm with centre lever to lock all 3 movements.











Features as 143N, but a large locking knob takes the place of the cam-lever. Variable friction and locking of arm obtained by adjusting knob.

MAGIC ARM WITH CAMERA BRACKET 143A Not illustrated

Same as 143N with Camera/Umbrella Bracket 143BKT.

VARIABLE FRICTION ARM WITH CAMERA BRACKET 244 Not illustrated

Same as 244N with Camera/Umbrella Bracket 143BKT only.



Flexible arm, Ø 12mm, 55cm long with hexagon stud to fit Super Clamp 035 with 3/8"female thread and 16mm stud with 1/4"male thread type 18.

FLEX ARM HEAVY DUTY 237HD Type 18 16mm

Same as 237, but Ø 18mm.









16mm + Camera Bracket Art. 143BKT

Twin swivelling 16mm spigots and single lever lock. Supplied with: Camera/Umbrella Bracket 143BKT. Height: 14.5cm.



TILT-TOP HEAD 155BKL









Tilt-top head alone, available separately without Camera/Umbrella Bracket.



NARROW "U" HOOKS 040



0,44kg

Set of two narrow U"cross bar holders. Plugs into Super Clamp 035. Width: 15mm.



MINI "U" HOOKS 176



0,1kc

Set of two Mini "U" Hooks.



"U" HOOKS 039



0,16kg

Set of two cross bar holders Width: 40mm



MINI B/P SINGLE HOOKS 177



0,125kg

Set of two Mini "B/P" Single Hooks.



B/P SINGLE HOOKS 059



0,42kg

Set of two wall fixing background paper holders for one Expan 046. Plugs into Super Clamp 035 socket.



MINI "L" BRACKETS 204



0,13k

Set of two small brackets. Sizes: 12 x 3 x 3cm.



"L" BRACKETS 041



0,29kg

Set of two brackets to use in combination with Super Clamp 035 to support shelves, etc.17cm long x 4cm deep.



MINI EXTENSION ARM 203





0,15kg Type 1 + Spigot Art.013

Same as 042. Length: 12cm.



EXTENSION ARM 042











),21kg 8kg Type 1 + Spi

Plugs into Super Clamp 035 socket. Length: 19,5cm.



SUPER CLAMP WEDGES 035WDG



0,03

To allow the Super Clamp 035 to fit on plane surfaces. Set of four.

ADDITIONAL SOCKET 335AS



0,14kg

Provides an additional 16mm socket to Super Clamp 035.



ADAPTER SPIGOT 013



Universal 16mm spigot with double male thread 1/4" and 3/8".



SHORT 16MM SPIGOT WITH 1/4"+ 3/8" **SCREW 118**



Universal short 16mm spigot with double male thread 1/4" and 3/8"

ADAPTER SPIGOT 1/4"F + 3/8" F **THREADS 119**





Universal short 16mm spigot with double female thread 1/4" and 3/8".

LIGHTING STUD 3/8"



0.07ka

Plugs into Super Clamp 035 for lighting fixtures or connecting 2 Super Clamps 035 allowing them to rotate. 16mm stud with 3/8" male threads.

LIGHTING STUD 1/4"



0.07ka

Same as 036-38 with 1/4" male threads.





Special spigot for De Sisti &aniro lighting fixture.

LIGHT STUD 036I



CAMERA STUD 037



0,04kg

Plugs into Super Clamp 035 socket. To mount cameras, directly or with a camera head. 3/8" and 1/4" threads.

JOINING STUD 061



0,025kg

Connects 2 Super Clamp 035 with 6 step fixed rotation.



JOINING STUD RA 061RA



Connects 2 Super Clamps 035 at right angles or 45°steps.



DOUBLE FEMALE THREAD STUD 066



0,025kg

Plugs into Super Clamp 035 to provide either a 3/8" or 1/4" female thread fixing

ROUNDED 16MM LIGHTING STUD M₁₀ 264



0,072kg

Rounded stud for stirrup's fixture for a rapid connection to a Super Clamp.



HEXAGONAL 16MM LIGHTING STUD M₁₀ 174



0,062kg

Hexagonal Lighting stud for stirrup's fixture for a rapid connection to a Super Clamp.

STUD FOR STIRRUP 066BT



0.048kg

16 mm stud with female thread M10. It has been specifically designed to mount it on a stirrup's fixture and easily connect it to a Super Clamp. Designed to be tightly lock with a wrench.

EXTENSION BAR





Used to fix 2 Super Clamps 035 at a distance of 15cm from each other. Length 16,5cm.



LIGHT STUD MR 036MR



0,04kg

Plugs into Super Clamp 035 for lighting fixtures, Grip Heads or connect 2 Super Clamps 035 with 360°rotating capability.




Used in conjunction with stands or clamps, the range of Manfrotto articulated arms, multi positioning arms and attachments enable accurate positioning of lighting and effects. Among the most remarkable products in this range are the double articulated arms, enabling quick positioning thanks to their quick lock knobs.

They are also renowned for being very light as well as very rigid. The Articulated Magic Arm and the Variable Friction Arm are also outstanding, using a single convenient and fast action locking lever or knob to lock or partially lock the two arms and the two swivel studs.



Wherever you need to position your camera, light or accessory, we have an arm, a bracket or a bar to fit the task.









1,09kg 16mm with 1/4" female attachment

Super Clamp 035, Backlite Base 003.





16mm with 3/8" female attachment + Camera Bracket Art. 143BKT

Features as 143A, but a large locking knob takes the place of the cam-lever. Variable friction and locking of arm obtained by adjusting knob. Comes complete with Camera/Umbrella Bracket 143BKT only.

VARIABLE FRICTION ARM 244N Not illustrated

Friction arm only, no accessories.

MAGIC ARM WITH CAMERA BRACKET 143A





1,07kg 16mm with 1/4" female attachment





3kg 16mm with 3/8" female attachment + Camera Bracket Art. 143BKT

Magic arm with camera bracket only.

MAGIC ARM 143N Not illustrated

Magic arm only, no accessories

CAMERA/UMBRELLA BRACKET 143BKT Not illustrated

Camera bracket only.





FLEX ARM 237











0,3kg

Flexible arm, Ø 13mm, 55cm long with hexagon stud to fit Super Clamp 035 with 3/8"female thread and 16mm stud with 1/4"male thread type 18.



HEAVY DUTY FLEX ARM 237HD





0,75kg Type 18





0,5kg

Same as 237, but Ø 18mm.



CAMERA FLASH ARM 233B







Type 1 + Adapter Art.118

2 section (Ø 19 and 16mm) telescopic lift. Minimum heigth: 30cm Maximum heigth: 45cm.



BASE FOR ARTICULATED ARM 196BASE





Floor desk base for 196, 143, 237, 237HD and 244.

Manfrotto broadens its family of articulated arms, providing end users with a versatile and robust range of products with excellent performance.

The new articulated arms have been designed to be compact and lightweight yet offer high loads capacity and optimum arm length in order to guarantee extreme ease of use, practicality and positioning flexibility with improved safety and reliability.




SINGLE ARTICULATED ARMS: 2 & 3 SECTIONS

A more versatile version with telescopic features that make this product even more compact than before. Two available versions -at two and three sections-in order to ensure broad range of length, from 605 to 850 mm

Code	Sections	Top attachment	Bottom attachment	Max length	Max load at full extensions	Weight
196AB-2	2	16mm spigot 3/8" light attachment	16mm spigot (compatible with Superclamp) with 1/4"thread	605mm	1,5kg	0,4kg
196AB-3	3	16mm spigot 3/8" light attachment	16mm spigot (compatible with Superclamp) with 1/4"thread	850mm	1kg	0,5kg
196B-2	2	camera bracket with 16mm spigot and camera attachment	16mm spigot (compatible with Superclamp) with 1/4"thread	605mm	1,5kg	0,53kg
196B-3	3	camera bracket with 16mm spigot and camera attachment	16mm spigot (compatible with Superclamp) with 1/4"thread	850mm	1kg	0,63kg



Sliding extensions allow for flexible positioning -Easy to use, even in reduced spaces.



ulst turn knob to click-stop and arm position is immediately locked.



Double-anchored spigot with hexagonal (for Super Camp attachment) & universal (for maximum compatibility) sections. Gives extra strength and anti-rotation rigidity.



DOUBLE ARTICULATED ARMS: 2 & 3 SECTIONS

Excellent performance: robustness, lightness and versatility... these are the features of the new double articulated arm range. The 396 family has been developed to provide greater robustness than the 196 range and to support heavier loads (upto 5kg), though keeping versatility thanks to its extendable sliding arm system (extends upto 860mm), further enhanced by its quick lock system.

The new bottom attachment adds to the strength and versatility of the 396, with a spigot that combines both a hexagonal part (for anti-rotation fixing to the Superclamp system) and a universal adapter section (for fitting to a wide range of stands, clamps and accessories).

Code	Sections	Top attachment	Bottom attachment	Max length	Max load at full extensions	Weight
396AB-2	2	16mm spigot 3/8" light attachment	Double-anchored 16mm hexagonal/universal spigot	625mm	5kg	0,5kg
396AB-3	3	16mm spigot 3/8" light attachment	Double-anchored 16mm hexagonal/universal spigot	860mm	4,5kg	0,79kg
396B-2	2	camera bracket with 16mm spigot and camera attachment	Double-anchored 16mm hexagonal/universal spigot	625mm	5kg	0,64kg
396B-3	2	camera bracket with 16mm spigot and camera attachment	Double-anchored 16mm hexagonal/universal spigot	860mm	4,5kg	0,9kg





EXTENSION ARM 042









Type 1 + Spigot Art. 013

Fits into Super Clamp 035 socket. Length: 19,5cm.



"L" BRACKETS 041



Set of two brackets to use in combination with Super Clamp 035 to support shelves, etc. 17cm long x 4cm deep.



EXTENSION BAR 133 (B)



Used to fix 2 Super Clamps 035 at a distance of 15cm from each other. Length: 16,5cm.



MICROPHONE SUPPORT 154 B







16mm + Spigot Art. 013

65cm long T Bar with 3 x 16mm sockets plus 3 x 16mm Spigot Art. 013. Designed to fit on stand or bracket with 16mm pin.



MINI EXTENSION ARM 203





Fits into Mini Clamp 171 socket. Length: 12cm.



MINI "L" BRACKETS 204



0,13kg

Set of two small brackets for Mini Clamp 171. Sizes: 12 x 3 x 3cm.



LIGHTING GANTRY BAR 135 ³



For mounting lighting fixtures. Length: 2m. To be fixed between 2 Autopoles by means of Narrow "U" Hooks 040. Measurements: 200 x 3,5 x 1,5cm.



FIVE SOCKET BRACKET 169







50kg*

100cm long T Bar with 5 x 28mm sockets for attaching up to 5 lighting fixtures.

Designed to fit on stand or bracket with 28mm socket. *When load on one side only, max load capacity: 15kg.



4 x Lantern T Bar 1220mm long.

T BAR 615 Not illustrated

2 x Lantern T Bar 610mm long.

T BAR 613PAR "T" Bar specifically design to carry six PAR 57 or 64 luminaires. Supplied with a built in TV male spigot. Max load capacity: 6kg on each attachments, only at the ends 12kg on each side.



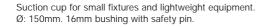
PUMP CUP WITH 16MM SWIVEL SOCKET 241







2kg 16mm





PUMP CUP WITH 16MM SOCKET 241S







A suction cup with a fixed 16mm socket incorporating a safety pin for added security.





Lighting booms provide the ideal unobtrusive way to position lighting and reflector equipment directly above the subject. The incredible number and variety of flash and continuous lights used, as well as their positioning requirements, have quickly made this range one of our most comprehensive lines.

We also have a wide selection of accessories available for customizing booms and make them easier to use.



Boom arms allow you to position your lights in the most difficult positions.

Strong steel or tubular aluminium construction; counterweighted for smoothness of operation and stability.

Our considerable range allows you to choose the length, load capacity and support type that suits you, whether you're working from the ground on lighting stands, or directly from the wall or ceiling.



Largest boom in the range, remote control of pan, tilt and rotation of laminar plus geared telescopic extension. Combination of black zinc steel and black anodised aluminium tubes. 2 sections (Ø: 45, 55mm). Folded length: 220cm. Supplied with carrying bags.

Min. extension from stand attachment: 50cm. Max. extension from stand attachment: 320cm. Suggested stand: Wind-Up series.

* 6kg at maximum extension









Type 25 + Spigot Art. 013

Ø 35mm. 3 section boom arm complete with Pivoting Clamp 123, Counter Weight 022, cable clips and locking key. Load: 6kg at 230cm with 20kg of counter weight. Weight: 2.2kg, boom only. Dismantled length: 100cm. Assembled: 280cm.

* 6kg at maximum extension.



BLACK SUPER BOOM (STAND NOT INCLUDED) 025BSL







5kg*

Type 17 + Rapidapter Art. 014-38

Ø 35mm. 1 section boom complete with Pivoting Clamp 123, Counter Weight 022, cable clips. Load: 5kg at 200cm with 20kg of counter weight. Weight: 4.1kg, boom only. Remote control of lighting movement. 270cm long. * 5kg at maximum extension.









16,4kg Type 25 + Spigot Art. 013

Ø 35mm 3 section boom arm complete with Pivoting Clamp 123, Counter Weight 022, Cine Stand with casters, cable clips and locking key.
Load: 6kg at 230cm with counter weight. Weight: 2.2kg, boom only. 16.4kg including stand.
Dismantled length: 100cm. Assembled: 280cm.





BLACK SUPER BOOM (STAND INCLUDED) 025BS Not illustrated





21kg Type 17 + Rapidapter Art. 014-38

Ø 35mm 1 section boom arm complete with Pivoting Clamp 123, Counter Weight 022, Cable Clips and Cine Stand 008 with casters.

Load: 5kg at 200cm with 20kg of counter weight. Weight: 4.1kg, boom only. Remote control of lighting movement. 270cm long.





LIGHT BOOM (STAND NOT INCLUDED) 024B





5,7kg Type 25 + Spigot Art. 013

Boom attaches to the shaft of most lightstands with diameters of 19, 20, 25, 28mm.

Ø: 25mm 3 sections boom arm complete with Pivoting Clamp 124, Counter Weight 023, cable clips and locking key.

Weight: 1.4kg (boom only). Load: 3kg at 170cm with counter weight. Dismantled length: 71cm. Assembled length: 200cm



AUTOBOOM (STAND NOT INCLUDED) 254B





5,3kg Type 25 + Spigot Art. 013 + type 37

Boom arm for heavy stand or wall bracket mounting featuring self balancing spring system.

Maximum load: 4kg at Maximum extension, 8kg at Minimum extension. Supplied with wall bracket.

Minimum extension: 110cm. Maximum extension: 200cm.





SUPER BOOM WITH COLUMN STAND 025TM





18,5kg Type 17 + Rapidapter Art. 014-38

Ø 35mm. 1 section boom arm complete with Pivoting Clamp 123, Counter Weight 022, Cable Clips and Column Stand with casters. Load: 5kg at 200cm with 20kg of counter weight. Weight: 4.1kg, boom only. 140cm long.





WALL BOOM (STAND NOT INCLUDED) 098B





2,3kg Type 25 + Spigot Art. 013

Wall mounted boom arm. 2 section (Ø 35, 29mm). Rotation: 160°vertically and 180°horizontally. Load, at full extension: 4.5kg. Minimum extension: 120cm. Maximum extension: 210cm.









2kg Type 25 + Spigot Art. 013

Load: 5kg. Minimum extension: 78cm. Maximum extension: 122cm.



MINI BOOM 173B





o,32kg Type 18 and Type 19

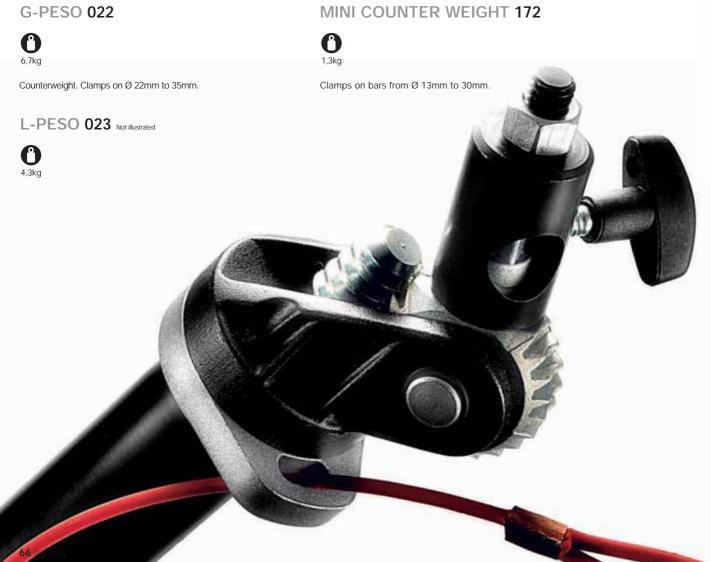
Boom shaft Ø: 20mm. Length: 109cm.

LONG MINI BOOM 173HOB Not illustrated

Long version of 173B. Length: 150cm.



G-PESO 022





PIVOTING BOOM CLAMP 123



Pivoting clamp for Ø 35mm boom shaft

Ø 28mm male and Ø 16mm attachment.

BABY DROP DOWN PIN E700











For a more accurate light positioning: it helps keeping the light in horizontal position independently on the angle of the boom. Specifically designed to be used on boom arm with light attachment with 16 mm pin.



PIVOTING BOOM CLAMP 124



Pivoting clamp for \emptyset : 19, 20, 25 and 28mm boom shafts (or any tubes of these diameters).

JUNIOR DROP **DOWN PIN E710**











light attachment with 28 mm bushing.



The ultimate adjustable lighting pole system can be used to create a background support, structure a lighting grid, or for hundreds of other studio applications. Its unique single action cantilever locking system exerts the correct amount of pressure to assure a secure fit, wedging the protective rubber ends in place wall to wall or ceiling to floor.

The cantilever system incorporates a safety lock to prevent accidental de-tensioning or movement.

Contents	Page	
Autopole	70	
Autopole 2	71	
Autopole accessories Mini Autopole	72 73	
		ghting 69

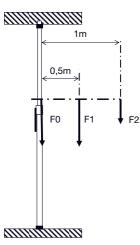
Unique cantilever single action locking system exerts pressure to securely wedge the rubber suction cup ends in place.

Cantilever system incorporates safety lock.

Floor to ceiling, or wall to wall fixing for strong vertical or horizontal support of lighting.

Loading limits

The following figures are valid for use with rigid floors and ceilings, and with the protection-cups mounted on the suction-cups.

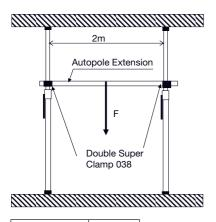


	Load [kg]		
Model	F0	F1	F2
032	30	30	15
076	30	30	15
077	30	30	15
332-1,7	15	15	7
332-2,7	15	15	7
332-3,7	15	15	7
432-1,7	24	24	12
432-2,7	24	24	12
432-3,7	24	24	12

F0: maximum axial load

F1: maximum load with 0,5m arm

F2: maximum load with 1m arm



F
20
20
20
20
20
20
20
20
20

AUTOPOLE 032 3



Extends from 210cm to 370cm. Pole Ø: 45mm and 40mm.

AUTOPOLE 076 3



1,83k

Extends from 150cm to 270cm. Pole Ø: 45mm and 40mm.

AUTOPOLE 077 3



1.5kg

Extends from 100cm to 170cm. Pole Ø: 45mm and 40mm.



AUTOPOLE 2 432-3.7 3



2,6kg

Two position variable thrust. Extends from 210cm to 370cm. Pole Ø: 45mm and 40mm. PATENTED

AUTOPOLE 2 432-2.7 3



2,23kg

Two position variable thrust. Extends from 150cm to 270cm. Pole Ø: 45mm and 40mm. PATENTED

AUTOPOLE 2 432-1.7 3



Two position variable thrust. Extends from 100cm to 170cm. Pole Ø: 45mm and 40mm. PATENTED



for thrust tension.



MINI AUTOPOLE 332-3.7 ³



1,38kg

Extends from 210cm to 370cm. Pole Ø: 35mm and 32mm.

MINI AUTOPOLE

332-2.7 **B**



1,13kg

Extends from 150cm to 270cm. Pole Ø: 35mm and 32mm.

MINI AUTOPOLE 332-1.7 ³



0,85kg

Extends from 100cm to 170cm. Pole Ø: 35mm and 32mm.







AUTOPOLE SPIRIT LEVEL 032SPL

Spirit level for use on Autopole®, or on tubes of 25mm to 60mm diameter.



AUTOPOLE PROTECTION CAPS 032PC

Set of four protection caps for rubber feet with inner hole. Ø: 16.5mm. Suitable for use with all Autopoles except Midi Autopole® 332 and Mini Pole 170.

EXTENSION TUBE 033 B



0.69kc

Autopole® Extension tube. Ø: 40mm. Length: 2m. Suitable for Autopole2® and Autopole®.

EXTENSION TUBE 034 3



0,53kg

Autopole® Extension tube. Ø: 40mm. Length: 1,5m. Suitable for Autopole2® and Autopole®.

MINI POLE 170 B



0.87

Spring loaded mini pole. Extends from 175cm to 330cm. Post Ø: 25mm and 28mm.





Our extremely modular background support system is reliable, simple to use and flexible enough to match most of your support needs for paper, drapable, hand-painted or canvas backgrounds, in the studio or on location. For core mounted backgrounds the system used is based on the EXPAN chain operated drive developed by Manfrotto.

The EXPAN can be mounted on dedicated hooks which vary in shape and design depending on the number of backgrounds to be used.

If, as usually happens with canvas backgrounds, there is no central core around which to wrap the background material, Manfrotto provides a three section telescopic pole that can be attached on top of a set of two stands, making it ideal for location assignments.

Contents		Page
Motorised Expand Background Support System Background Support System		76 78





Manfrotto motorised background support system composed by:

Background roll supporting spigots Single version only (1 pair for each background to be supported):

Code: 850

Control box with Infra Red remote controller 2 versions are available depending on voltage of local mains electric supply:

Code: 851 (for 110V supply) Code: 852 (for 220V supply)

Hooks (pair)

3 versions to support 4/6/10 backgrounds:

Code: 854-4 Code: 854-6 Code: 854-10

Mains electric power cable 3 different power leads are available to fit the most common electric sockets:

Code: 850US Code: 850EU Code: 850UNIV

CONTROL BOX - 220V 852

Main control box power supply voltage - 230V 50Hz (European version) with Infra Red remote controller.

Manfrotto's motorised EXPAN system is based on the well known manual EXPAN device, a fast and efficient paper background drive set designed by Manfrotto to easily and rapidly roll and unroll all types of backgrounds (using a similar technique to that used on window blinds). The 852 and 851 EXPAN background units build on the practicality of the original concept and add motorised, remote controlled practicality and ease of use to perfectly control the deployment of up to 10 backgrounds.

Controls up to 10 motors (therefore 10 backgrounds).

Operating functions controlled by included IR remote controller.

Advanced IR communication functions.

- Remote controller and control box are both programmable for operation on one of seven different channels - therefore if two control box systems are used in the same room, they can be set to different channels to avoid interference. In this case, it is not possible to control both main control boxes with one remote IR controller.
- Communication protocol IRUP Infra Red over UPSEC Protocol.
- Advanced IR receiver is very sensitive to remote controller signal but extremely disruption-proof.
- Advanced background motor control functions.
- Each channel has independent, programmable background stop levels for max and min extension positions. Positions are remembered even after power off.
- Manual mode background positioning.
- "Overload sensor" automatically stops motor to protect equipment in case of overloading.
- "All backgrounds up" function automatically rolls all backgrounds with a single touch of a button.
- "Background Start-up" function for easy background positioning in manual mode.
- "Fast stop" function stops the background immediately, also reduces motor inertia after power off.
- Advanced background rolling modes, which speed-up system operation i.e. rolling up unused backgrounds.

Integrated easy-read display (digit height 45mm) shows selected background number.

Standby mode for minimised power consumption.

Internal software upgrades possible via ordinary PC (cable and software upgrades supplied separately).

Communication follows UPSEC protocols to permit future extensions of the product (e.g. control by PC, radio, etc.).

Sound signals for easy operation.

Customisable - user can change parameters of the control box such as background working modes, sound on/off, etc.

Owing to differences in international standards, main power supply cable is not included.

Each control box has two "test" functions, which roll selected backgrounds up and down.



CONTROL BOX - 110V 851 Not illustrated

Main control box power supply voltage - 110V 50/60Hz (Asia/US version) with Infra Red remote controller.



BACKGROUND ROLL SUPPORTING SPIGOT 850

Supplied in sets (one set = 1 passive roller and 1 active motor drive). Heavy duty motor to allow operation of heavy backgrounds (up to 12kg) Smooth operation thanks to cardan - type clutch Equipped with hall-effect electronic position sensors, enable positioning precision down to 1/3 of a turn. Very easy to install - just plug in jacks. Cable to Main control Unit 1.5 meter length.



HOLDER FOR 4 BACKGROUNDS 854-4

Set of two universal holders for 4 backgrounds.
Can be hung from wall or ceiling.
Holders max load (depending on wall/ceiling) 100kg.
Supplied screws may not be suitable for all wall/ceiling types.



MAIN POWER CABLE - USA 850US

Main power cable for Control Box USA plug. Type NEMA5-15P - 2.5mt long.



HOLDER FOR 6 BACKGROUNDS 854-6

Set of two universal holder for 6 backgrounds.
Can be hung from wall or ceiling.
Holders max load 140kg when holders are attached to the ceiling, 70kg if attached to the wall.
Supplied screws may not be suitable for all wall/ceiling types.



MAIN POWER CABLE - EUROPEAN 850EU

Main power cable for Control Box European plug. Type CEE7-Y11 - 2.5mt long.



HOLDER FOR 10 BACKGROUNDS 854-10

Set of two universal holder for 10 backgrounds.
Can be hung from wall or ceiling.
Holders max load 180kg (depending on wall/ceiling).
Supplied screws may not be suitable for all wall/ceiling types.



MAIN POWER CABLE 850UNIV

Main power cable for Control WITHOUT PLUG. - 2.5mt long.

MOTORISED EXPAN 220V WITH HOLDER FOR 4 BACKGROUNDS 852K-4 Not illustrated

Composed by 852 + 854-4 + 850EU and four 850.

MOTORISED EXPAN 110V WITH HOLDER FOR 4 BACKGROUNDS 851K-4 Not illustrated

Composed by 851 + 854-4 + 850EU and four 850.

78 lighting

The Manfrotto background support system is based on the Expan, a fast and efficient background drive set. Insert the EXPAN into the background roll, block and use the chain to roll the paper up and down as you wish.

A system of hooks is available in pairs and can support 1, 3 or 6 backgrounds when used in conjunction with the Expan.

B/P Hooks can be attached to Autopole by using the Super Clamp code 035 or screwed directly onto a wall or ceiling.





B/P TRIPLE HOOKS 045



2,05kg

Set of two background paper holders for three Expan 046. Can be fixed to a wall with supplied studs and screws, or to Super Clamp 035 by means of supplied screw set.



B/P HOOKS 045-6



4,4kg

Set of two brackets for six Expan 046 sets. To be fixed to a wall with supplied screws.



B/P CLAMPS 044



2,85kg

Same as 045 but ready for use on Autopoles® including two Super Clamp 035.



B/P SINGLE HOOKS 059WM



0,54k

Wall fixing background paper holder set for one Expan 046. Complete with screw set.



B/P SINGLE HOOKS 059



0,42kg

Set of two wall fixing background paper holders for one Expan 046. Plugs into Super Clamp 035 socket.



MINI SINGLE HOOKS 177



0,125k

Set of two hooks for Expan 046 background paper holder to fit on Mini Clamp 171.



EXPAN CHAIN - 1M LONG, GREY 091G



0.06k

1m extra chain for Expan 046 to extend the standard one. Available also in the following colours: Red - code 091R; Black - code 091B.

EXPAN CHAIN - 3M LONG, GREY 091FLG Not illustrated

3m extra chain for Expan 046. Available also in the following colours: Red - code 091FLR; Black - code 091FLB.



EXPAN RED METALLIC CHAIN 091MCR



0,6kg

Can replace plastic chain on Expan 046. Total length: 3.5m.

Available also in the following colours: Grey - code 091MCG;

Black - code 091MCB.



CHAIN WEIGHT 094



0,3kg

Provides weight to keep Expan chain tight.



B/P COUNTERWEIGHT 062-2



0,85kg

Counterweight for background paper in 2 sections. Length: 275cm.



ALU-CORE 047-2



1,28kg

Aluminium core in 2 sections \varnothing : 50mm for uncored back round paper. Has adhesive tape for sticking on paper. Length: 275cm.

ALU-CORE 047-3 Not illustrated

Same as 047-2 but longer. Lenght: 366cm.



SET STANDS KIT 314B





Designed to support rolls or sheets of background paper or any other background material.

The kit comprises of:

- 1 x 3 Section Telescopic Pole Art. 272,
- 2 x Baby Stand Art. 052,
- 2 x Mini Spring Clamp Art.275 and Transport Kit Bag.

 * distributed on background roll

TELESCOPIC POLE 272B Not illustrated

3 section telescopic background pole on it's own. Minimum extension: 112cm. Maximum extension: 298cm. Weight: 0.25kg.

Attachments: type 25.



Contents	Page
Rails	84
Rails attachments	85
Carriages	88
Fixed supports	90
Cable Carriages	91
Accessories and Adapters	92
Pantographs	94
Telescopic Posts and Extensions	95
Power Supply and Remote Controls	95
Kits	96

The Sky Track System is a comprehensive range of lighting suspension for all situations from small studios to the largest ones. Manfrotto line includes the versatile ceiling mounted, rails, manual and motorised pantographs and a wide range of brackets and support.



3M RAIL ANODIZED (BLACK) FF6003B

These rails are made in section of black anodized aluminium in standard lengths as listed.

For fixed rails, longer sizes are obtainable by fitting two or more rails together. Sliding rails cannot be joined. To connect two fixed rails use code FF3208. You must always support the junction of two rails with a ceiling attachment placed on the junction itself.

Moving rails longer than 3m must be supported with more than two fixed rails. The maximum distance (B) between any of these fixed rails is 2m (see drawing).

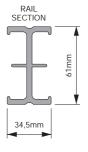
ANCHORAGE POINT

The spacing of the rail support brackets depends on the load anticipated on the rail itself, but should generally be in accordance with the table below, "A" indicates the distance between two anchorage points.

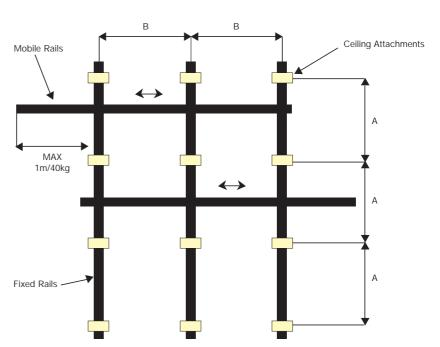
However we advise that fixing brackets should not be spaced more than 2m apart.



4M RAIL ANODIZED (BLACK) FF6004B Not illustrated 5M RAIL ANODIZED (BLACK) FF6005B Not illustrated




RAIL WORKING MAX LOAD CHART		
A (mm)	WEIGHT (kg)	
1000	200	
1500	100	
2000	50	





BRACKET FOR CEILING ATTACHMENT FF3210

Bracket for ceiling attachment of the rail. It is advisable to pre-assemble these brackets onto the rails at ground level to ensure correct alignment before screwing to a ceiling.





ANGLE BRACKET ("L"-SHAPED) FOR FIXING TO BEAMS FF3212

Bracket for wall attachment of the rail.





ADJUSTABLE BRACKET FOR IRREGULAR CEILINGS FF3215

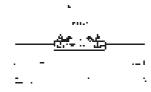
Allows height differences in ceilings of maximum 2cm; combining two brackets you can compensate for differences of maximum 4cm.





DOUBLE BRACKET FOR RAIL CROSSINGS FF3211

This is used to permanently attach two rails at a right angle or parallel.





CEILING BRACKET WITH 30CM EXTENSION FF3216

CEILING BRACKET WITH 50CM EXTENSION FF3218 Not illustrated

CEILING BRACKET WITH 100CM EXTENSION FF3220 Not illustrated

Used alone or in combinated these brakets allow the attachment of the rails at the desidered height.

EXTENSION BRACKET FOR VARIOUS HEIGHTS FF3215A

Its length is adjustable from 10cm to 15,5cm. Using the clamp screw, you can obtain all intermediate sizes. Provided with a security lock, in case the regulating screw loosens, blocks the bracket at maximum extension. It's used to compensate for height differences in ceilings of 5,5cm or more, with combinations of other brackets. It's also used for obtaining intermediate sizes in combination with the extendable ceiling brackets.



KIT OF 4 END STOPS WITH 4 CABLE CARRIAGES FF3207

These fit to the holes on the ends of a rail to prevent carriages leaving the rail and to prevent moving rails leaving their carriages. IMPORTANT: must be fitted to upper and lower holes on moving rails but only to lower holes on fixed rails







BRACKET FOR TUBE ATTACHMENT FF3214

This can be fastened to tubes with diameters from 35mm to 50mm inclusive. It's used to directly support the rail that can be fixed in place either longitudinally or transversely.

This bracket can be used as a brace for fixed supports, as well.





BRACKET FOR CEILING ATTACHMENT FF3214A

Can be attached directly by screws or rods with a maximum diameter of 1/2". Before mounting the bracket it is advisable to standardize the length of both the rods and screws. Fix the bracket between a nut allowing the screw on the inside of the bracket to protrude about 1,5cm. When fixture is completed, it is then possible to regulate a perfect rail levelness by adjusting the nuts which fasten the brackets.





RAIL MOUNTING KIT WITH M12 STUD FF3214B

Comprised of a bracket to be attached to the ceiling with 4 screws, a 1m long M12 rod completely threaded, 4 M12 nuts, and a bracket for the rail fixture. The rod can be cut to the desidered size and then attached to the bracket by way of the nuts supplied. The rod must protrude approx 1cm on the inside of the bracket.

When fixture is completed, it is then possible to regulate a perfect rail levelness by adjusting the nuts which fasten the brackets.



ALIGNING CONNECTORS FOR FIXED RAILS FF3208

A pair of clamp plates with screws to join two fixed rails together by clamping across the junction on the upper guide, using holes provided in the rail.

IMPORTANT: the junction must always be supported by a rail-mounting bracket placed astride



DISMOUNTABLE SLIDING CARRIAGE WITH 4 WHEELS AND 16MM SPIGOT FF3228

This carriage can be inserted directly at any point on the rail by unscrewing the wheel plate. This is used when it becomes necessary to add a supplementary carriage to an already assembled RAIL SYSTEM installation. It is free-sliding and is suitable for normal loads.



4-WHEELED SLIDING CARRIAGE WITH 16MM SPIGOT FF3230

It is free-sliding carriage.
It is suitable for normal weight loads up to 60kg.



MOTORISED CARRIAGE WITH 16MM SPIGOT FF3340

It is powered with a 24 Vdc motor and must be fed and operated by an electronic power supply, code FF3288M/FF3286M.



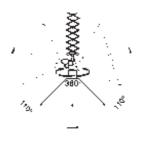
4-WHEELED SLIDING CARRIAGE WITH BRAKE AND 16MM SPIGOT FF3229

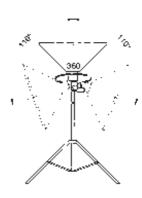
This is provided with a brake which keeps it locked in the position where it is placed. It is suitable for normal loads up to 60kg. To release brake pull down on wire with operating pole.



MOTORISED HEAD FF3450

Motorised head with 2 motors for the rotation made up of a small bank, flash or television camera. It has a 16mm spigot on both sides. It can be positioned between a pantograph and utilisation (illuminator, small bank, flash, video camera, etc.) or it can also be mounted onto a stand. It allows a combined rotation of 360° on axis X and 110° on axis Y. It is powered by two 24 Vdc motors that must be fed and operated by an electronic power supply FF3288M/FF3286M1; motor powers the rotation on axis X and the other on the axis Y.







DOUBLE SLIDING CARRIAGE FF3232

Both the upper carriage and the lower one are free-sliding.



DOUBLE SLIDING CARRIAGE WITH DOUBLE BRAKE FF3235

This is equipped with brakes on both upper and lower carriages. The upper brake blocks the carriage on the fixed rail, while the lower carriage's brake blocks the sliding of the moving rail.



DOUBLE SLIDING CARRIAGE WITH ONE BRAKE FF3236

This is provided with a brake on only one carriage. Normally, the carriage with brake is mounted on the fixed rail so that it is locked into place enabling the mobile rail to slide. If the carriage with brake is mounted onto the mobile rail, you obtain the opposite effect, that is, the sliding of the mobile rail gets blocked, while the carriage can freely slide on the fixed rail.



MOTORISED DOUBLE CARRIAGE FF3350

The upper carriage is powered by a 24 Vdc motor which must be fed and operated by an electronic power supply code FF3288M/FF3286M. The lower carriage is equipped with a brake which blocks the mobile rail from sliding.



DOUBLE SLIDING CARRIAGE WITH AN EXTRA HEIGHT FF3325

It is used together with the motorized carriage code FF3350. The upper carriage, is as high as the motorized carriage. Both the upper carriages and the lower one are free-sliding.



FIXED BRACKET ON RAIL WITH 16MM SPIGOT FF3856

The 16mm spigot allow the mounting of lights or accessories with 16mm female attachment.



FIXED BRACKET ON RAIL WITH FEMALE ATTACHMENT 16MM FF3221

The 16mm socket allows the mounting of lights or accessories with 16mm male attachments.



SET OF 2 SUPPORTS WITH TRIPLE BACKGROUND HOOKS FF3224

These can be fixed directly onto the rails in order to have the backgrounds in a fixed position, or they can be fixed to simple carriages with the help of the fixed brackets code FF3221, in order to have a background in a movable position.







KIT OF 5 CABLE CARRIAGES WITH BEARING FF3226C

These are from the end of the rail and run on ball-bearings. They are suitable for heavy cables.



KIT OF 5 CABLE CARRIAGES FF3226

These are inserted from the end of the rail. They do not need wheels as they they slide along the rail and are suitable for normal cables.



CABLE HOLDER CARRIAGES FOR LARGE SECTION CABLES FF3226V

Runs on ball bearings. Holds cables up to 16mm diameter.



KIT OF 5 DISMOUNTABLE CABLE CARRIAGES FF3226S

By slightly opening them, they can be inserted at any point on the rail. They are suitable for light weight cables.



OPERATING POLE 428-2.5

4 sections, 3 risers. Ø: 28, 24, 20, 16mm. Minimum extension: 100cm. Maximum extension: 250cm. Closed length: 80cm.

OPERATING POLE 428-4.0 Not illustrated

4 sections, 3 risers. Ø: 28, 24, 20, 16mm. Minimum extension: 140cm. Maximum extension: 400cm. Closed length: 120cm.

OPERATING POLE 428-7.5 Not illustrated

3 sections, 2 risers. Ø: 28, 24, 20mm. Minimum extension: 260cm. Maximum extension: 750cm. Closed length: 210cm.



SPIGOT ADAPTER 16MM FEMALE 28MM FEMALE FF3257

It has a 16mm female attachment on one side and a 28mm female attachment on the other. It is used to fit accessories with 28 spigot to the RAIL SYSTEM.



SPIGOT ADAPTER 16MM/28MM FF3260

This adapter has a 16mm spigot on one side and a 28mm female attachment on the other. It is used to connect accessories with 28mm spigot to the RAIL SYSTEM. It comes complete with safety pins.



SPIGOT ADAPTER 013

Both sides have 16mm spigot. Used to connect two units with 16mm female attachment or to obtain 16mm spigot from a 16mm female attachment.



16MM FEMALE ADAPTER 158

Both sides have a 16mm attachment. Used to connect two units with 16mm spigot, or to obtain a 16mm female attachment from 16mm spigot.



BALANCE ADJUSTMENT BRACKET FF3261

It has 16mm female attachment, to be fitted between pantograph and unbalaced lighting fixtures or other appliances. Easy adjustment, by means of a single lever, allows the pantographs to work properly.



POLE OPERATED TELESCOPIC BAR 362

Designed to support heavy light fittings, and provide pole operated pan plus tilt. Closed length: 35,5cm.

Maximum height: 49cm.

Male attachment Ø 28mm and 16mm.



OVERHEAD OUTLET-BOX WITH 3 UNIVERSAL SOCKETS FF3272

It has a 16mm female attachment with shear pin and locking screw. Comes complete with 5m of three-pole cable (3 x 1,5 Sq.mm) without plug. Max load 2000 Watts.



BRACKET FOR MULTIPLE MOUNTING FF3262

Has seven 16mm spigot and can be mounted, either in a horizontal or a vertical position, to pantograph or extensions. Can carry up to six appliances.



POWER SUPPLY CABLE FF3278

15m of three-core cable (3 x 1.5 Sqmm) with special sockets for lighting fixture.



UNIVERSAL SUPPORT FOR FLASH GENERATORS AND BALLAST FF3265

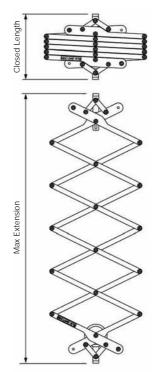
Maximum width is 52cm and max height 22cm. A 16mm spigot mounted on the bracket allows fitting to RAIL SYSTEM.



PANTOGRAPH TOP 4C FF3514N86

The pantograph is made of aluminium (P-Al MgSi UNI 3569) and manufactured according to DIN 15560-46. The attachments at both ends of the pantograph are 16mm, male on the bottom and female on the top. The load is supported by a steel cable of 2mm. diameter (safety factor 12). Loads up to 12Kg can be suspended using only the patented friction device, while loads up to a maximum of 18kg require the use of the optional springs. The pantograph can be regulated to keep suspended loads from 1 to 18kg perfectly balanced. By turning the coulored notched ring you can adjust the pantograph's friction; this will ensure that the load remains stable when set in position, but that it will move smoothly up and down when necessary. In any case, it is always advisable to use the springs to aid raising your pantograph. When choosing the additional spring(s) for your pantograph, you will first need to know exactly which model of pantograph you have, in order that you can select the spring of the correct length. If you have one of the new compact pantographs (with grey-painted "scissors"), look at the colour of notched ring the 2m version has a red notched ring, while the 3.8m version has a blue notched ring. After having identified the length of the pantograph, choose the appropriate spring(s) by refering to the table below.

Model	FF3514N86	FF3512N86
Lifting Rope	2mm wire rope	2mm wire rope
Safety Factor rope	12	12
Self Weight	7.3kg	4.7kg
Max working Load	18Kg	18Kg
Closed Length	38cm	27cm
Max Extension	380cm	200cm
Width	15cm	15cm





PANTOGRAPH TOP 2C FF3512N86

Same as FF3514N86 but shorter.



SPRING TYPE 4 RED FF3531 Additional Spring for pantograph top 2C.





SPRING TYPE 4 BLUE FF3533 Additional Spring for pantograph top 4C.

SPRING TYPE
12 BLUE FF3534 Not illustrated

Additional Spring for pantograph top 4C.

SPRING TYPE	COUNTER BALANCED WEIGHT	
Without Spring	From 0kg to 4kg	
Type 4	From 3kg to 8kg	
Type 4 + Type 4	From 8kg to 14kg	
Type12	From 9kg to 16kg	
Type 4 + Type 12	From 13kg to 18kg	





TELESCOPIC POST EXTENDABLE FROM 85CM TO 203CM FF3248

A telescopic system for the balanced suspension of loads. Adjustable in height with automatic positioning at the desired position. A female attachment with safety plug and locking lever is fitted at each end. The safety plug has a latch with push-button releaselatch with push-button release. To adjust the balance of the load, rotate the handle clockwise or counterclockwise.It sustains loads from 1.5kg up to 12kg max.

SMALL TELESCOPIC POST EXTENDABLE FROM 60CM TO 128CM FF3249 Not illustrated

Same as FF3248, extendable from 60cm to 128cm.



SAFETY STEEL CABLE FF3276

Complete with spring catch and hook-up slot. Recommended for TELESCOPIC POST and TOP PANTOGRAPH in order to avoid accidental falling of equipment. Ø 2mm - Length 350mm.

POWER SUPPLY KIT 8 CHANNEL FF3288MKIT

The kit is composed of:

- 1 Power unit to convert 220Vac to 24Vdc FF3288M.
- 1 Remote control with 8 up/down push buttons FF3289M.

POWER SUPPLY KIT 4 CHANNEL FF3286MKIT Not illustrated

The kit is composed of:

- 1 Power unit to convert 220Vac to 24Vdc FF3286M.
- 1 Remote control with 4 up/down push buttons FF3287M.



EXTENSION TUBE 50CM LONG FF3240

These are fixed extenders which have a female 16mm attachment at each end. You fix them directly on the spigot of single carriages or to the fixed support FF3222.

EXTENSION TUBE 100CM LONG

FF3242 Not illustrated

Same as FF3240, 100cm long.





TOP TWIST FF3290

Large lighting banks can be hung from the ceiling and manoeuvred using the Top Twist, thanks to its combination of tracks/rails, carriages and remotely-controlled motor groups.

- · Two parellel rails, mounted on double carriages that run on the ceiling rails, carry the bank suspension group and allow it to be manually moved backwards and forwards.
- · The central plate allows 360° motorised rotation (around the axis) and permits manual movement side to side on the rails.
- The bank supported on the rail/central support can be raised & lowered at three points, each of which is controlled by an independent motor.
- Manual movements are made easier by the supplied cables (with handles).
- · Motorised movements are bi-directional and run by an electronic control box with remote control unit.

- The kit is composed of:

 3 Rails 3m long FF6003B.
- 1 Rotation kit composed of complete 360° rotation plate, rail spacers and string complete with handgrips FF3285.
- 8 Endstops FF3207.
- 1 Motor group complete with sliding carriage FF3282.
 1 Double motor group complete with sliding carriage FF3283.
- 1 4-channels electronic power supply FF3286M.

Attention: Please note that the following parts are not included in the kit here pictured, and they should be ordered separetely:

- · Rail fixing brackets.
- 4 end stops.
- · 4 double carriages
- · Cable carriages
- · Remote control.

For soft box with max size: 2,5 x 1,3-1,5mt Max load: 22kg



TOP TWIST/S FF3400

Large lighting banks can be hung from the ceiling and manoeuvred using the Top Twist, thanks to its combination of tracks/rails, carriages and remotely-controlled motor groups.

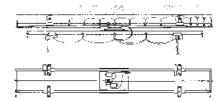
- · Two parellel rails, mounted on double carriages that run on the ceiling rails, carry the bank suspension group and allow it to be moved backwards and forwards.
- The central plate allows 360° motorised rotation (around the axis) and permits manual movement side to side on the rails.
- The bank supported on the rail/central support can be raised & lowered at three points, each of which is controlled by an independent motor.
- All movements are motorised & bi-directional, run by an electronic control box with remote control unit.

- The kit is composed of:
 3 Rails 3m long FF6003B.
 1 Motorised rotation kit with 2 TOP COPTER/S, motors, composed of 360° rotation plate, rail spacers and string complete with handgrips FF3408.
- 8 Endstops FF3207.
- Motor group complete with sliding carriage FF3282.
 Double motor group complete with sliding carriage FF3283.
- 1 8-channels electronic power supply FF3288M.

Attention: Please note that the following parts are not included in the kit here pictured, and they should be ordered separetely:

- · Rail fixing brackets.
- 4 end stops.
- 2 double motorised carriages, FF3350.
- 2 double sliding carriages, FF3325.
- Cable carriages
- Remote control.

For soft box with max size: 2,5 x 1,3-1,5mt Max load: 22kg



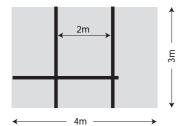
TOP SYSTEM 32 FF3032

Complete kit for small studios composed of 3 rails 3M long (two fixed and one mobile) and supports for 2 light sources (2 Telescopic Post).

- The kit is composed of:
- 3 Rails 3m long FF6003B
- 2 Kits of 4 endstops FF3207.6 Brackets for ceiling fixture FF3210.
- 2 Kits of 5 cable carriages FF3226.
- 2 4-wheeled sliding carriages with 16mm spigot FF3230.
 1 Double sliding carriages FF3232.
 1 Double sliding carriages with single brake FF3236.

- 2 Telescopic Post extendable from 85cm to 203cm FF3248.
- 2 Universal spigot adapters 16mm 013.2 Safety steel cable FF3276.

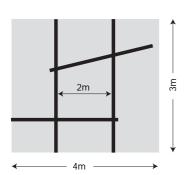




TOP SYSTEM 33 FF3033

Complete kit for small studios composed of 2 fixed rails 3m long, 2 mobile rails 3m long and supports for 3 light sources (1 Top Pantograph and 2 Telescopic Post). 3 light sources (1 Top Pantograph and 2 Telescopic Post). The kit is composed of:
4 Rails 3m long- FF6003B.
3 Kits of 4 endstops - FF3207.
6 Brackets for ceiling fixture - FF3210.
3 Kits of 5 cable carriages - FF3226.
3 4-wheeled sliding carriages with 16mm spigot - FF3230.
2 Double sliding carriages - FF3232.
2 Double sliding carriages with single brake - FF3236.
2 Telescopic Post extendable from 85cm to 203cm - FF3248.
1 Top Pantograph extendable

- 1 Top Pantograph extendable from 40cm to 200cm FF3512N86.
- 2 Universal spigot adapters 16mm 013.
- 3 Safety steel cable FF3276.

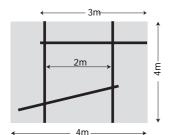




TOP SYSTEM 43 FF3043

Complete kit for medium-sized studios composed of 2 fixed rails 4m long, 2 mobile rails 3m long and supports for 3 light sources (3 Top Pantographs). The kit is composed of:

- **2** Rails 3m long FF6003B. **2** Rails 4m long FF6004B.
- 3 Kits of 4 endstops FF3207.
- 6 Brackets for ceiling fixture FF3210.
- 3 Kits of 5 cable carriages FF3226.
- 3 4-wheeled sliding carriages with 16mm spigot FF3230.
- 2 Double sliding carriages FF3232.
- 2 Double sliding carriages with single brake FF3236.
- 3 Top Pantograph extendable from 40cm to 200cm - FF3512N86.
- 3 Safety steel cable FF3276.





TOP SYSTEM 54 FF3054

Complete kit for large studios composed of 2 fixed rails 5m long, 3 mobile rails 3m long and supports for 5 light sources (4 Top Pantographs). The kit is composed of:

- The kit is composed of:

 2 Rails 5m long FF6005B.

 3 Rails 3m long FF6003B.

 4 Kits of 4 endstops FF3207.

 8 Brackets for ceiling fixture FF3210.

 4 Kits of 5 cable carriages FF3226.

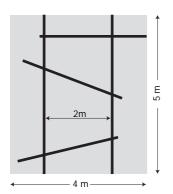
 4 4-wheeled sliding carriages with 16mm spigot FF3230.

 3 Double sliding carriages with 16mm spigot FF3230.


 3 Double sliding carriages with single brake FF3236.


 4 Top Pantograph extendable from 40cm to 200cm FF3512N86.

 4 Safety steel cable FF3276.









Multi-purpose shooting tables.

Model 220 is fully compatible with the Multiclamp range giving you the possibility to modify and adapt its features to your needs.

Easily assembled/disassembled aluminium structure.



STILL LIFE TABLE 220 ³





18,6kg 15kg

Still Life Table with white, translucent perspex cover for back or front lighting. Size of panel: 200cm x 122cm. Distance from floor to flat surface: 83cm. Height with back on vertical position: 193cm. Adjustable tilting back.

STILL LIFE TABLE WITHOUT COVER 220PSL ³ Not illustrated

Same as 220, without perspex cover.

PERSPEX COVER FOR STILL LIFE TABLE 220PX Not illustrated

White, translucent perspex cover for back or front lighting. Size of panel: $200 \times 122 cm$.



Quick-change spring clips hold the table cover to the frame.



Adjustable tilting back.



Easy tool-free assembly.



MINI STILL LIFE TABLE 320 ³





10kg 10kg

Smaller version of Still Life Table model 220. Size of panel: 150 x 78cm. Distance from floor to flat surface: 70cm. Height with back in vertical position: 157cm. Adjustable tilting back and adjustable front legs.

MINI STILL LIFE TABLE WITHOUT COVER 320PSL ³ Not illustrated

Same as 320, without perspex cover.

PERSPEX COVER FOR MINI STILL LIFE TABLE 320PX Not illustrated

White, translucent perspex cover for back or front lighting. Size of panel: 150 x 78cm.



Adjustable tilting back



Easy tool-free assembly.

A modular system of tubes and clamps that can be combined together to provide a very fast and re-usable structure to support or suspend all or part of the subject that you are shooting.

Extreme flexibility and ease of assembly thanks to the choice between two fixture systems - permanent mounting using nuts and bolts, or temporary mounting using locking levers, which require no tools.

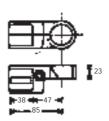
Clamps are available only in black.

The tubes, made of lightweight high resistance aluminium alloy, are available black or silver anodised. Tubes measure 35mm in diameter and are available in four different lengths: 50, 100, 150 and 200cm.

A separate tube cutter is also available to adapt the standard lengths to your specific needs.



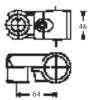




BASIC CLAMPS MT001

Used to connect tubes at a right angle.

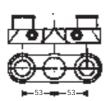




VARIABLE ANGLE CLAMP MT002

Used in conjunction with MT001 to create a structural pivot.

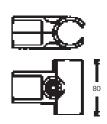




DOUBLE VARIABLE ANGLE CLAMP MT003

Used in conjunction with two MT001, to bridge one structural pivot into two.

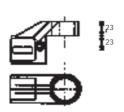




"T" CLAMP MT004

Used like MT001, when a stronger connection is required.

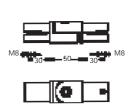




RIGHT ANGLE CLAMP MT005

Used to connect a third or fourth crossing tube on the same axis.

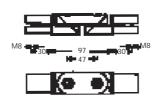




ARTICULATED JOINT 180° MT045

Two tubes can be fixed at any angle from 90° to +90°.

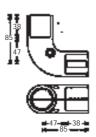




ARTICULATED JOINT 360° MT046

Joins two tubes at any angle from 180° to +180°.

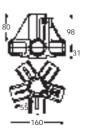




90°CURVED CLAMP MT029

Joins two tubes at 90° to each other.

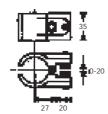


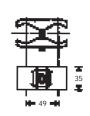


FIVE-WAY BASE CLAMP MT056

Joins upto five tubes on the same plane at 72° to each other, plus one tube on the perpendicular plane.







PANEL CLAMP MT013

Used to clamp large panels.

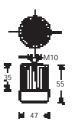
PARALLEL CLAMP MT014

Used to clamp two tubes in parallel.









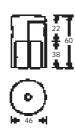
FOOT ADAPTER MT021

Expands and locks into tubes enabling the connection of various accessories (MT022, MT023, MT027, etc.).

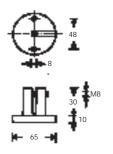
ADJUSTABLE FOOT MT022

Must be connected with MT021.









WALL TO WALL ADAPTER MT024

Used to fix tubes from wall to wall.

LARGE FOOT ADAPTER MT036

Used to fix a tube to wall or floor.

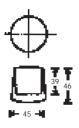




RUBBER TUBE FOOT MT015

Set of 2.





RUBBER TUBE COVER MT016

Set of 2.

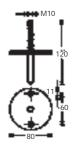




DISK FOOT MT030

Must be connected with MT021 or MT025.

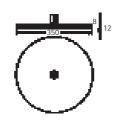




OUTDOOR SPIKE MT023

Must be connected with MT021 or MT025.





DISK BASE MT065

Base plate for added stability.



WHEEL SET 103

Ø: 80mm without brakes, with M10 attachment. Set of three.



WHEEL SET 104G

 \emptyset : 100mm without brakes, with M10 attachment. Set of three.



WHEEL SET 104

Wheel set \varnothing : 75mm with brakes and M10 attachment. Set of three.





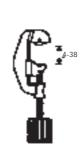
RUBBER SUCKER MT034

Used to support smooth panels/glass above horizontal tubes. Can be used as a foot below horizontal tubes (set of 2).





TUBE END PLUG MT017



Closes the ends of tubes. Not suitable for use as a foot (set of 2).



TUBE CUTTER MT018

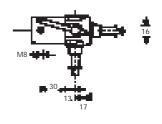
Cut multiclamp tubing to the exact length you need for made-to-measure structures.





50CM LONG ALUMINIUM TUBE MT105 B

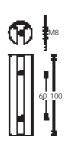




16MM SOCKET MT025

Used to mount stardard 16mm light fixtures.

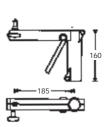




TUBE CONNECTOR MT020

Used to connect two tubes end to end.





SLIDING SUPPORT ARM 231ARM

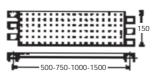
Quick release arm, used to mount standard 16mm light fixtures, attachments 16mm female and Spigot 013 (16mm male and 1/4" - 3/8" screws).

100CM LONG ALUMINIUM TUBE MT110 B

150CM LONG ALUMINIUM TUBE MT115 B

200CM LONG ALUMINIUM TUBE MT120 ³





PANEL WITH HOLES MT007

These panels have plastic clips at either end which grip onto tubes to allow the creation of continuos planes (non-walkable) for use as shelves, supports or narrow walls.

Length: 500mm.

PANEL WITH HOLES MT008 Not illustrated

Length: 750mm.

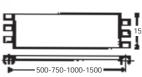
PANEL WITH HOLES MT009 Not illustrated

Length: 1000mm.

PANEL WITH HOLES MT011 Not illustrated

Length: 1500mm.





PANEL MT007P

Same as MT007, without holes. Length: 500mm.

PANEL MT008P Not illustrated


Length: 750mm.

PANEL MT009P Not illustrated

Length: 1000mm.

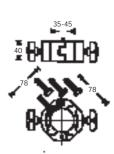
PANEL MT011P Not illustrated

Length: 1500mm.









AUTOPOLE TO MULTITUBE ADAPTER MT052

Used in conjunction with MT021 to connect multitube with 40-45mm tubes.



Manfrotto's Cine line, hallmarked by the AVENGER brand, includes everything you need in a motion picture studio. There you can find a wide range of lighting stands and supports, light modifiers, hooks, booms, articulated arms, pump cup supports, bars, clamps and a large selection of accessories allowing customization of products and set-ups.

Product quality is the hallmark of this range, which can withstand extreme use, rough atmospheric conditions, very high stress and heavy loads. All products have been designed under the supervision of the most demanding film grippers to match the strict quality standards and performance needs of the motion picture industry. Last but not least, the design of our products and the full use of bolts instead of rivets allow quick and simple maintenance.

All AVENGER products in this brochure are highlighted by the AVENGER logo, which you will also find on the products themselves.

Contents

STANDS

SCRIMS & FLAGS MOUNTINGS AND SUPPORT SYSTEM BUTTERFLY MOUNTINGS & SUPPORT SYSTEM CLAMPS BOOMS, ARMS, BRACKETS, BARS PUMP CUP AND WALL PLATES



The Avenger stand range includes several product families, featuring different designs and materials depending both on the applications they are intended for and on the light type they have to support. These supports have been designed for to be both safe and reliable. For that reason, all materials are top quality and are tested in order to withstand extreme uses in rough weather conditions. Assembly is made either with bolts – instead of rivets – for allowing quick and easy maintenance, or by welding or broaching, in order to ensure maximum operating reliability. These technical solutions make these stands unique and prevent the column sections from coming out, the knobs from getting lost and allow for quick leveling of the legs. The existing versions allow for extensions between 40cm and 610cm, with payloads between 2kg and 100kg.

		D.	
Contents	Page		
Quick guide	114		
Baby Lightweight Stands	116		
Roller Stands	120	G (00)	
Combo Stands	124		
Boom Stands	128		
Wind Up Stands	130		
Strato Safe Stands	136		
Wincher Stand	142		
			cine 11 3

Manfrotto's range of stands consists of different product families which differ in design and materials depending both on the applications for which they are intended and on the type of light they support.

To make reference to this section as easy and as useful as possible we have grouped the stands by load capacity: by knowing the weight of the light for which you need a stand you will be able to choose the one that match you needs from the different versions.

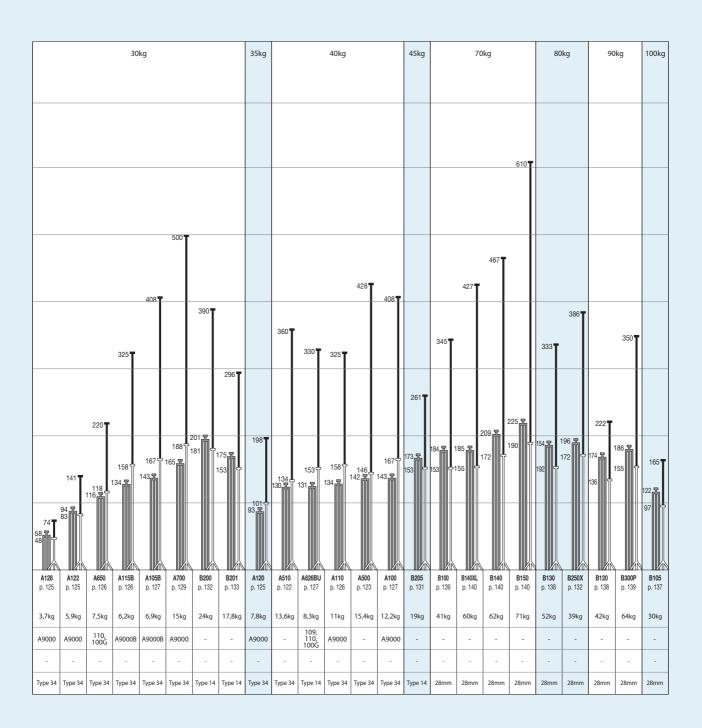
MAX LOAD	2kg	4kg 9kg				10kg		12kg						15kg			20	kg	25kg			
803cm: Maximum Height																						
600cm																						
500cm																						
							440	440						430 T								440
400cm					005		413	413			392 T			-			205					413
				330 T	385					330 T			045				385 T		340 T			
300cm					-		\dashv	\dashv				297 T	315				\dashv	290₹				\dashv
200cm			239			268▼			250 ₹							267 T		230				
400	120 T				109.	122	132 T	139 T		11517	131 7	124. 118.军	124 122 55	138. 134.		122 7	109	100	130 L 124 R	122 T	198	132 115 足
0cm	40	98 T 66 S 20	66 69	90 91	107 5	95.7			108 T 98 T	105 7					106 9	106 5	107 📆	10152		70.5	93 -	
	A615B p. 117	A608B p. 117	A625B p. 117	A630B p. 118	A635B p. 119	A400B p. 118	A410B p. 119	A475B p. 129	A660 p. 121	A665 p. 121	A470 p. 129	A420 p. 121	A645B p. 126	A430 p. 123	A450 p. 117	A416JM p. 118	A004MT p. 119	A005MT p. 118	A690 p. 122	A680 p. 121	A125B p. 125	A410C p. 119
0	095kg	1,4kg	1kg	2,2kg	2,5kg	3,5kg	4kg	4,6kg	6kg	6,3kg	8,4kg	6,4kg	3kg	6,9kg	3,3kg	7,3kg	4,5kg	4kg	10,7kg	8kg	6kg	6,1kg
	-	-	-	110, 100G	110, 100G	-	-	-	-	-	A9000	-	110, 100G	-	-	-	110, 100G	018	-	-	A9000B	-
0	Type 21	Type 21	16mm			Type 33	Type 33	Type 33	Type 33	Type 33	Type 33	Type 33	-	Type 33	Type 33	-	Type 19	-	-	-	-	Type 33
M	-	Туре	-	-	-	-	-	-	-	-	-	-	Type 34	-	-	Type 3	_	Type 3 +Spigot Art.013	Type 34	Type 34	Type 34	-
	803cm: Maximum Height 600cm 500cm 200cm	803cm: Maximum Height 600cm 400cm 100cm 120	803cm: Maximum Height 600cm 500cm 400cm 100cm 120	803cm: Maximum Height 600cm 400cm 239 200cm 100cm 120 98 66 66 66 7 17 17 17 18 18 18	803cm: Maximum Height 600cm 400cm 239	803cm: Maximum Height 600cm 400cm 239	803cm: Maximum Height 600cm 400cm 385	803cm: Maximum Height 600cm 500cm 400cm 120	803cm: Maximum Height 600cm 500cm 413 413 413 413 413 413 413 413	803cm: Maximum Height 600cm 400cm 413 413 413 200cm 239 250 200cm 239 250 240 27	803cm: Maximum Height 600cm 400cm 413 413 413 330 330 330 330 330	803cm: Maximum Height 600cm 413 413 413 392 392 392 392 392 392 392 3	800cm 600cm 400cm 413	803cm: Maximum Height 600cm 413 413 330 330 330 330 330 330	800cm 800cm 400cm 413	803cm: Maximum Height 600cm 600cm 413 413 413 330 330 330 330 330	803cm: Maximum Height 600cm 413	803cm: Mostmum Height 600cm 413	600cm 600cm 413 T 413	800cm 400cm 413 413 7 413 7 32 7 3	800cm	800cm 413


Weight

Suggested Wheels

Spigot Size

Socket Size







Black steel legs and aluminium riser. 2 sections, 1 riser. Ø: 25, 20mm. Leg Ø: 16mm.

4kg Base 16mm Pole type 21 + 16mm

AVENGER



MINI KIT STAND A615B

















Type 21

Black steel legs and aluminium risers. 4 sections, 3 risers. Ø: 25, 22, 19, 16mm. Leg Ø: 16mm.





MIGHTY BABY STAND A450




















15kg 2kg@106cm Type 33


Chrome steel stand. 3 sections, 2 risers. Ø: 35, 30, 25mm. Leg: 20 x 20mm. 1 levelling leg.

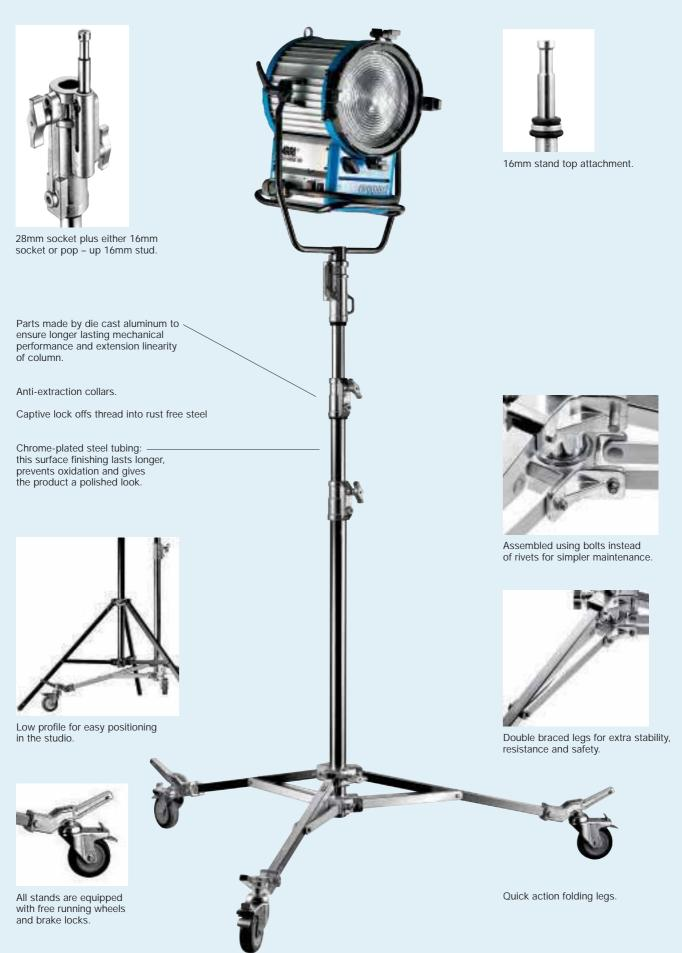
AVENGER



Aluminium stand. 4 sections, 3 risers. Ø: 25, 22, 19, 16mm. Leg Ø: 19mm.











HIGH JUNIOR FOLDING BASE STUDIO STAND A690











130cm 340cm 124cm 100cm 10,7kg







20kg 3kg@340cm Type 34

Legs and column in steel, risers in aluminium, complete with wheels. 5 sections, 4 risers. Ø: 45, 40, 35, 30mm. 1 levelling leg.

AVENGER















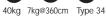













Chrome steel stand, complete with wheels. 3 sections, 2 risers. Ø: 45, 40, 35mm. Leg: 25 x 25mm.





28mm (or 16mm) die cast aluminum socket and 16mm stud.

Aluminium version

Electric welded aluminum tubing for higher mechanical performance and reduced weight.

Steel version

Chrome-plated steel tubing.
This surface finishing lasts longer, prevents oxidation and gives the product a polished look.

Excellent protection against corrosion and wear is ensured by aluminum anodization.



All versions have levelling leg for better stability.

Shock-resistant square section tubing.



All stands in this series can be equipped with wheels (including types with brakes).





MINI LOW COMBO A128



















Type 34 A9000 30kg

Chrome steel stand with aluminum riser. 2 sections, 1 riser. Ø: 35, 30mm. Leg: 20 x 20mm. 1 levelling leg.

AVENGER



BLACK LOW ALU COMBO STAND A125B















Aluminium legs with aluminium risers. 3 sections, 2 risers. Ø: 45, 40, 35mm. Leg: 25 x 25mm. 1 levelling leg.







Œ

















Legs and column in steel. Riser in aluminium. 2 sections, 1 riser. Ø: 45, 40mm. Leg: 25 x 25mm. 1 levelling leg.

AVENGER



LOW COMBO STAND A120




















35kg 3kg@198cm Type 34 A9000

Chrome steel stand. 3 sections, 2 risers. Ø: 45, 40, 35mm. Leg: 25 x 25mm. 1 levelling leg.



STANDS _ Combo Stands

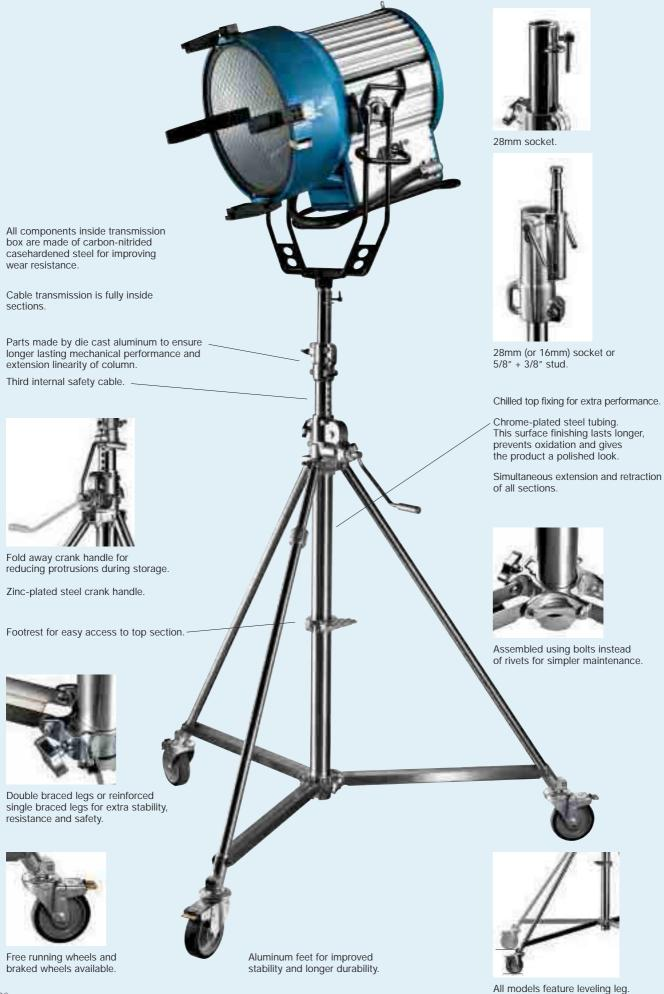








AVENGER













LONG STEEL STAND EXTENSION C626







1,89kg Top type 34 Bottom type 35

Chrome lenght plated steel extension. Lenght 52cm.

AVENGER



MEDIUM STEEL STAND EXTENSION C624







1,72kg Top type 34 Bottom type 35

Chrome lenght plated steel extension. Lenght 39cm.

AVENGER



SMALL STEEL STAND EXTENSION C622







1,59kg Top type 34 Bottom type 35

Chrome lenght plated steel extension. Lenght 28cm.





CONKA BONKA C590

Set of 3 Cine extensions.

Big version:

Extension: 675mm – Total length: 790mm – Weight: 1,75kg

Medium version:

Extension: 270mm - Total length: 385mm - Weight: 1,25kg

Small version:

Extension: 150mm – Total length: 265mm – Weight: 1,09kg

Working height up to 610cm.

Long-extension versions can replace towers for lighting or loudspeakers.

Double safety mechanism with rack direct transmission and secondary safety lock in each section, with neither pulley nor cables.

No drag adjustment needed.



Parts made by die cast aluminum to ensure longer lasting mechanical performance and extension linearity of column, all components inside transmission box are made via precision casting.

Chrome-plated steel tubing. This surface finishing lasts longer, prevents oxidation and gives the product a polished look.



Detachable steel crank handle with top spider housing.



28mm socket. Windbracing lugs included.



Assembled using bolts instead of rivets for simpler maintenance.



Steel or aluminum square section single braces on legs for maximum stability, resistance and safety.



Handle on lower spider for easier folding of base.

Patented technology keeps wheels vertical even when the stand is closed, for ease of movement.

STRATO SAFE STAND SHORT BASE WITH BRAKED WHEELS B105N























2 SECTION STRATO SAFE STAND WITH BRAKED WHEELS B120























90kg 90kg@222cm 28mm

Chrome steel stand complete with braked wheels. 2 sections, 1 riser. Ø: 90, 80mm. Leg: 35 x 35mm.





3 SECTION STRATO SAFE STAND WITH BRAKED WHEELS B130 Not illustrated









GC







80kg 80kg@338cm 28mm

Chrome steel stand complete with braked wheels. 3 sections, 2 risers. Ø: 90, 80, 70mm. Leg: 35 x 35mm.
Included Wind Brace Kit code B9000W.









EXTENSION KIT B199

With the B199 kit you can convert a 2 section Strato Safe stand (Code B120) into a 3 section stand (Code B130).

AVENGER

EXTENSION KIT B198 Not illustrated

With the B198 kit you can convert a 3 section Strato Safe stand (Code B130) into a 4 section stand (Code B140).

AVENGER

EXTENSION KIT B197 Not illustrated

With the B197 kit you can convert a 4 section Strato Safe stand (Code B140) into a 5 section stand (Code B150).

AVENGER

PNEUMATIC WHEELS B9000PS



300kg

Set of 3 inflatable pneumatic wheels for Strato Safe stands.
Complete with double brake mechanism that can lock wheel and pivot separately. Pivoting mechanism has 6 locking positions.

AVENGER

PNEUMATIC WHEELS B9000P



250kg

Set of 3 pneumatic wheels for Strato Safe stands. Supplied with double brake mechanism that can lock wheel and pivot separately. Pivoting mechanism has 12 locking positions.

LEVELLING JACKS B9000J

to place stands on non horizontal surfaces.

Set of 3 levelling jacks allows you

AVENGER

AVENGER



REDUCTION KIT B143

With the B143 kit you can convert a 5 section Strato Safe stand (Code B150) into a 4 section stand (Code B140).





REDUCTION KIT B144 Not illustrated

With the B144 kit you can convert a 4 section Strato Safe stand (Code B140) into a 3 section stand (Code B130).

AVENGER

REDUCTION KIT B145 Not illustrated

With the B145 kit you can convert a 3 section Strato Safe stand (Code B130) into a 2 section stand (Code B120).

AVENGER

RATCHET HANDLE B9005R

Standard handle for all Strato Safe stands.

AVENGER



WIND-BRACING KIT 087WBK

3 rope wind-bracing kit. Length: 10m. Not supplied with the stand.



FIXED HANDLE B9005F


Optional handle







You can find EVERYTHING you need for controlling lighting beams by means of Scrims, Flags, Dots & Fingers, from the famous C-Stand to the GRIP HEAD system. The latter is designed with special arms and heads for positioning your scrim or flag exactly where you need it, even in the most difficult circumstances.



Contents	Page
Century Stands Grip Heads	146 150
Scrims & Flags	152

The Avenger Century stand is unlike any other. Fitted with captive handles that do not vibrate free; utilizing a new lightweight steel making them up to 1kg lighter but just as strong; triple chrome plating resistant to corrosion; collar castings that protect fingers; field serviceable parts; all these features make this stand the best on the market.

20", 30",40" and 60" stands - with loads up to 10kg.

Fold away, spring loaded legs with unique mounts which are easy to replace.

Deep inset plastic feet that do not come off in use.

High quality finish resists all weather conditions.

Detachable base stand - also available as turtle base only.

Captive "T" handles.

20" MINI BASE CENTURY STAND



















7kg 1kg@175cm Type 33

Chromium plated steel stand.

3 sections, 2 risers. Ø: 35, 30, 25mm. Leg Ø: 25mm.

20" MINI BASE CENTURY STAND BLACK A280SB Not illustrated

Black steel legs and aluminium risers. Weight: 2.9kg. DIN15560: 0.4kg@175cm.

20" CENTURY STAND

A255S ® O Not illustrated

















Chromium plated steel stand 3 sections, 2 risers. Ø: 35, 30, 25mm. Leg Ø: 25mm.

20" CENTURY STAND BLACK

A255SB

Not illustrated

Black steel legs and aluminium risers. Weight: 3kg. DIN15560: 4kg@175cm.

30" CENTURY STAND

A235S

Not illustrated



















Chromium plated steel stand. 3 sections, 2 risers. Ø: 35, 30, 25mm. Leg Ø: 25mm.

30" CENTURY STAND BLACK

A235SB

Not illustrated

Black steel legs and aluminium risers Weight: 3,3kg. DIN15560: 0,8kg@253cm.



The innovative design on the Century stand base allows individual legs to be set at any angle, and can be positioned in locations not possible for classic stands.



Important! Counterweight sandbags must always be used on the legs to ensure safe. stable operation even at fullheight extension.

















Chromium plated steel stand. 3 sections, 2 risers. Ø: 35, 30, 25mm. Leg Ø: 25mm.

40" CENTURY STAND BLACK

A205SB

Not illustrated

Black steel legs and aluminium risers. Weight: 4kg. DIN15560: 0,2kg@328cm.

60" CENTURY STAND

















Chromium plated steel stand. 3 sections, 2 risers. Ø: 35, 30, 25mm. Leg Ø: 25mm.

60" CENTURY STAND BLACK



A208SB

Not illustrated

Black steel legs and aluminium risers. Weight: 5,1kg.



20" MINI BASE SLIDING LEG CENTURY STAND A285S ® 0



















7kg 1kg@175cm Type 33

Chromium plated steel stand. 3 sections, 2 risers. Ø: 35, 30, 25mm. Leg Ø: 25mm.

20" MINI BASE SLIDING LEG CENTURY STAND BLACK A285SB Not illustrated

Black steel legs and aluminium risers. Weight: 2.9kg. DIN15560: 0.4kg@175cm.

20" SLIDING LEG CENTURY STAND A256S @ O Not illustrated















95cm 8kg 8kg@175cm Type 33

Chromium plated steel stand. 3 sections, 2 risers. Ø: 35, 30, 25mm. Leg Ø: 25mm.

20" SLIDING LEG CENTURY STAND BLACK A256SB Not illustrated

Black steel legs and aluminium risers. Weight: 3kg. DIN15560: 4kg@175cm.

30" SLIDING LEG CENTURY STAND A245S Not illustrated













Chromium plated steel stand. 3 sections, 2 risers. Ø: 35, 30, 25mm. Leg Ø: 25mm.

30" SLIDING LEG CENTURY STAND BLACK A245SB Not illustrated

Black steel legs and aluminium risers. Weight: 3,3kg. DIN15560: 0,8kg@253cm.

40" SLIDING LEG CENTURY STAND A215S ® O Not illustrated















10kg 0,5kg@328cm Type 33

Chromium plated steel stand. 3 sections, 2 risers. Ø: 35, 30, 25mm. Leg Ø: 25mm.

40" SLIDING LEG CENTURY STAND BLACK A215SB O Not illustrated

Black steel legs and aluminium risers. Weight: 4kg. DIN15560: 0,2kg@328cm.

60" SLIDING LEG URY STAND A218S O Not illustrated















Chromium plated steel stand. 3 sections, 2 risers. Ø: 35, 30, 25mm. Leg Ø: 25mm.

60" SLIDING LEG CENTURY STAND BLACK A218SB Not illustrated

Black steel legs and aluminium risers Weight: 5,1kg.



20" DETACHABLE CENTURY STAND BASE A257S ® 0















Type 33

10kg 8kg@155cm 28mm

Type 35

Chromium plated steel stand.

3 sections, 2 risers. Ø: 35, 30, 25mm. Leg Ø: 25mm.

20" DETACHABLE CENTURY STAND BLACK BASE A257SB Not illustrated

Black steel legs and aluminium risers. Weight: 4,9kg DIN15560: 4kg@155cm.

30" DETACHABLE CENTURY STAND BASE A247S @ 0













Type 33 Type 35

Chromium plated steel stand.

3 sections, 2 risers. Ø: 35, 30, 25mm. Leg Ø: 25mm.

30" DETACHABLE CENTURY STAND BLACK BASE A247SB Not illustrated

Black steel legs and aluminium risers. Weight: 5kg DIN15560: 0,8kg@222cm.

40" DETACHABLE CENTURY STAND BASE A225S ® 0















10kg 0,5kg@300cm 28mm Type 33

Type 35

Chromium plated steel stand

3 sections, 2 risers. Ø: 35, 30, 25mm. Leg Ø: 25mm.

40" DETACHABLE CENTURY STAND BLACK BASE A225SB Not illustrated

Black steel legs and aluminium risers. Weight: 5kg DIN15560: 0,2kg@300cm.

20" MINI DETACHABLE CENTURY STAND BASE A290S @ 0

















75cm



7kg

5,2kg







Type 33

Type 35

Chromium plated steel stand. 3 sections, 2 risers. Ø: 35, 30, 25mm. Leg Ø: 25mm.

20" MINI DETACHABLE CENTURY STAND BLACK BASE A290SB Not illustrated

Black steel legs and aluminium risers. Weight: 4,6kg DIN15560: 0.4kg@155cm.

60" DETACHABLE CENTURY STAND BASE A228S ® 0

















Chromium plated steel stand.

3 sections, 2 risers. Ø: 35, 30, 25mm. Leg Ø: 25mm.

60" DETACHABLE CENTURY STAND BLACK BASE A228SB Not illustrated

Black steel legs and aluminium risers Weight: 6,7kg.

20" DOUBLE RISER COLUMN A275S @ 0









2,2kg

Type 33 + Type 35

3 sections (Ø: 35, 30, 25mm.) chrome steel column.

20" DOUBLE RISER COLUMN BLACK A275SB Not illustrated

Black aluminium column. Weight: 1,7kg

30" DOUBLE RISER COLUMN A272S ® 0









Type 33 + Type 35

3 sections (Ø: 35, 30, 25mm.) chrome steel column.

30" DOUBLE RISER COLUMN BLACK A272SB Not illustrated

Black aluminium column. Weight: 1,9kg

40" DOUBLE RISER COLUMN A270S @ 0









118cm 285cm

Type 33 + Type 35

3 sections (Ø: 35, 30, 25mm.) chrome steel column.

40" DOUBLE RISER COLUMN BLACK A270SB Not illustrated

Black aluminium column. Weight: 2,2kg

60" DOUBLE RISER COLUMN A278S ® 0









Type 33 + Type 35

3 sections (Ø: 35, 30, 25mm.) chrome steel column.

60" DOUBLE RISER COLUMN BLACK A278SB Not illustrated

Black aluminium column. Weight: 2,8kg



Turtle Base Century stands offer the most features allowing you to use the base separately as a backlight stand of flexibility of using various sized columns to meet your needs.



75cm







cine **149**

Our Grip Heads have been specifically designed to hold scrims, flags, floppies & cutters mounted on Century stands, or butterfly frames mounted on overhead stands during film, video or photo shoots.

Extension offset arms, used in combination with Grip Heads, provide an extended grip point for scrims, flags and small lights, and are available in two lengths: 20"(51cm) and 40" (102cm).

The Grip Head can be combined with other accessories to solve most light and light modification accessory positioning problems.

Grip Heads are available in two specific diameters, the standard is 2 1/2" (8mm) the Jumbo version is 4 1/2" (10mm).

The 4 1/2" (10mm) version slotted disc accepts round tubes of 10/13/16mm diameter while the square version accept tubes from 5mm to 8mm diameter.

The Jumbo 4" Grip head slotted disc accepts round tubes of 10/13/16/25mm diameter.

All Grip Heads are equipped with special non slip grip pads for secure and precise control.

SNAP-IN GRIP HEAD D210 3



Combining the multi-functional D200 Grip Head with a hex pin to interface with the original Super Clamp The D210 allows you to hang flags and scrims in positions that light stands can't reach.

AVENGER

SUPER CLAMP GRIP HEAD D230



0,95kg

Like the D210, this kit includes the D200 Grip Head and the Avenger C1575B Super Clamp

AVENGER

GAG GOBO D250 B



This unique double Grip Head system provides the flexibility of a second grip head allowing hundreds of uses including doubling up scrims and flags

AVENGER

DOUBLE GRIP HEAD D100 3



A combination of two sets of gripheads discs mounted on a steel plate with a 10mm rod. Attachment: 10mm x 135mm rod.





21/2" GRIP HEAD

D200 B







GRIP HELPER D220 @





Type33

Just as the name suggests, the Grip Helper is like three Grip Heads in one. Two independent grip heads sandwich a third with a fixed 16mm pin. This system allows multiple light control accessories to mount in front of fixtures without the need for numerous light stands.

AVENGER

GRIP HEAD W/SWIVEL PIN D240 B



Two famous accessories connected together to assure a wide range of fixing solutions.

Attachments: 16mm male pin + 16mm female socket 28mm male pin

AVENGER

ADDA HEAD D260 @



Like the D230, but available as a separate unit The Add ahead provides quick application of a Grip Head into the Super clamp system.









SET OF 6 **BLUE T-TOP D050**

Rubber cover gives better grip for 80mm T-handles, even in cold weather. Available also in the following colours:

Red - code D050R Yellow - code D050Y Green - code D050G Light Blue - code D050LB Black - code D050B





41/2" JUMBO GRIP HEAD D400 @







Type 35 28mm

Designed to convert a Junior Stand into an overhead stand, the D400 incorporates a 4-1/2" (10mm) grip head with a junior stud and receiver.

AVENGER

JUMBO ADD AHEAD D410 **3**



Like the smaller D260 version, this Jumbo Add ahead allows one to support lightweight overheads utilizing the Super Clamp system.

AVENGER

JUMBO GAG GOBO D420 B



This double 4-1/2" (10mm) Grip Head allows for multiple overheads to be used simultaneously.

AVENGER

JUMBO GRIP HELPER D430 ®



1,9kg

A combination of two set of grip heads discs mounted on a aluminium plate with a 16mm rod. Attachment: 16mm x 150mm rod

AVENGER



40" EXTENSION GRIP ARM D520 @



Normally used in combination with a Grip head (art. D200) it provides an extended grip point for scrims and flags or small lights. Pipe length 1020mm.

AVENGER

20" EXTENSION GRIP ARM D500 B



Normally used in combination with a Grip head (art. D200) it provides an extended grip point for scrims and flags. Pipe length 510mm.

AVENGER

FUN GRIP ARM D550 B



1,35kg

With its strong joint it solves all positioning problems of scrim, flags or small lights. 107cm length.

AVENGER





GRIP KIT D800KIT

Set of accessories that work on their own or in combination with stands to support scrims, flags and lighting fixtures to provide precision and secure control.

Kit comprises of: D200B Black grip head. Snap-in 16mm pin. E600 D520B Black 40" extension arm. C1575B Black Super Clamp. H4BAG Grip Kit bag.

AVENGER

SNAP-IN PIN E600

Specifically designed to connect Grid Head to Super Clamp. Aluminum made.

AVENGER

SNAP-IN PIN E600C Not illustrated

Same as E600, chromed plated steel made.





SCRIMS AND FLAGS

Made of steel spring tube combined with unique fabrics, Scrims and Flags are light and strong and cut or soften light with great effects. To achieve the ideal positioning performance of Scrims and Flags, Manfrotto provides a complete Grip Head system. All textiles are also sold separately as spares in case your originals become damaged.

Fabric	Size (Inches)	12 x 18	18 x 24	24 x 30	24 x 36	30 x 36	48 x 48
Tablic	Size (cm)	30 x 45	45 x 60	60 x 75	60 x 90	75 x 90	120 x 120
Solid Black Flag		I 600B	I 650B	I 700B	I 750B	I 780B	I 1024
Single Scrim		I 600S	I 650S	I 700S	I 750S	I 780S	I 790S
Double Scrim		I 600D	I 650D	I 700D	I 750D	I 780D	I 790D
Triple Scrim		I 600T	I 650T	I 700T	I 750T	I 780T	I 790T
Single Scrim White	е	I 600SW	I 650SW	I 700SW	I 750SW	I 780SW	I 790SW
Double Scrim Whi	te	I 600DW	I 650DW	I 700DW	I 750DW	I 780DW	I 790DW
Triple Scrim White		I 600TW	I 650TW	I 700TW	I 750TW	I 780TW	I 790TW
Silk Scrim		I 600K	I 650K	I 700K	I 750K	I 780K	I 790K
I/4 Stop Silk Scrim	1	I 600K4	I 650K4	I 700K4	I 750K4	I 780K4	I 790K4
China Silk		I 600CK	I 650CK	I 700CK	I 750CK	I 780CK	I 790CK
Open Frame only		I 600	I 650	I 700	I 750	I 780	-
Closed frame only		I 601	I 651	I 701	I 751	I 781	I 1024FRAME



HIGH QUALITY

Every item is made with care for all details from cutting to sewing of the material to

A special design of the frame allows perfect 90° corners without losing elasticity of the frame.





SPARE PARTS

The unique design of our scrims and flags allows them to be repaired easily.

A velcro locking system fixes the cover to the frame while a built in pin maintains the perfect tension in the steel wire. To order spare part covers for scrims and flags add the letter "R" in front of the order code. I.e. RI650K is the spare part cover for the item I650K SILK SCRIM.



LABELLING

A label sewed close the handle will tell you the dimension of the frame in inches and centimetres.

SCRIMS AND COLOUR CODES

All our scrims are made using high temperature resistance Webbing. We used a colour code system to easily identify the different kind of textile; see table.

Silk (artificial)	Yellow
Silk 1/4 Stop	Blue
China Silk	Purple

Black Single (scrims)	Green
Black Double (scrims)	Red
Black Triple (scrims)	Black

White Single (scrims)	White
White Double (scrims)	Grey
White Triple (scrims)	Brown

AVENGER

COLLAPSIBLE SCRIMS AND FLAGS

Innovative and easy to use, this collapsible frame system lets you save space and, at the same time, protect scrims during transport.








Order Notes: Frame & Textile must be ordered separately. *Kit comprises: 2 Frames, 1 each Textile & 1 Bag.

Fabric	Size (Inches)	12 x 18	18 x 24	24 x 36
	Size (cm)	30 x 45	45 x 60	60 x 90
Single Scrim		I 610S	I 660S	I 760S
Double Scrim		I 610D	I 660D	I 760D
Silk		I 610K	I 660K	I 760K
Solid Black		I 610B	I 660B	I 760B
Kit with Bag*		I 610KIT	I 660KIT	I 760KIT
Frame only		I 610	I 660	I 760



FLOPPIES AND CUTTERS

Description	Code	Size (Inches)	Size (cm)
Meat Axe Flag	I 1010	30 x 36	75 x 90
Mini Meat AF	I 1011	24 x 48	60 x 120
Cutter	I 1020	10 x 42	25 x 106
Cutter	I 1021	18 x 48	46 x 120
Cutter	I 1022	24 x 72	60 x 182
Cutter	I 1023	40 x 40	102 x 102
Cutter	I 1024	48 x 48	120 x 120
Floppy Cutter	I 1030	24 x 72	60 x 182
Floppy Cutter	I 1031	48 x 48	120 x 120

Description	Code
36"x 30" Closed Frame Only	I 1010FRAME
24"x 48" Closed Frame Only	I 1011FRAME
10"x 42" Closed Frame Only	I 1020FRAME
18"x 48" Closed Frame Only	I 1021FRAME
24"x 72" Closed Frame Only	I 1022FRAME
40"x 40" Closed Frame Only	I 1023FRAME
48"x 48" Closed Frame Only	I 1024FRAME

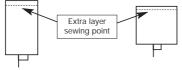
Floppies and Cutters FRAMES. If you wish to order the frame alone without fabric please refer to this chart.

To order spare part covers for floppies and cutters add the letter "R" in front of the order code. I.e. RI1021, is the spare part cover for the item I1021 CUTTER 18 \times 48.



All ousing to pro

All our flags, floppies and cutters are made using a strong webbing all around the frame, to protect the edges from wear.





Floppies are Cutters made with an additional piece of fabric, which is fixed with Velcro and can be unfolded, becoming twice its original size. See drawing to understand where the extra layer is sewed on the frame.

DOT & FINGER KIT I1550 KIT

Comprising:

1 x 3" (7.5cm) Single+Double, 1 x 6" (15cm) Silk, 1 x 6" (15cm) Silk, 1 x 6" (15cm) Silk, 2 x 6" (15cm) Flags, 1 x 12" (30cm) Single, 1 x 14" (36cm) Silk, 1 x 14" (36cm) Flag, 2 x Mini Flex Arm, 1 Bag.






DOTS AND FINGERS

Fabric	Description	Dot	Dot	Dot	Dot	Dot
	Size (Inches)	3	6	10	2 x 12	4 x 14
	Size (cm)	7.6	15	25	5 x 30	10 x 35
Single Scrim		I 100S	I 200S	I 300S	I 400S	I 500S
Double Scrim		I 100D	I 200D	I 300D	I 400D	I 500D
Silk		I 100K	I 200K	I 300K	I 400K	I 500K
Solid Black		I 100B	I 200B	I 300B	I 400B	I 500B
Sunlite / White		I 100SW	I 200SW	I 300SW	I 400SW	I 500SW
Gold / Silver		I 100GS	I 200GS	I 300GS	I 400GS	I 500GS

Designed to be mounted on flex or articulated arms, Dots and Fingers are essential tools to create precise light effects on small areas. Our complete range, available in different dimensions and various fabric types, provides the right solution to your needs.









UNIVERSAL ARTICULATED ARM KIT D580



1 22k

Articulated Arm, Mini Clamp, 3/8" Square Adapter, 10mm Socket Adapter, Super Clamp, Hexagonal Adapter, Black Plastic Flag. Arm length: 90cm.

AVENGER

UNIVERSAL FLEXTENTION KIT D390



1 15k

Comprising: Flextension Arm, Mini Clamp, 3/8" Square Adapter, 10mm Socket Adapter, Super Clamp, Hexagonal Adapter, Black Plastic Flag. Arm length: 50cm.

AVENGER

CAMERA FLEXTENTION KIT D340




0,6kg

Flextension Arm, with 2 Mini Clamps, 3/8" Adapter, 10mm Socket Adapter, Black Plastic Flag.







BLACK METAL FLAG 1800




Thickness: 1mm.

AVENGER







BLACK PLASTIC FLAG 1810



Thickness: 3mm.





FORK 143F



0,14kg

Fork attachment for styrene gobos: supplied with 1/4" and 3/8" female attachment. Size 12.5 x 20cm.



DOUBLE FIXED FORK 143FD



0,2kg

Holds 2 styrene gobos to reflect or cut light on a subject. Size 12.5 x 20cm.



DOUBLE HINGED FORK 143FV





0,5kg Type 1



COLLAPSIBLE REFLECTOR HOLDER D700B





0,7kg Type

Extension Arm. Max Length: 122cm - Min Length: 47cm.

AVENGER

COLLAPSIBLE REFLECTOR HOLDER LONG D705B






0,8kg Type 1

Extension Arm Long. Max Length: 185cm - Min Length: 66cm.





40MM (1.6") **TELESCOPIC** POLYHOLDER D750







16mm

Max Size Holding: 156cm. Folded Length: 91cm.



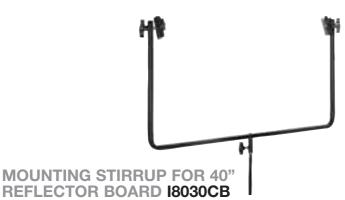




Polystyrene is one of the most widely used light bouncers, but it's not the easiest material to handle.

Now our Poly-Holder gives you total control. It grips any thickness, is telescopic to hold most full sheet sizes; then just fixes into the lighting Grip Head (code D200) mounted on a stand or clamp. What could be easier?

AVENGER







2,5kg

Will fit reflector board from 5mm to 25mm thickness. Board not supplied.

AVENGER

FOAMCORE FORK 16MM PIN F1504





0,25kg Type 33

Similar to the F1501, but includes four pointed pins to mount thicker foam core or gator-board Mounts via a 16mm pin.







30MM (1,2") **POLYHOLDER F1501**





A foamcore support clamp to enable precise positioning Mounts via a 16mm socket.

AVENGER







2,5kg

The Polyholder has a 28 mm spigot with a ball-and-socket joint to allow rotation and flexible positioning. The board "clamp" has two sides, one white for the reflective side of the polystyrene; one black for the light-stopping side. It doesn't damage the poly.

Two metal spikes (on wire retainers) keep the polystyrene board firmly in place. The structure is robustly built to hold thick polystyrene boards, and also has a secondary safety hook to anchor the polyholder to the lightstand/clamp/etc. Plate dimensions: 150 x 220mm. Mounts via a 28 mm pin.

AVENGER







The polyholder has a 16mm spigot. The "board" clamp has two sides, one white for the reflective side of the polystyrene; one black for the black lightstopping side. It doesn't damage the poly. Plate dimensions: 150 x 220mm





You can find EVERYTHING you need for controlling lighting beams by means of Butterflies (frames up to $600 \text{cm} \times 600 \text{cm}$), from dedicated overhead stands to the wide range of fold away or modular frames.



Overhead stands are designed to support butterfly frames and backdrops, but their use is virtually limitless due to their high reach and wide base.

The top of the stand is fitted with a 115cm grip head, which accepts the butterfly ears; and a 28mm socket for fixtures with a junior pin. The stands with wheels have a special casting to protect the wheels during storage.



MEDIUM OVERHEAD STAND A312 Not illustrated













143cm 423cm



A9000

40kg 4,5kg@423cm 28mm 115mm

Chrome steel stand. 4 sections, 3 risers. Ø: 45, 40, 35, 30mm. Leg: 25 x 25mm.

AVENGER

MEDIUM OVERHEAD ROLLER STAND WITH BRAKED WHEELS A310













150cm







Ѿ

(au40kg 5kg@423cm 28mm 115mm

Chrome steel stand complete with braked wheels 4 sections, 3 risers. Ø: 45, 40, 35, 30mm. Leg: 25 x 25mm.

AVENGER

HIGH OVERHEAD STAND A302 Not illustrated

















40kg 1kg@588cm 28mm 115mm





A9000

Chrome steel stand. 4 sections, 3 risers. Ø: 45, 40, 35, 30mm. Leg: 25 x 25mm.

AVENGER

HIGH OVERHEAD ROLLER STAND WITH BRAKED WHEELS A300 Not illustrated













154cm 18,3kg









Chrome steel stand complete with braked wheels. 4 sections, 3 risers. Ø: 45, 40, 35, 30mm. Leg: 25 x 25mm. Important! Counterweight sandbags must always be used on the legs to ensure safe, stable operation even at full height extension.

AVENGER





For tubes of max diameter 35mm.









Type 35 28mm





This unique overhead frame allows rapid fold-out and set-up, ready to mount on stands in seconds!

Precisely engineered, the hinged connection points will easily fold to get the frame from set to set or through doorways without having to remove the fabric. The Fold Away is very compact for transportation and storage.

FOLD AWAY FRAME

Code	Frame Sizet Feet	Frame Size cm	Tube Thickness mm	Frame Support	Transport Dimension mm	Weight kg
H2006	6 x 6	183 x 183	2	Ear Type 2	1915 x 150 x 30	10.5
H2008	8 x 8	244 x 244	2	Ear Type 2	2525 x 150 x 30	11.5
H2012	12 x 12	366 x 366	2	Ear Type 2	3740 x 150 x 30	13.5



FOLD-OUT AND SET UP

Just fix the frame holder and it is ready to mount! To order Ear support alone use code RH02015.







FOLD-DOWN AND BRING UP

Need to move the frame quickly from set to set?

No problem, just remove the frame holder, fold down the frame and carry the frame with the textile still fitted!!









AVENGER

FOLD AWAY FRAME COMPACT

Code	Frame Size Feet	Frame Size cm	Tube Thickness mm	Frame Support	Transport Dimension mm	Weight kg
H2508	8 x 8	244 x 244	2	Ear Type 2	1298 x 165 x 85	14.8
H2512	12 x 12	366 x 366	2	Ear Type 2	1905 x 165 x 85	17



FOLD-DOWN AND BRING UP

Fold Away Compact is the evolution of the standard version.

A Locking mechanism (shown in fig 3) allows the frame to be folded even smaller for even easier transportation.













Fabric and stands are not included.

LIGHTWEIGHT FRAMES

The Manfrotto Deluxe Fast-Loc Frame kit is lightweight and quick to set up. The square section aluminium tubes slide and lock together to provide a strong frame which supports lighting control textiles of $(4' \times 4')$ and $(4' \times 4')$ and $(4' \times 4')$ in size).







Ear Type (code RH01016)

The Manfrotto Butterfly Frames uses two methods of support. Ear and Stud as illustrated.

Code	Frame Size Feet	Frame Size cm	No. of tubes per side	Tube Length x Thickness mm	Tube Connection	Frame Support	Weight kg	Optional Frame Bag
H440	4 x 4	122 x 122	1	640 x 1.4	Insert	Stud Type x 1	5.9	H6BAG
H660	6 x 6	183 x 183	1	1205 x 1.4	Insert	Stud Type x 2	6.9	H6BAG



Insert Tube Connection

AVENGER

MODULAR FRAMES

Heavy duty 3mm square section tubes-slot and pin-lock together, rapidly providing a stable frame for lighting control textiles. By reducing or adding tubes you can create any frame size.

Code	Modular Frame Size	Size cm	No. of tubes per side	Tube Length x Thickness mm	Tube Connection	Frame Support	Weight kg	Optional Frame Bag
H400M	4 x 4	122 x 122	1	1205 x 3	N/A	Ear Type x 1	7.3	H6BAG
H600M	6 x 6	183 x 183	1	1205 x 3	Pin	Ear Type x 2	11.4	H6BAG
			1	610 x 3				
H800M	8 x 8	244 x 244	2	1205 x 3	Pin	Ear Type x 2	13.6	H6BAG
H1200M	12 x 12	366 x 366	3	1205 x 3	Pin	Ear Type x 2	19	H6BAG
H2000M	20 x 20	610 x 610	5	1205 x 3	Pin	Ear Type x 2	32.6	H6BAG



AVENGER

MODULAR FRAME CONVERSION KIT

Code	Conversion kit (ft.)	Conversion kit (cm)
H406EXT	from 4 x 4 to 6 x 6	122 x 122 to 183 x 183
H408EXT	from 4 x 4 to 8 x 8	122 x 122 to 244 x 244
H806EXT	from 20 x 20, 12 x 12 and 8 x 8 to 6 x 6	610 x 610, 366 x 366 and 244 x 244 to 183 x 183
H812EXT	from 8 x 8 to 12 x 12	244 x 244 to 366 x 366
H1220EXT	from 12 x 12 to 20 x 20	366 x 366 to 610 x 610

Pipe Connection



AVENGER

D.I.Y. BUTTERFLY PIPE CORNER KIT

Pipe specifications for use with the D.I.Y Butterfly Pipe Corner Kits.

Code	Nominal Bore (Inches)	Outside Diameter (Inches)	Nominal Bore (mm)	Outside Diameter (mm)
H9000	1 1/2"	1 29/32"	38	48.3
H9500	1 1/4"	1 11/16"	32	42.4

These two different kits, which contain corners and supports, give you the possibility of making frames of any dimension, using standard aluminium pipes.

See the above chart for the right diameter of pipes to use.





BUTTERFLY TEXTILES

A wide range of butterfly textiles for the perfect stage and set lighting effects, indoor or out.

Fabric	Size (Feet)	4 x 4	6 x 6	8 x 8	12 x 12	20 x 20
	Size (cm)	120 x 120	180 x 180	240 x 240	360 x 360	600 x 600
Black Commai	ndo	I 905BL*	I 910BL*	I 915BL*	I 920BL*	I 930BL*
Black Single N	let	I 905BSN	I 910BSN	I 915BSN	I 920BSN	I 930BSN
Black Double I	Net	I 905BDN	I 910BDN	I 915BDN	I 920BDN	I 930BDN
White Single N	let	I 905WSN	I 910WSN	I 915WSN	I 920WSN	I 930WSN
White Double	Net	I 905WDN	I 910WDN	I 915WDN	I 920WDN	I 930WDN
Grifolyn Black	/ White	I 905GBW	I 910GBW	I 915GBW	I 920GBW	I 930GBW*
Silk (artificial)		I 905K	I 910K*	I 915K*	I 920K*	I 930K*
Silk 1/4 Stop		I 905K4	I 910K4	I 915K4	I 920K4*	I 930K4*
China Silk		I 905CK	I 910CK*	I 915CK*	I 920CK*	I 930CK*
Soft Diffuser (C	Grid)	I 905SD	I 910SD*	I 915SD*	I 920SD*	I 930SD*
Soft Diffuser L	ight (Light Grid)	I 905SDL	I 910SDL*	I 915SDL*	I 920SDL*	I 930SDL*
White Block		I 905WB*	I 910WB*	I 915WB*	I 920WB*	I 930WB*
Silver / White		I 905SW*	I 910SW*	I 915SW*	I 920SW*	I 930SW*
White / Gold		I 905WG*	I 910WG*	I 915WG*	I 920WG*	I 930WG*
Sunfire / Silver		I 905SUS	I 910SUS*	I 915SUS*	I 920SUS*	I 930SUS*
Muslin Bleached		I 905MB*	I 910MB*	I 915MB	I 920MB*	I 930MB*
Muslin Unbleached		I 905MU*	I 910MU*	I 915MU	I 920MU*	I 930MU*
Cromakey Blue	е	I 905CKB	I 910CKB*	I 915CKB*	I 920CKB*	I 930CKB*
Cromakey Green		I 905CKG	I 910CKG*	I 915CKG*	I 920CKG*	I 930CKG*





^{*} Textile obtained by sewing two or more pieces of fabric together.



ALL IN ONE

All our butterfly textiles are supplied complete with clear bottomed bag and elastic hook kit (code I910SET - set of 16 pcs).





BUTTERFLY BAGS

A well designed bag is supplied with our butterfly textiles;

it has a clear base so you can see the content of the bag without opening it. An additional pocket holds stickers or carton tags for additional information like Code, dimensions, textile type etc.

Stored in the proper way on your warehouse shelf it will speed up inventory or picking procedures avoiding mistakes and time loss.

To order the bag alone refer to the chart below.

H44BAG	S	BAG FOR 4 X 4 AND 6 X 6 BUTTERFLY TEXTILES
H88BAG	М	BAG FOR 8 X 8 AND 12 X 12 BUTTERFLY TEXTILES
H2020BAG	L	BAG FOR 20 X 20 BUTTERFLY TEXTILES
H2020XBAG	XL	BAG FOR 20 X 20 CROMAKEY TEXTILES



LABELLING AND WEBBING

A textile label sewn close to each corner shows butterfly textile dimensions and fabric. This simple but important improvement will avoid mistakes in shipping and storing operations.

The webbing material used on our butterfly textile has been chosen for high temperature resistance.

FABRIC SPECIFICATION

Fabric	Fabric Width (Meters)	Light loss (stops)
Black Commando (solid)	2m	100%
Black Single Net	7.32m	0.7
White Single Net	7.32m	0.5
Grifolyn Black	3.6m	100%
Grifolyn Black / White	3.6m	100%
Grifolyn White	3.6m	100%
Soft Diffuser	1.5m	2.5
Soft Diffuser	1.5m	1.8
White Block	1.1m	100%
Silver / White	1.5m	1.4
Gold / White	1.5m	100%
Sunfire / Silver	1.5m	100%
Muslin Bleached	3m	100%
Muslin Unbleached	3m	100%

Fabric	Fabric Width (Meters)	Light loss (stops)	Scrims color code
Cromakey Blue	1.3m	100%	
Cromakey Green	1.3m	100%	
Sunfire / White	1.5m	100%	
Silver / Gold	1.1m	100%	
Silk (artificial)	1.5m	1.6	Yellow
Silk 1/4 Stop	2.95m	0.8	Blue
China Silk	1.36m	1.2	Purple
Black Single (scrims)	7.32m	0.8	Green
Black Double (scrims)	7.32m	1.5	Red
Black Triple (scrims)	7.32m	2.9	Black
White Single (scrims)	7.32m	0.7	White
White Double (scrims)	7.32m	1	Grey
White Triple (scrims)	7.32m	1.6	Brown



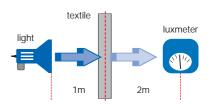
Fabric swatch book. Code 1999.

FABRIC WIDTH SEAM

The measures in the column show the maximum width of different fabrics used for our butterfly textile system; you can calculate how many seams the butterfly textile has, depending on the type and size chosen. For example, the Black Commando $20 \times 20 \ (600 \times 600 cm)$, with a fabric width of 2m, has 2 seams, whereas the Black Single of the same size has no seams.

LIGHT LOSS

The chart shows the light loss of an incandescent light source. The main light reading is $32^{-9}/_{10}$ F Stop. The light loss has been calculated positioning the luxmeter at 2m from the light source and the butterfly textile halfway between them.



TEXTILES ROLLS

1950BL	Fabric roll 10m x 2m Black Solid
1950WB	Fabric roll 10m x 1.1m White Solid
I950BSN	Fabric roll 10m x 7.32m Black Single Net
1950WSN	Fabric roll 10m x 9.15m White Single Net
1950K	Fabric roll 10m x 1.5m Silk
I950K4	Fabric roll 10m x 2.95m 1/4 Stop Silk
1950CK	Fabric roll 10m x 1.36m China Silk
1950SD	Fabric roll 10m x 1.5m Soft Diffuser
1950SDL	Fabric roll 10m x 1.5m Soft Diffuser Light
1950MB	Fabric roll 7m x 3m Muslin Bleached
1950MU	Fabric roll 7m x 3m Muslin Unbleached
I950GBW	Fabric roll 10m x 3.55m Griffolyn Black/White
1950SW	Fabric roll 10m x 1.5m Silver/White
1950WG	Fabric roll 10m x 1.5m Gold/White
1950SUS	Fabric roll 10m x 1.5m Sunfire/Silver
I950CKB	Fabric roll 10m x 1.3m Cromakey Blue
I950CKG	Fabric roll 10m x 1.3m Cromakey Green



AVENGER


OVAL REFLECTORS

Fabric	Size (Feet)	20 x 15	37 x 28	48 x 35	73 x 48
	Size (cm)	50 x 38	95 x 70	120 x 90	185 x 120
Translucent		I 2007	I 3807	I 4807	I 6207
Sunfire / White		I 2008	I 3808	I 4808	I 6208
Silver / White		I 2031	I 3831	I 4831	I 6231
Silver / Gold		I 2034	I 3834	I 4834	I 6234
Gold / White		I 2041	I 3841	I 4841	I 6241


Bags for oval reflectors I 2000BAG I 3800BAG I 4800BAG I 7200BAG







Our family of Avenger clamps stands out for supporting heavy loads and for clamping any kind of prop, be it a square or round section pipe (up to 78mm diameter), or IPE bar (up to IPE160). For that reason, the various models are made of aluminum castings or by extruded aluminum, so that they can ensure high mechanical performance, well suited for the required use. Avenger clamps also feature neat clamping solutions, in order to provide easy operation and quick locking. Our range of clamps is backed up by a wide choice of accessories.



A convenient method of suspending luminaires from above for unobstructed floor areas.

Avenger telescopic hangers are renowned for their strength and versatility. Available with either a stirrup or universal head, all hangers come with a safety pin to prevent the riser from slipping.

TELESCOPIC HANGER WITH **UNIVERSAL HEAD C825**









Type 34

Max Load with 16mm spigot 10kg Max Load with 28mm socket 40kg

AVENGER

LONG TELESCOPIC HANGER WITH UNIVERSAL HEAD C827 Not illustrated











Max Load with 16mm spigot 10kg. Max Load with 28mm socket 40kg

AVENGER



TELESCOPIC HANGER WITH STIRRUP C820











Luminaire attachment - Stirrup Ø 40mm.

AVENGER

LONG TELESCOPIC HANGER WITH STIRRUP C822 Not illustrated









Luminaire attachment - Stirrup Ø 40mm.

AVENGER



TELESCOPIC HANGER WITH UNIVERSAL HEAD C888UH











Max Load with 16mm spigot 10kg. Max Load with 28mm socket 40kg

AVENGER



TELESCOPIC HANGER WITH STIRRUP C888ST









Luminaire attachment - Stirrup Ø 40mm.



Manfrotto Pipe Clamps are made from in aluminium alloy or rugged gravity cast aluminium for extra strength.

Clamping range encompasses pipes from 28mm to 78mm diameter.



SWIVELLING "C" CLAMP WITH M12 SCREW C151



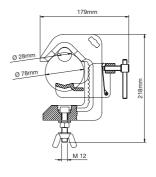




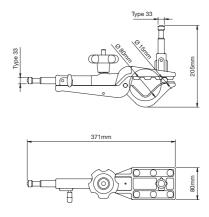


Works on diameters from 28mm to 78mm.









SQUARE CLAMP WITH 16MM PIN C720



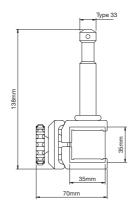


0,24kg Type 33

Fits square pipe 35mm x 35mm.

AVENGER





SQUARE CLAMP WITH 16MM RECEIVER C700



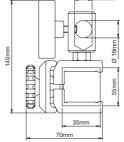


0,30kg Type 1

Fits square pipe 35mm x 35mm.

AVENGER





Ø 16mm

BARREL CLAMP C350N







0,8kg 100/300kg* 17mm/28mm

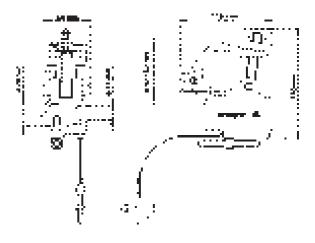
Works on diameters from 42mm to 52mm.

* 100kg on 16mm attachment. 300kg on 28mm attachment.

AVENGER







BARREL CLAMP WITH KNOB C350NK Not illustrated

Same as C350N but with knob.

AVENGER

GRID CLAMP C300









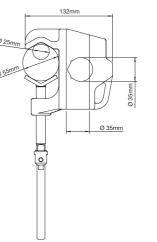
1,1kg 50/30kg* 35mm

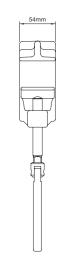
Works on diameters from 25mm to 55mm.

* 50kg on vertical position. 30kg on horizontal position.









BABY PIPE CLAMP WITH 16MM STUD C210







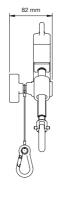


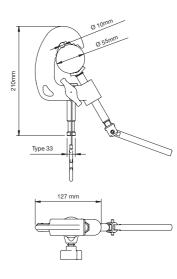
0,62kg 100kg Type 33

Works on diameters from 10mm to 55mm.

AVENGER







JUNIOR PIPE CLAMP WITH 28MM SOCKET C100







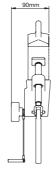


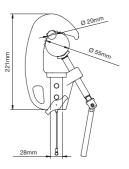
1,13kg 250kg 28mm

Works on diameters from 20mm to 55mm.

AVENGER









SUPER CLAMP C1575B





15kg 0,45kg

Ideal clamp for Cine, Broadcast or Lighting & Entertainment application. Clamping system achieved via a metal knob ensuring extra solidity. Works on diameters from 13mm to 55mm.

AVENGER











Extra strong version of Super Clamp because of a special manufacturing process named gravity casting, allowing heavier manipulation. Works on diameters from 13mm to 55mm.

AVENGER

SAFETY CABLE C155-01 Not illustrated

Diameter 3,5mm. Length 70cm.

AVENGER

SAFETY CABLE C155-02 Not illustrated

Diameter 5mm. Length 70cm.

AVENGER

SAFETY CABLE C155-03 Not illustrated

Diameter 6mm. Length 100cm.

AVENGER



SAFETY CABLE C155

Diameter 4mm. Length 100cm.

SLIM HOOK CLAMP C356







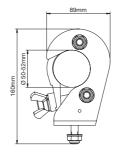
0,8kg

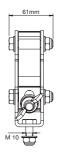
500kg M10x25

A strong, sturdy clamp combining an all steel hook with an aluminium locking jaw. Clamps perfectly on pipes from 50mm to 52mm.

AVENGER

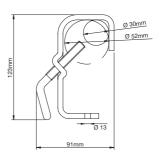






Work on diameters from 30mm to 52mm.

The double locking knob position always provides an optimal grip point.



STAGE CLAMP C280









For multipurpose applications.

AVENGER



STAGE CLAMP WITH **16MM STUD C285**









Supplied with 16mm stud.







The mechanical concept on which we based this new range of clamps allows an incredible speed in locking and unlocking the clamp's jaws.

Fastening the clamp to a pipe or any other support is quick and simple allowing you to position your lighting equipment securely.

The Quick Action line of clamps consists of four models that differ in dimension, load capacity (from 7kg to 100kg) and coupling range (from 5mm to 80mm).

QUICK ACTION JUNIOR CLAMP 28MM BUSHING C337



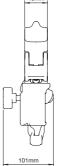


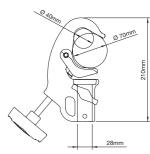


,27kg 100kg 28m

Made in gravity cast aluminium, this clamp is ideal to hang all types of luminaries in TV studios and theaters. Its incredible "coupling range" sets almost no limitations to its capability to clamp to almost all the industry standard pipe diameters. To meet all safety requirements, we have designed a dedicated slot for flexible steel safety cables. Supplied with T-top padded handle to improve grip. Pipe size 40-70mm. PAT. PENDING.







AVENGER



QUICK ACTION BABY CLAMP 16MM PIN C338



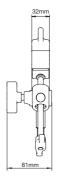


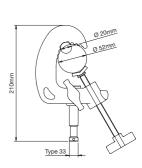


,76kg 50kg Type 3

Very slim and lightweight, this version has been designed for small luminaries, virtually unlimited in application. To meet all safety requirements, we have designed a dedicated slot for flexible steel safety cables. Pipe size 20-52mm. PAT. PENDING.











EYE COUPLER family: safer, easier to use and lighter, with the reliability and high performance that you expect from Manfrotto. The new high-performance EYE COUPLER range has been developed with professional users' needs in mind. Improved safety, full TUV certification, optimised ergonomics and unique design are the key features of new EYE COUPLERS, developed for professionals in entertainment and film industries.

The complete EYE COUPLER range is made up of

LP EYE COUPLERS: industry standard clamp range from 48 to 52 mm

MP EYE COUPLERS: wider clamp range from 42 to 52 mm and special flattened shape of lower jaw MP SLIM EYE COUPLERS: same features as MP coupler, but narrower in profile and lighter in weight











500kg 13mm hole

The base model of LP eye coupler for any customised application.



LP EYE COUPLER WITH 28MM SPIGOT C461







500kg

Supplied with 28mm spigot for TV/broadcast luminaires



LP EYE COUPLER WITH 16MM SPIGOT C462







500kg Type 33

Designed with 16mm spigot suitable for lightweight luminaires.













300kg

Provided with lifting ring for multipurpose use with chains, wires and ropes











500kg M12x27

Supplied with M12 bolt and nut for custom solutions





LP EYE COUPLER W/28MM BUSHING C465







Designed with 28mm bushing suitable for 2K+stirrup luminaires.



LP PARALLEL EYE COUPLER C480





Twin couplers fixed parallel for firm, quick and easy interconnection for truss, bars or pipes





LP 90° FIXED EYE COUPLER C481





Twin couplers fixed at 90° for firm, quick and easy interconnection for truss, bars or pipes.



LP SWIVEL EYE **COUPLER C482**





0,76kg 300kg

Twin couplers free to rotate 360° for firm, quick and easy interconnection for truss, bars or pipes.

AVENGER

CONNECTION KIT FOR LP EYE COUPLER C466

Kit to connect two C460 clamps.

AVENGER







MP EYE COUPLER C4460







0,39kg 500kg 13mm hole

The base model of MP eye coupler for any customised application.

AVENGER



MP EYE COUPLER WITH 16MM TV SPIGOT C4462







Designed with 16mm spigot suitable for lightweight luminaires.

AVENGER



MP EYE COUPLER WITH M12 BOLT PLUS NUT C4464







0,43kg 500kg M12x27

Supplied with M12 bolt and nut for custom solutions.

AVENGER





MP EYE COUPLER WITH 28MM SPIGOT C4461









Supplied with 28mm spigot for TV/broadcast luminaires

AVENGER



MP EYE COUPLER WITH **LIFTING RING C4463**







Provided with lifting ring for multipurpose use with chains, wires and ropes.

AVENGER











Designed with 28mm bushing suitable for 2K+ stirrup **luminaires**







MP EYE COUPLER WITH 16MM BUSHING C4469







0,52kg 500kg

Supplied with 16mm spigot for light fixing accessories.

AVENGER



MP TILT & SWIVEL EYE **COUPLER C4470**







300kg Type 35

Provided with 28mm spigot to enable to rig a bar or a frame structure between two stands with 360° spigot rotation and swivel system.

AVENGER



MP SWIVEL EYE **COUPLER C4482**



0,81kg

Twin couplers free to rotate 360° for firm, quick and easy coupling of trusses, bars or pipes

AVENGER



MP EYE COUPLER SWIVEL AND TILT **TRUSS SUPPORT 150-250 C4485**







Min. Lenght - 150mm. Max. Lenght - 250mm. Truss Support Coupler with a tilt/swivel connection to the stand pin. It avoids torsion and mounting problems when lifting a truss using two stands simultaneously.

AVENGER



MP EYE COUPLER SWIVEL AND TILT TRUSS SUPPORT 200-400 C4486 Not illustrated





2,85kg Type 35

Min. Lenght - 200mm. Max. Lenght - 400mm.

AVENGER

MP SLIM EYE COUPLER C4560









0,26kg 300kg 13mm hole

The base model of MP slimlight version eye coupler.















300kg M12x27mm

Supplied with M12 bolt and nut for custom solutions.

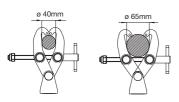




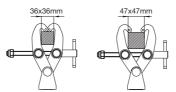
The Grab Clamp is flexible and fast to use thanks to its pincer jaw design and rapid locking and release mechanism.

It can be fixed to a wider range of supports than traditional clamps and is suitable for use in TV, video and photographic studios, theatres and rigging structures. The grab clamp will hold all kinds of lights, scenery, monitors and much more besides.

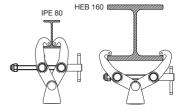
The grab clamp has been designed to be mounted on a wide range of beams, pipes and bars, whether round, square or rectangular in section. It needs no adapter - just open and clamp it.



Clamp Range: 40mm to 65mm



Clamp Range: 36mm to 47mm



Clamp Range: IPE 80 to IPE 160 HEB 80 to HEB 160

GRAB CLAMP C339









12,5mm Hole

Supplied without attachment, but with a 12.5mm hole for custom fixings.





GRAB CLAMP WITH 28MM TV SPIGOT C339JS







Supplied with 28mm spigot.

AVENGER



GRAB CLAMP WITH 16MM BUSHING C339BB







50kg 1,35kg 16mm

Comes with 16mm bushing complete with push button for extra-safe attachment.

AVENGER



GRAB CLAMP WITH LIFTING EYE C339LE







150kg 1,4kg

Complete with standard lifting eye for chain or rope fixture.



GRAB CLAMP WITH UNIVERSAL HEAD C339UH









1,95kg 28mm

Provided with a universal fixed (non-rotating) head.

AVENGER



GRAB CLAMP WITH SPINNING PULLEY C339SP







150kg 1,65kg

Fitted with a 100mm diameter pulley to offer a quick and robust hanging point for TV and theatre sceneries.





Boom arms allow you to position your lights in the most difficult positions.

Strong steel counterweighted for smoothness of operation and stability.

EXTENSION ARM WITH SWIVEL PIN D570 ³





Type 33

Arm Length: 91cm 16mm female stand attachment.

AVENGER







3,6kg Type 33

Min extension 117cm-Max load 30kg. Max extension 212cm-Max load 7kg. 16mm female stand attachment.

AVENGER



JUNIOR BOOM ARM D650





14,8kg

Min extension 163cm-Max load 40kg. Max extension 300cm-Max load 10kg. 28mm male stand attachment.











G-PESO 022



L-PESO 023 Not illustrated







BABY TRIPLE HEADER 5 X 16MM PIN & 16MM SOCKET F900



Length: 650mm

AVENGER



JUNIOR ADJUSTABLE SIDE **ARM-28MM SOCKET F200**



2,1kg

Length: 41cm



COLUMN ARM F1200













Length: 51cm

AVENGER



BABY OFFSET ARM/TWIN 16MM PIN & 16MM SOCKET F600



0,7kg

Length: 38cm

AVENGER



BABY SIDE ARM TWIN 16MM PIN F700



Length: 38cm





JUNIOR OFFSET ARM-28MM PIN & 28MM SOCKET F100



Length: 50cm

AVENGER



FIXED BABY SIDE ARM C330







20kg Type 33

Clamps on diameters from 48mm to 52mm. Length: 44cm.

AVENGER



SNAP IN ARTICULATED ARM D301





0,63kg 0,35kg

Length: 78cm.

AVENGER

ARTICULATED ARM WITH HEXAGONAL END D306 Not illustrated

Similar to the D301 but with a hexagonal attachment at one end and a 16mm pin at the other.

AVENGER



MINI-FLEX ARM D310



0,09k

Flexible arm, Ø 10mm. Length: 11cm. Attachment bushing and stud 6mm diam.





FIXED JUNIOR SIDE ARM C335







Clamps on diameters from 48mm to 52mm. Length: 47cm.



ARTICULATED ARM WITH SPRING CLAMP D300





0,85kg 0,25kg

Length: 91cm.

AVENGER



MAXI-FLEX ARM D315



0.16k

Flexible arm, Ø 15mm. Length: 12,5cm. Attachment bushing and stud 10mm diam.





When you need to hold a light, panel or accessory but the available surface is flat as a mirror, with no way to clamp to it, we still provide a solution: a complete system of plates equipped with standard pins and bushings or a suction pump cup for stunning bonds to glass surfaces.

Contents	Page
Pump Cup	186
Wall Plates	187





BABY PLATE WITH 90° PIN F809



0,65kg



When a light stand or a clamp cannot be used to support fixtures, this baby plate with a right angle can be mounted on the wall.







JUNIOR WALL PLATE F300





A wall plate with a junior receiver to mount larger fixtures.

AVENGER



BABY PLATE WITH 16MM SWIVEL SPIGOT F810



0,8kg



Type 33

Unique to the Avenger line, this baby plate allows fixtures to be fine-tuned with the built in swiveling baby pin.

AVENGER

3" BABY WALL PLATE F800



0,4kg





AVENGER

Length: 3".

BABY PLATE "T" PIN F815





Height: 38cm.

AVENGER



6" BABY WALL PLATE F805



0,72kg



Baby plates allow for the quick mounting of fixtures in places where light stands and clamps cannot be used. Length: 6".

AVENGER

9" BABY WALL PLATE F808



0,85kg



16mm

Baby plates allow for the quick mounting of fixtures in places where light stands and clamps cannot be used. Length: 9".










All Manfrotto products provide for a high level of customization, thanks to a wide range of accessories like wheels, swivelling joints and adapters that can accept any lighting fixture, in order to match any requirement.

Contents

CABLE CLIPS
CABLE GRIPS
WHEELS
16MM FEMALE ADAPTERS
16MM MALE ADAPTERS
28MM MALE ADAPTERS
SPECIAL ADAPTERS
SUPER CLAMP ADAPTERS
SWIVELLING ADAPTERS



LARGE CABLE CLIP 093



Clamps on Ø: 28mm to 40mm. Allen key not supplied. Set of four.



CABLE CLIP 206



0,02kg

Clamps on Ø: 25mm to 28mm. Allen key not supplied. Set of four.



SMALL CABLE CLIP 064



0,02kg

Clamps on Ø: 18mm to 26mm. Allen key not supplied. Set of four.



MINI CLIP 178



0,02kg

Set of four clips for maximum thickness of 6mm.



ADJUSTABLE MINI CLIP 201



0,03kg

Mini clip to hold light panels from 0mm to 12.5mm thickness. Adjustable from: 0mm to 12.5mm. Set of four clips.



CABLE GRIPS 371

Set of ten Cable Grips.
Self-gripping double-sided velcro strips for wrapping and storing cables of any type and length. Cable Grip is fast, sure, reusable, and dirt-resistant.

Available in the following sizes and colours:

COLOURS: Black (B), Red (R), Yellow (Y), Blue (BL) and White (W)



2.5 x 15 (2515)4.0 x 40 (4040)2.5 x 25 (2525)4.0 x 60 (4060)

2.5 x 40 (2540)4.0 x 90 (4090) (Set of 5 Cable Grips.)

Order code

To order, combine product code, colour code and size code. For example: 371B - 4060 Black Cable Grip 4,0 x 60 cm.



STAND HOLDER 027



2,8kg

Holder for 8 light stands

Width: 115cm.

Distance between fixing holes: 64.4cm.

Depth: 19cm.



CASTER WHEEL SET 017





0,45kg

Caster wheel set for stands with legs Ø: 19mm. Set of three.

CASTER WHEEL SET 018





Caster wheel set for stands with legs Ø: 22mm. Set of three.



WHEEL SET 104





Ø: 75mm with brakes and M10 attachment. Set of three.



WHEEL SET 110





Ø: 75mm with brakes and adapter for legs Ø: 22mm. Set of three.



WHEEL SET 109





1,43kg 60kg

Ø: 80mm without brakes and adapter for legs Ø: 22mm. Set of three.



WHEEL SET 103





60kg

Ø: 80mm without brakes. with M10 attachment. Set of three



WHEEL SET 104G





Ø: 100mm with brakes and M10 attachment.

Set of three.



WHEEL SET 110G





100kg

Ø: 100mm with brakes and adapter for legs Ø: 22mm. Set of three





WHEELS FOR SUPER **WIND UP 251**





4,5kg 100kg

Ø: 125mm with brakes Set of three.



BRAKED WHEEL A9000 B





3,3kg 90kg

Ø: 100mm for 25 x 25mm square legs. Set of three





WHEELS FOR SUPER **WIND UP 374**





Ø: 160mm with brakes. Set of three.

WHEELS FOR WIND UP 374-10 Not illustrated





300ka

Ø: 160mm with brakes and M10 attachment. Set of three.

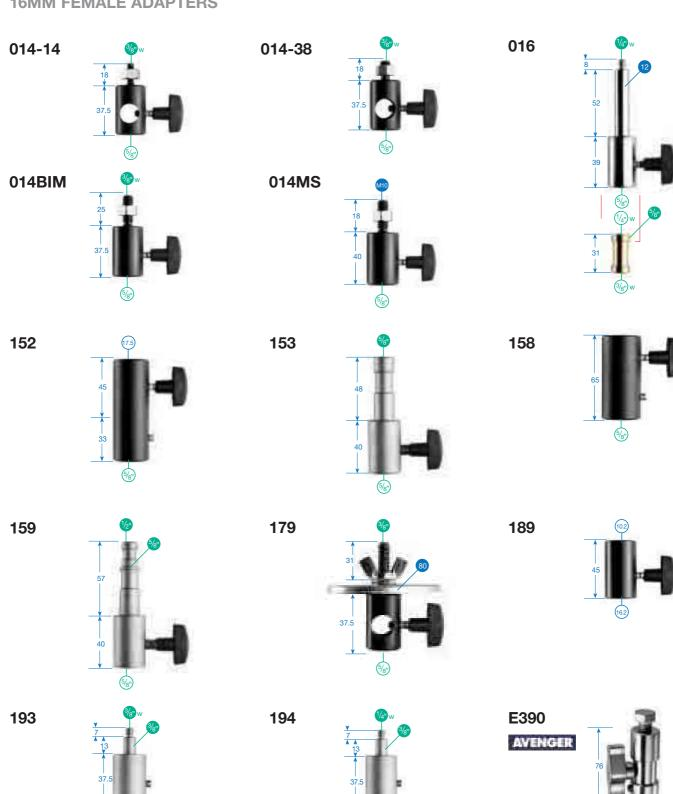
All measurements shown are metric unless otherwise stated.

Indicates an external thread or stud diameter MetricImperial

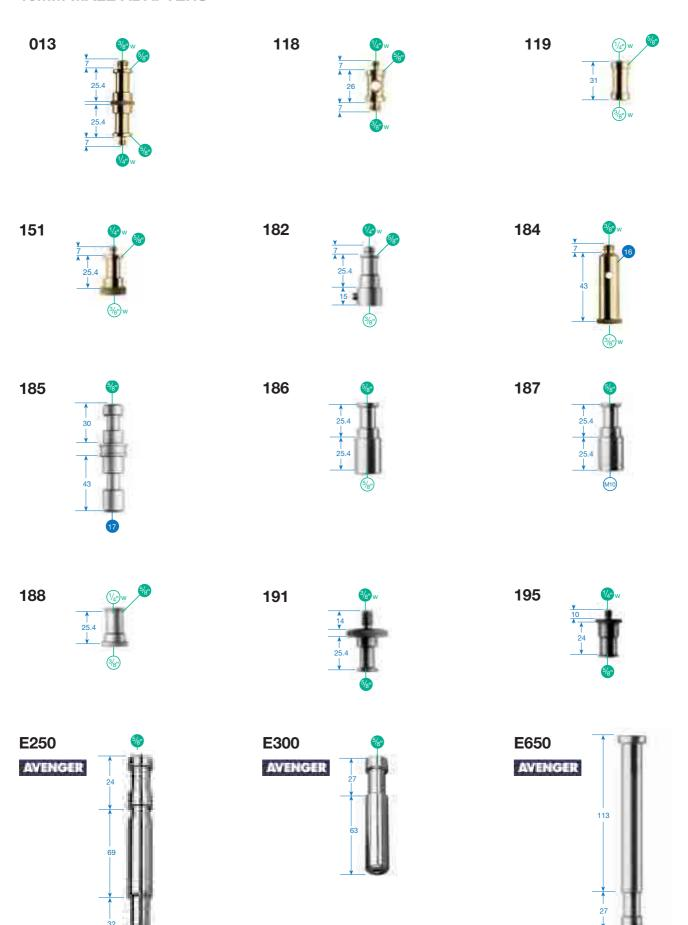
(¼) Indicates an internal thread or socket diameter MetricImperial


W : Whitworth thread

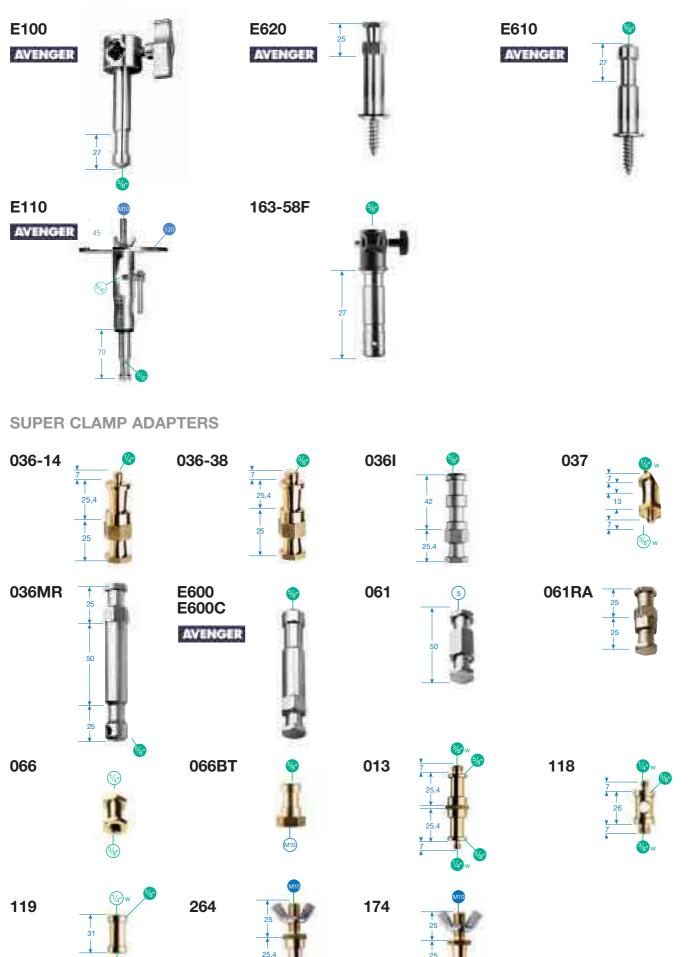
16MM FEMALE ADAPTERS



16MM MALE ADAPTERS







SWIVELLING ADAPTERS



F820RH AVENGER



F825 AVENGER



F825RH AVENGER



F825TH

AVENGER

F830 AVENGER







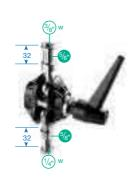
F830TH AVENGER



155



155BKL



026



This type number refers to the spigot and socket variants shown in product specifications.

STAND ATTACHMENTS



Art N°	Description	Page	Art N°	Description	Pag
001B 003B	BLACK NANO STAND BACKLITE BASE	<u>11</u>	088 088LBP	SPECIAL ADAPTER SPECIAL ADAPTER	19- 19-
003M	MINI BACKLITE BASE MALE ATTACHMENT	11	088LBP	EXPAN CHAIN - 1M LONG, BLACK	8
003MF	MINI BACKLITE BASE FEMALE ATTACHMENT	11	091FLB	EXPAN CHAIN - 3M LONG, BLACK	8
004B	BLACK MASTER STAND	14	091FLG	EXPAN CHAIN - 3M LONG, GREY	8
004BAC	MASTER STAND BLACK RANKER STAND	14	091FLR	EXPAN CHAIN - 3M LONG, RED	8
005B 007BSU	SENIOR STAND	13 23	091G 091MCB	EXPAN CHAIN - 1M LONG, GREY EXPAN BLACK METALLIC CHAIN	8
007BU	ALU BLACK SENIOR STAND	23	091MCG	EXPAN GREY METALLIC CHAIN	8
007BUAC	BLACK AIR CUSHIONED ALU SENIOR STAND	23	091MCR	EXPAN RED METALLIC CHAIN	8
007CSU 007XU	SENIOR STAND SENIOR STAND	24	091R	EXPAN CHAIN - 1M LONG, RED LARGE CABLE CLIP	19
007XU 008BSU	BLACK CINE STAND	21	093 094	CHAIN WEIGHT	8
008BU	ALU-CINE BLACK STAND	21	098B	BLACK WALL BOOM (STAND NOT INCLUDED)	6
008CSU	CINE STAND	22	098SHB	BLACK SHORT WALL BOOM (STAND NOT INCLUDED)	6
008XU 012B	CINE STAND BLACK BACKLITE STAND	22 11	099B 103	BLACK BABY STAND EXTENSION WHEEL SET	1 107-19
013	ADAPTER SPIGOT	51-92-193-195	104	WHEEL SET	107-19
014-14	16MM FEMALE ADAPTER	192	104G	WHEEL SET	107-19
014-38	16MM FEMALE ADAPTER	192	109	WHEEL SET	19
014BIM 014MS	16MM FEMALE ADAPTER	192 192	110 110G	WHEEL SET WHEEL SET	
014IVIS 015	16MM FEMALE ADAPTER SPECIAL ADAPTER	194	111BSU	BLACK TALL STAND	2
016	16MM FEMALE ADAPTER	192	111CSU	TALL STAND	2
017	CASTER WHEEL SET	191	118	SHORT 16MM SPIGOT WITH 1/4"+3/8" SCREW	51-193-19
018	CASTER WHEEL SET	191	119 100B	ADAPTER SPIGOT 1/4"F+3/8"F THREADS	51-193-19
019 019-14	SPECIAL ADAPTER SPECIAL ADAPTER	194 194	122B 123	BLACK POLE FOR BACKLITE STAND PIVOTING BOOM CLAMP	15-4
022	G-PESO	66-181	124	PIVOTING BOOM CLAMP	6
023	L-PESO	66-181	126BSU	HEAVY DUTY STAND	2
024B 025BS	BLACK LIGHT BOOM (STAND NOT INCLUDED) BLACK SUPERBOOM (STAND INCLUDED)	64	126BSUAC 126CSU	HEAVY DUTY STAND AIR CUSHIONED HEAVY DUTY STAND	2
025BSL	BLACK SUPERBOOM (STAND NOT INCLUDED)	62	126CSUAC	HEAVY DUTY STAND HEAVY DUTY STAND AIR CUSHIONED	2
025TM	SUPER BOOM WITH COLUMN STAND	64	126MBUAC	BLACK LE LEVELLING LEG STAND AIR CUSHIONED	4
026	SWIVELLING ADAPTER	196	133	EXTENSION BAR	51-5
027 032BASE	STAND HOLDER AUTOPOLE®	190 70	133B 135	BLACK EXTENSION BAR LIGHTING GANTRY BAR	51-5 5
032BBASE	BLACK AUTOPOLE®	70	135B	BLACK LIGHTING GANTRY BAR	5
032	BASE AUTOPOLE® BASE	72	142ABS	BLACK STAND EXTENSION	2
032B	BASE BLACK AUTOPOLE® BASE	72	142ACS	STAND EXTENSION	2
032PC 032SPL	AUTOPOLE® PROTECTION CAPS AUTOPOLE® SPIRIT LEVEL	73 73	142B 142CS	BLACK ALU STAND EXTENSION STAND EXTENSION	2
033	EXTENSION TUBE	73	142CSSH	SHORT STAND EXTENSION	2
033B	BLACK EXTENSION TUBE	73	142SHB	BLACK ALU SHORT STAND EXTENSION	2
034	EXTENSION TUBE	73	143	MAGIC ARM KIT	5
034B 035	BLACK EXTENSION TUBE SUPER CLAMP	73 48	143A 143BKT	MAGIC ARM WITH CAMERA BRACKET CAMERA/UMBRELLA BRACKET	49-5
035WDG	SUPER CLAMP WEDGES	50	143F	FORK	
035X	SUPER CLAMP STAINLESS	48	143FD	DOUBLE FIXED FORK	15
036-14	LIGHTING STUD 1/4"	51-195	143FV	DOUBLE HINGED FORK	15
036-38 036I	LIGHTING STUD 3/8" LIGHT STUD	51-195 51-195	143N 146B	MAGIC ARM ALU BLACK ALU HIGH STAND EXTENSION	49-5
036MR	LIGHT STUD MR	51-195	146CS	HIGH STAND EXTENSION	2
037	CAMERA STUD	51-195	148KN	SPECIAL ADAPTER - SET OF 5	19
038	DOUBLE SUPER CLAMP	48	149	SPECIAL ADAPTER	19
039 040	"U" HOOKS NARROW "U"HOOKS	50 50	151 152	16MM MALE ADAPTER 16MM FEMALE ADAPTER	19. 19.
041	"L" BRACKETS	50-58	153	16MM FEMALE ADAPTER	19.
042	EXTENSION ARM	50-58	154	MICROPHONE SUPPORT	5
043	SKY HOOK	46	154B	BLACK MICROPHONE SUPPORT	5
043R 044	SKY HOOK B/P CLAMPS	46 79	155 155BKL	TILT TOP HEAD TILT TOP HEAD	49-19 49-19
045	B/P TRIPLE HOOKS	79	156BLB	BLACK LOW MINI PRO STAND	49-19
045-6	B/P HOOKS	79	158	16MM FEMALE ADAPTER	92-19
046	EXPAN WITH METAL CHAIN	78	159	16MM FEMALE ADAPTER	19.
046MC 047-2	EXPAN WITH METAL CHAIN ALU-CORE	78 80	163-10 163-12	28MM MALE ADAPTER 28MM MALE ADAPTER	
047-2 047-3	ALU-CORE ALU-CORE	80	163-38	28MM MALE ADAPTER	19
049B	BLACK QUICK LOCK COMPACT STAND	12	163-58F	SPECIAL ADAPTER	19
050B	BLACK QUICK LOCK STAND	14	169	FIVE SOCKET BRACKET	5
051NB 052B	BLACK MINI COMPACT STAND BLACK COMPACT STAND	12 13	170 170B	MINI POLE BLACK MINI POLE	7
059	B/P SINGLE HOOKS	50-79	170BASE	MINI POLE BASE	7
059WM	B/P SINGLE HOOKS	79	170BBASE	BLACK MINI POLE BASE	7
061 064 D.A	JOINING STUD	51-195	171	MINI CLAMP	4 10
061RA 062-2	JOINING STUD RA B/P COUNTERWEIGHT	51-195 80	172 173B	MINI COUNTER WEIGHT BLACK MINI BOOM	66-18
064	SMALL CABLE CLIP	190	173HOB	BLACK LONG MINI BOOM	6
066	DOUBLE FEMALE THREAD STUD	51-195	174	HEXAGONAL 16MM LIGHTING STUD M10	51-19
066BT	STUD FOR STIRRUP	51-195	175	SPRING CLAMP WITH FLACH SHOP	4
070BU 070CSU	ALU BLACK FOLLOW SPOT STAND FOLLOW SPOT STAND	21 21	175F 176	SPRING CLAMP WITH FLASH SHOE MINI "U"HOOKS	5
076	AUTOPOLE®	70	177	MINI B/P SINGLE HOOKS	50-7
076B	BLACK AUTOPOLE®	70	178	MINI CLIP	19
077 077D	AUTOPOLE®	70	179	16MM FEMALE ADAPTER	19.
077B 083NW	BLACK AUTOPOLE® 2 SCT WIND-UP STAND	70 35	182 184	16MM MALE ADAPTER 16MM MALE ADAPTER	19 19
083NWLB	2 SCT WIND-UP STAND 2 SCT LOW BASE WIND-UP STAND	35	185	16MM MALE ADAPTER	19
085BS	BLACK LIGHT BOOM 35 (STAND INCLUDED)	63	186	16MM MALE ADAPTER	19
00000	BLACK LIGHT BOOM 35 (STAND NOT INCLUDED)	62	187	16MM MALE ADAPTER	19
085BSL					
085BSL 087NW	WIND-UP STAND	36 35	188	16MM MALE ADAPTER 16MM FEMALE ADAPTER	19
085BSL		36 35 36	188 189 191	16MM MALE ADAPTER 16MM FEMALE ADAPTER 16MM MALE ADAPTER	19 19 19

Art N°	Description	Page	Art N°	Description	Page
194	16MM FEMALE ADAPTER	192	611-12	STAND TOP M12	42
195	16MM MALE ADAPTER	193	612	CABINET FITTINGS	43
196	MINI ARTICULATED ARM WITH CAMERA BRACKET	49	613	T BAR	59
196A	MINI ARTICULATED ARM	49	613PAR	T BAR	59
196AB-2	2 SECTION SINGLE ARTICULATED ARM	56	614	T BAR	59
196AB-3	3 SECTION SINGLE ARTICULATED ARM	56	615	T BAR	59
196AC 196B-2	MICRO CLAMP 2 SECTION SINGLE ARTICULATED ARM WITH CAMERA ATTACHMENT	47 56	616-10 616-12	PAN SPIGOT M10 PAN SPIGOT M12	42
196B-3	3 SECTION SINGLE ARTICULATED ARM WITH CAMERA ATTACHMENT	56	617	28MM ADAPTER	42
196BASE	BASE FOR ARTICULATED ARM	55	618	SPEAKER ADAPTER FOR 28MM BUSHING	43
201	ADJUSTABLE MINI CLIP	190	619	SPEAKER ADAPTER FOR STAND	43
203	MINI EXTENSION ARM	50-58	620-10	28MM MALE ADAPTER	194
204	MINI "L" BRACKETS	50-58	620-12	28MM MALE ADAPTER	194
206	CABLE CLIP	190	622B	BLACK ALU MICROPHONE STAND	39
209B 220	TABLE TOP TRIPOD STILL LIFE TABLE	39 102	622CS 623	STEEL MICROPHONE STAND LE 16MM ADAPTER	39 43
220B	BLACK STILL LIFE TABLE	102	624	TILTING SPEAKER ADAPTER	43
220PSL	STILL LIFE TABLE WITHOUT COVER	102	635	QUICK ACTION SUPER CLAMP	48
220PSLB	BLACK STILL LIFE TABLE WITHOUT COVER	102	649	QUICK RELEASE CLAMP	47
220PX	PERSPEX COVER FOR STILL LIFE TABLE	102	697	SAFETY COLLAR	28
231ARM	SLIDING SUPPORT ARM	108	698	SAFETY COLLAR	28-43
231B	ALU COLUMN STAND	31	699	SAFETY COLLAR	28
231CS 233B	COLUMN STAND CAMERA FLASH ARM	31 55	850 850EU	BACKGROUND ROLL SUPPORTING SPIGOTS MAIN POWER CABLE - EUROPEAN	76 77
237	FLEX ARM	49-55	850UNIV	MAIN POWER CABLE MAIN POWER CABLE	77
237HD	FLEX ARM HEAVY DUTY	49-55	850US	MAIN POWER CABLE - USA	77
241	PUMP CUP WITH 16MM SWIVEL SOCKET	59	851	CONTROL BOX - 110V	76
241S	PUMP CUP WITH 16MM SOCKET	59	851K-4	MOTORIZED EXPAN KIT	77
244	VARIABLE FRICTION ARM WITH CAMERA BRACKET	49-54	852	CONTROL BOX - 220V	76
244N	VARIABLE FRICTION ARM	49-54	852K-4	MOTORIZED EXPAN KIT	77
251 254B	WHEELS FOR SUPER WIND UP REACK AUTOROOM (STAND NOT INCLUDED)	191	854-10 854-4	HOLDER FOR 10 BACKGROUNDS	77
254B 256BUAC	BLACK AUTOBOOM (STAND NOT INCLUDED) BLACK SELF LOCK STAND	64 22	854-4 854-6	HOLDER FOR 4 BACKGROUNDS HOLDER FOR 6 BACKGROUNDS	77
256MBUAC	BLACK SELF LOCK STAND BLACK LE SELF LOCK STAND AIR CUSHIONED	40	A004MT		119
256UAC-3	HIGH SELF LOCK STAND	23	A005MT		118
264	ROUNDED 16MM LIGHTING STUD M10	51-195	A100 AVENUE	HIGH COMBO STAND	127
269BU	BLACK SUPER ALU STAND	26		BLACK ALU-COMBO STAND	127
269HDBU	BLACK HIGH SUPER ALU STAND	27		COMBO STAND	126
270BSU	SUPER STEEL STAND	26		BLACK ALU-COMBO STAND	126
270CSU 271	SUPER STEEL STAND PANEL CLAMP	27 47		LOW COMBO STAND MINI LOW COMBO STAND	125 125
272B	TELESCOPIC POLE	81		BLACK LOW ALU COMBO STAND	125
275	MINI SPRING CLAMP	46		MINI LOW COMBO	125
297BBASE	BRAKE BASE LARGE	33	A205S	40" CENTURY STAND BLACK	146
297CS	STEEL STUDIO STAND	31		40" CENTURY STAND	146
297FBASE	FOOT BASE LARGE	33		BLACK CHROME 40" CENTURY STAND BLACK	146
298B	BLACK ALU-STUDIO STAND	32		17MM FEMALE ATTACH, 40" CENTURY STAND BLACK	146
299B 299BBASE	BLACK BABY STUDIO STAND BRAKE BASE SMALL	32 33		1 17MM FEMALE ATTACH. 40" CENTURY STAND 1 BLACK CHROME 17MM FEMALE ATTACH. 40" CENTURY STAND BLACK	146 146
299FBASE	FOOT BASE SMALL	33		1 60" CENTURY STAND	146
305B	BLACK MINI STACKER STAND	17		60" CENTURY STAND BLACK	146
306B	BLACK STACKER STAND	17		BLACK CHROME 60" CENTURY STAND	146
307B	BLACK MAXI STACKER STAND	17		17MM FEMALE ATTACH. 60" CENTURY STAND	146
314B	SET STANDS KIT	81		17MM FEMALE ATTACH. 60" CENTURY STAND BLACK	146
317-6 320	WINCHER STAND MINI STILL LIFE TABLE	143 103		BLACK CHROME 17MM FEMALE ATTACH. 60" CENTURY STAND 40" SLIDING LEG CENTURY STAND	146 147
320B	BLACK MINI STILL LIFE TABLE	103		40 SLIDING LEG CENTURY STAND 40" SLIDING LEG CENTURY STAND BLACK	147
320PSL	MINI STILL LIFE TABLE WITHOUT COVER	103		BLACK CHROME 40" SLIDING LEG CENTURY STAND	147
320PSLB	BLACK MINI STILL LIFE TABLE WITHOUT COVER	103		1 17MM FEMALE ATTACH. 40" SLIDING LEG CENTURY STAND	147
320PX	PERSPEX COVER FOR MINI STILL LIFE TABLE	103	A215SJB	17MM FEMALE ATTACH. 40" SLIDING LEG CENTURY STAND BLACK	147
332-1.7	MINI AUTOPOLE®	71		BLACK CHROME 17MM FEMALE ATTACH. 40" SLIDING LEG CENTURY STAND	147
332-1.7B	BLACK MINI AUTOPOLE®	71		60" SLIDING LEG CENTURY STAND	147
332-2.7 332-2.7B	MINI AUTOPOLE® BLACK MINI AUTOPOLE®	71 71		60" SLIDING LEG CENTURY STAND BLACK BLACK CHROME 60" SLIDING LEG CENTURY STAND	147 147
332-2.7B 332-3.7	MINI AUTOPOLE®	71		1 17MM FEMALE ATTACH. 60" SLIDING LEG CENTURY STAND	147
332-3.7B	BLACK MINI AUTOPOLE®	71		1 17MM FEMALE ATTACH. 60" SLIDING LEG CENTURY STAND BLACK	147
335AS	ADDITIONAL SOCKET	50	A218SJCB AVENUE	BLACK CHROME 17MM FEMALE ATTACH. 60" SLIDING LEG CENTURY STAND	147
362	POLE OPERATED TELESCOPIC BAR	93		40" DETACHABLE CENTURY STAND BASE	148
371	CABLE GRIPS	190		40" DETACHABLE CENTURY STAND BLACK BASE	148
374	WHEELS FOR SUPER WIND UP WHEELS FOR SUPER WIND UP	191		BLACK CHROME 40" DETACHABLE CENTURY STAND BASE	148
374-10 375	MULTICLIP	191 46		1 17MM FEMALE ATTACH. 40" DETACHABLE CENTURY STAND BASE 1 17MM FEMALE ATTACH. 40" DETACHABLE CENTURY STAND BLACK BASE	148 148
387XU	SUPER WIND-UP STAINLESS STEEL STAND	37		BLACK CHROME 17MM FEMALE ATTACH. 40" DETACHABLE CENTURY STAND BASE	148
396AB-2	2 SECTION DOUBLE ARTICULATED ARM	57		60" DETACHABLE CENTURY STAND BASE	148
396AB-3	3 SECTION DOUBLE ARTICULATED ARM	57	A228SB	60" DETACHABLE CENTURY STAND BLACK BASE	148
396B-2	2 SECTION DOUBLE ARTICULATED ARM WITH CAMERA ATTACHMENT	57		BLACK CHROME 60" DETACHABLE CENTURY STAND BASE	148
396B-3	3 SECTION DOUBLE ARTICULATED ARM WITH CAMERA ATTACHMENT	57		17MM FEMALE ATTACH, 60" DETACHABLE CENTURY STAND BASE	148
420B 420CSU	BLACK COMBI-BOOM STAND (WITH SANDBAG) COMBI-BOOM STAND HD	19 19		1 17MM FEMALE ATTACH. 60" DETACHABLE CENTURY STAND BLACK BASE 1 BLACK CHROME 17MM FEMALE ATTACH. 60" DETACHABLE CENTURY STAND BASE	148 148
420CSUNS	COMBI-BOOM STAND HD (WITHOUT SANDBAG)	19		30" CENTURY STAND	146
420NSB	BLACK COMBI-BOOM STAND (WITHOUT SANDBAG)	19		30" CENTURY STAND BLACK	146
425B	MEGA BOOM (STAND NOT INCLUDED)	62	A235SCB AVENUE	BLACK CHROME 30" CENTURY STAND	146
428-2.5	OPERATING POLE	91		1 17MM FEMALE ATTACH. 30" CENTURY STAND	146
428-4.0	OPERATING POLE	91		17MM FEMALE ATTACH. 30" CENTURY STAND BLACK	146
428-7.5	OPERATING POLE	91		BLACK CHROME 17MM FEMALE ATTACH. 30" CENTURY STAND	146
432-1.7 432-1.7B	AUTOPOLE2® BLACK AUTOPOLE2®	71 71		30" SLIDING LEG CENTURY STAND 30" SLIDING LEG CENTURY STAND BLACK	147 147
432-1.76	AUTOPOLE2®	71		BLACK CHROME 30" SLIDING LEG CENTURY STAND	147
432-2.7B	BLACK AUTOPOLE2®	71		1 17MM FEMALE ATTACH. 30" SLIDING LEG CENTURY STAND	147
432-3.7	AUTOPOLE2®	71		17MM FEMALE ATTACH. 30" SLIDING LEG CENTURY STAND BLACK	147
432-3.7B	BLACK AUTOPOLE2®	71		BLACK CHROME 17MM FEMALE ATTACH. 30" SLIDING LEG CENTURY STAND	147
602BSM	BLACK LE LOW STAND	40		30" DETACHABLE CENTURY STAND BASE	148
604BSM 606BSM	BLACK LE MIDI STAND RI ACK LE MAYI STAND	41		30" DETACHABLE CENTURY STAND BLACK BASE BLACK CHROME 30" DETACHABLE CENTURY STAND BASE	148
606BSM 611-10	BLACK LE MAXI STAND STAND TOP M10	41		I BLACK CHROME 30" DETACHABLE CENTURY STAND BASE I 17MM FEMALE ATTACH. 30" DETACHABLE CENTURY STAND BASE	148 148
311-10	STAND TOT INTO	42	A27130 E	- TOWNS LEWINGE AT INCH. SO DETACHABLE CENTURY STAND DASE	146

Art N°	Description	Page	Art N°		Description	Page
A247SJB AVIING	17MM FEMALE ATTACH. 30" DETACHABLE CENTURY STAND BLACK BASE	148	A700	AVENCER	JUNIOR BOOM STAND	129
	BLACK CHROME 17MM FEMALE ATTACH. 30" DETACHABLE CENTURY STAND BASE	148	A9000		BRAKED WHEEL	191
	■ 20" CENTURY STAND ■ 20" CENTURY STAND BLACK	146 146	A9000B B100		BLACK BRAKED WHEEL STRATO SAFE SHORT BASE STAND WITH BRAKED WHEELS	191 139
A255SCB AVIII	BLACK CHROME 20" CENTURY STAND	146	B105N	AVENCER	STRATO SAFE STAND SHORT BASE WITH BRAKED WHEELS	137
	17MM FEMALE ATTACH, 20" CENTURY STAND	146	B120		SECTION STRATO SAFE STAND WITH BRAKED WHEELS SECTION STRATO SAFE STAND WITH BRAKED WHEELS	138
	■ 17MM FEMALE ATTACH. 20" CENTURY STAND BLACK ■ BLACK CHROME 17MM FEMALE ATTACH. 20" CENTURY STAND	146 146	B130 B140		SECTION STRATO SAFE STAND WITH BRAKED WHEELS SECTION STRATO SAFE STAND WITH BRAKED WHEELS	138 140
	20" SLIDING LEG CENTURY STAND	147	B140XL		FLAT JUMPER STRATO SAFE WITH BRAKED WHEELS	140
	20" SLIDING LEG CENTURY STAND BLACK	147	B143		REDUCTION KIT	141
	■ BLACK CHROME 20" SLIDING LEG CENTURY STAND ■ 17MM FEMALE ATTACH. 20" SLIDING LEG CENTURY STAND	147 147	B144 B145		REDUCTION KIT REDUCTION KIT	141 141
	■ 17MM FEMALE ATTACH. 20" SLIDING LEG CENTURY STAND BLACK	147	B150		SECTION STRATO SAFE STAND WITH BRAKED WHEELS	140
	BLACK CHROME 17MM FEMALE ATTACH. 20" SLIDING LEG CENTURY STAND	147	B197		EXTENSION KIT EXTENSION KIT	141
	■ 20" DETACHABLE CENTURY STAND BASE ■ 20" DETACHABLE CENTURY STAND BLACK BASE	148 148	B198 B199		EXTENSION KIT	141 141
A257SCB Avenue	BLACK CHROME 20" DETACHABLE CENTURY STAND BASE	148	B200	AVENCER	WIND-UP STAND WITH BRAKED WHEELS	133
	17MM FEMALE ATTACH, 20" DETACHABLE CENTURY STAND BASE	148			SHORT WIND-UP STAND WITH BRAKED WHEELS	133
	 ■ 17MM FEMALE ATTACH. 20" DETACHABLE CENTURY STAND BLACK BASE ■ BLACK CHROME 17MM FEMALE ATTACH. 20" DETACHABLE CENTURY STAND BASE 	148 148	B205 B250X		SCT WIND-UP STAND WITH BRAKED WHEELS SUPER WIND-UP STAINLESS STEEL STAND WITH BRAKED WHEELS	131 132
A265S AVIII	TURTLE BASE	149	B300P		SAFE CRANK STAND	139
	BLACK CHROME TURTLE BASE	149			LEVELLING JACKS	141
	■ MINI TURTLE BASE ■ BLACK CHROME MINI TURTLE BASE	149 149			PNEUMATIC WHEELS PNEUMATIC WHEELS	141 141
	40" DOUBLE RISER COLUMN	149			FIXED HANDLE	141
	40" DOUBLE RISER COLUMN BLACK	149			RATCHET HANDLE	141
	■ BLACK CHROME 40" DOUBLE RISER COLUMN ■ 17MM FEMALE ATTACH. 40" DOUBLE RISER COLUMN	149 149	C100 C1000		JUNIOR PIPE CLAMP WITH 28MM SOCKET SPECIAL ADAPTER	171 194
	17MM FEMALE ATTACH. 40" DOUBLE RISER COLUMN BLACK	149			SPECIAL ADAPTER	194
	BLACK CHROME 17MM FEMALE ATTACH. 40" DOUBLE RISER COLUMN	149	C1100		SPECIAL ADAPTER	194
	30" DOUBLE RISER COLUMN 30" DOUBLE RISER COLUMN BLACK	149 149	C150 C151		SWIVELLING "C" CLAMP SWIVELLING "C" CLAMP WITH M12 SCREW	169 169
	BLACK CHROME 30" DOUBLE RISER COLUMN	149			SAFETY CABLE	47-170
	17MM FEMALE ATTACH, 30" DOUBLE RISER COLUMN	149			HEAVY DUTY SUPER CLAMP	171
	■ 17MM FEMALE ATTACH. 30" DOUBLE RISER COLUMN BLACK ■ BLACK CHROME 17MM FEMALE ATTACH. 30" DOUBLE RISER COLUMN	149 149			SAFETY CABLE SAFETY CABLE	47-170 47-170
	20" DOUBLE RISER COLUMN	149			SAFETY CABLE	47-170
	20" DOUBLE RISER COLUMN BLACK	149			SUPER CLAMP	171
	■ BLACK CHROME 20" DOUBLE RISER COLUMN ■ 17MM FEMALE ATTACH. 20" DOUBLE RISER COLUMN	149 149	C210 C280		BABY PIPE CLAMP WITH 16MM STUD STAGE CLAMP	171 172
	17MM FEMALE ATTACH. 20" DOUBLE RISER COLUMN BLACK	149	C285		STAGE CLAMP WITH 16MM STUD	172
	BLACK CHROME 17MM FEMALE ATTACH. 20" DOUBLE RISER COLUMN	149	C290		STAGE CLAMP WITH 28MM STUD	172
	■ 60" DOUBLE RISER COLUMN ■ 60" DOUBLE RISER COLUMN BLACK	149 149	C295 C300		STAGE CLAMP WITH 28MM SOCKET GRID CLAMP	172 170
	BLACK CHROME 60" DOUBLE RISER COLUMN	149	C330		FIXED BABY SIDE ARM	183
	17MM FEMALE ATTACH. 60" DOUBLE RISER COLUMN	149	C335		FIXED JUNIOR SIDE ARM	183
	■ 17MM FEMALE ATTACH. 60" DOUBLE RISER COLUMN BLACK ■ BLACK CHROME 17MM FEMALE ATTACH. 60" DOUBLE RISER COLUMN	149 149	C337 C338		QUICK ACTION JUNIOR CLAMP 28MM BUSHING QUICK ACTION BABY CLAMP 16MM PIN	173 173
	20" MINI BASE CENTURY STAND	146			GRAB CLAMP	173
	20" MINI BASE CENTURY STAND BLACK	146			GRAB CLAMP WITH 16MM BUSHING	177
	■ BLACK CHROME 20" MINI BASE CENTURY STAND ■ 17MM FEMALE ATTACH. 20" MINI BASE CENTURY STAND	146 146			GRAB CLAMP WITH 28MM TV SPIGOT GRAB CLAMP WITH LIFTING EYE	177 177
	17MM FEMALE ATTACH: 20" MINI BASE CENTURY STAND	146			GRAB CLAMP WITH SPINNING PULLEY	177
	BLACK CHROME 17MM FEMALE ATTACH. 20" MINI BASE CENTURY STAND	146			GRAB CLAMP WITH UNIVERSAL HEAD	177
	■ 20" MINI BASE SLIDING LEG CENTURY STAND ■ 20" MINI BASE SLIDING LEG CENTURY STAND BLACK	147 147	C350N C350NK		BARREL CLAMP BARREL CLAMP WITH KNOB	170 170
	BLACK CHROME 20" MINI BASE SLIDING LEG CENTURY STAND	147	C356		SLIM HOOK CLAMP	172
	17MM FEMALE ATTACH. 20" MINI BASE SLIDING LEG CENTURY STAND	147	C466		LP EYE COUPLER CONNECTION KIT	175
	 17MM FEMALE ATTACH. 20" MINI BASE SLIDING LEG CENTURY STAND BLACK BLACK CHROME 17MM FEMALE ATTACH. 20" MINI BASE SLIDING LEG CENTURY STAND 	147 147	C4460 C4461		MP EYE SLIM COUPLER MP EYE COUPLER WITH 28MM TV SPIGOT	176 175
	20" MINI DETACHABLE CENTURY STAND BASE	148	C4462		MP EYE COUPLER WITH 16MM SPIGOT	175
	20" MINI DETACHABLE CENTURY STAND BLACK BASE	148			MP EYE COUPLER WITH LIFTING EYE	175
	■ BLACK CHROME 20" MINI DETACHABLE CENTURY STAND BASE ■ 17MM FEMALE ATTCH. 20" MINI DETACHABLE CENTURY STAND BASE	148 148	C4464 C4465		MP EYE SLIM COUPLER WITH M12 BOLT PLUS NUT MP EYE COUPLER W/28MM FEMALE ATTACHMENT	175 175
	17MM FEMALE ATTCH. 20" MINI DETACHABLE CENTURY STAND BASE BLACK	148	C4469		MP EYE COUPLER WITH 16MM BUSHING	176
	BLACK CHROME 17MM FEMALE ATTCH. 20" MINI DETACHABLE CENTURY STAND BASE BL	148			MP EYE TILT & SWIVEL EYE COUPLER	176
	III HIGH OVERHEAD ROLLER STAND WITH BRAKED WHEELS III HIGH OVERHEAD STAND	161 161	C4482 C4485		SWIVEL MP EYE COUPLER MP EYE COUPLER SWIVEL AND TILT TRUSS SUPPORT 150	176 176
A310	MEDIUM OVERHEAD ROLLER STAND WITH BRAKED WHEELS	161	C4486		MP EYE COUPLER SWIVEL TRUSS AND TILT SUPPORT 200	176
	MEDIUM OVERHEAD STAND	161	C460		LP EYE COUPLER	174
	■ WIDE BASE HIGH OVERHEAD STAND ■ SUPER HIGH OVERHEAD STAND	160 160	C461 C462		LP EYE COUPLER WITH 28MM TV SPIGOT LP EYE COUPLER WITH 16MM SPIGOT	174 174
A400B	ALU-BABY STAND	118	C463	AVENGER	LP EYE COUPLER WITH LIFTING EYE	174
	HIGH ALU-BABY STAND	119	C464		LP EYE COUPLER WITH M12 BOLT PLUS NUT	174
	■ HIGH BABY STAND ■ BABY J STAND	119 118	C465 C480		LP EYE COUPLER W/28MM FEMALE ATTACHMENT PARALLEL LP EYE COUPLER	174 174
	BABY ROLLER STAND	121			FIXED 90 LP EYE COUPLER	174
A430	III HIGH BABY ROLLER STAND	123	C482	AVENCES	SWIVEL LP EYE COUPLER	175
	■ MIGHTY BABY STAND ■ BABY STEEL COMBI-BOOM STAND	117 129	C500 C590		PELICAN GAFFER GRIP CONKA BONKA	169 135
	BABY COMBI-BOOM STAND	129	C622		SMALL STEEL STAND EXTENSION	135
A500	III HIGH JUNIOR ROLLER STAND	123	C624	AVENCER	MEDIUM STEEL STAND EXTENSION	135
	■ JUNIOR ROLLER STAND ■ BACKLITE STAND H.D.	122 117	C626 C700		LONG STEEL STAND EXTENSION SQUARE CLAMP WITH 16MM RECEIVER	135 170
	MINI KIT STAND	117	C720		SQUARE CLAMP WITH 16MM PIN	170
A625B	MIDI KIT STAND	117	C820	AVENCER	TELESCOPIC HANGER WITH STIRRUP	168
	■ BLACK HEAVY DUTY STAND ■ MIDI-MAX KIT STAND	127 118	C822 C825		LONG TELESCOPIC HANGER WITH STIRRUP TELESCOPIC HANGER WITH UNIVERSAL HEAD	168 168
	MAXI KIT STAND	119	C825		LONG TELESCOPIC HANGER WITH UNIVERSAL HEAD	168
A645B	ALU-CINE COMBO STAND	126	C888ST	AVENCER	TELESCOPIC HANGER WITH STIRRUP	168
	□ CINE COMBO STAND □ BABY FOLDING BASE STUDIO STAND	126 121	C888UH D050		TELESCOPIC HANGER WITH UNIVERSAL HEAD SET OF 6 BLUE T-TOPS	168 151
	HIGH BABY FOLDING BASE STUDIO STAND	121			SET OF 6 BLACK T-TOPS	151
A680	LOWBOY JUNIOR FOLDING BASE STUDIO STAND	121	D050G	AVENCER	SET OF 6 GREY T-TOPS	151
A690	III HIGH JUNIOR FOLDING BASE STUDIO STAND	122	D050LB	AVENOER	SET OF 6 LIGHT BLUE T-TOPS	151

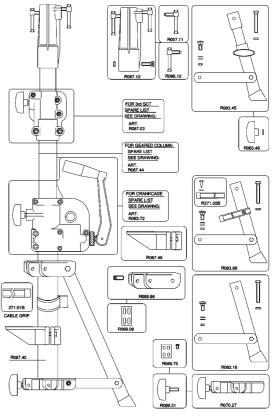
Art N°		Description	Page	Art N°	Description	Page
D050R	AVENCER	SET OF 6 RED T-TOPS	151	FF3054	TOP SYSTEM 54	99
D050Y		SET OF 6 YELLOW T-TOPS	151	FF3207	KIT OF 4 END STOPS WITH 4 CABLE CARRIAGES	87
D100 D100B		DOUBLE GRIP HEAD BLACK DOUBLE GRIP HEAD	150 150	FF3208 FF3210	ALIGNING CONNECTORS FOR FIXED RAILS BRACKET FOR CEILING ATTACHMENT	87 85
D200	AVENCER	2 1/2" GRIP HEAD	150	FF3211	DOUBLE BRACKET FOR RAIL CROSSINGS	85
D200B D210		BLACK 2 1/2" GRIP HEAD SNAP-IN GRIP HEAD	150 150	FF3212 FF3214	ANGLE BRACKET ("L" - SHAPED) FOR FIXING TO BEAMS BRACKET FOR TUBE ATTACHMENT	85 87
D210B	AVENGER	BLACK SNAP-IN GRIP HEAD	150	FF3214A	BRACKET FOR CEILING ATTACHMENT	87
D220 D220B		GRIP HELPER BLACK GRIP HELPER	150 150	FF3214B FF3215	RAIL MOUNTING KIT WITH M12 STUD ADJUSTABLE BRACKET FOR IRREGULAR CEILINGS	87 85
D230	AVENCER	SUPER CLAMP GRIP HEAD	150	FF3215A	EXTENSION BRACKET FOR VARIOUS HEIGHTS	86
D240 D240B		GRIP HEAD W/SWIVEL PIN BLACK GRIP HEAD W/SWIVEL PIN	150 150	FF3216 FF3218	CEILING BRACKET WITH 30CM EXTENSION CEILING BRACKET WITH 50CM EXTENSION	86 86
D250		GAG GOBO	150	FF3220	CEILING BRACKET WITH 30CM EXTENSION CEILING BRACKET WITH 100CM EXTENSION	86
D250B		BLACK GAG GOBO	150	FF3221	FIXED BRACKET ON RAIL WITH FEMALE ATTACHMENT 16MM	90
D260 D260B		ADDAHEAD BLACK ADDAHEAD	150 150	FF3224 FF3226	SET OF 2 SUPPORTS WITH TRIPLE BACKGROUND HOOKS KIT OF 5 CABLE CARRIAGES	90 91
D300		ARTICULATED ARM WITH SPRING CLAMP	183	FF3226C	KIT OF 5 CABLE CARRIAGES WITH BEARING	91
D301 D306		SNAP IN ARTICULATED ARM ARTICULATED ARM WITH HEXAGONAL END	183 183	FF3226S FF3226V	KIT OF 5 DISMOUNTABLE CABLE CARRIAGES CABLE HOLDER CARRIAGE FOR LARGE SECTION CABLES	91 91
D310	AVENCER	MINI-FLEX ARM	183	FF3228	DISMOUNTABLE SLIDING CARRIAGE WITH 4 WHEELS AND 16MM SPIGOT	88
D315 D340		MAXI-FLEX ARM CAMERA FLEXTENTION KIT	183 154	FF3229 FF3230	4-WHEELED SLIDING CARRIAGE WITH BRAKE AND 16MM SPIGOT 4-WHEELED SLIDING CARRIAGE WITH 16MM SPIGOT	88
D350	AVENCER	SPECIAL ADAPTER	194	FF3232	DOUBLE SLIDING CARRIAGE	89
D390 D400		UNIVERSAL FLEXTENTION KIT 4 1/2" JUMBO GRIP HEAD	154 151-161	FF3235	DOUBLE SLIDING CARRIAGE WITH DOUBLE BRAKE DOUBLE SLIDING CARRIAGE WITH ONE BRAKE	89 89
D400B		BLACK 4 1/2" JUMBO GRIP HEAD	151-161	FF3236 FF3240	EXTENSION TUBE 50CM LONG	95
D410		JUMBO ADDAHEAD	151	FF3242	EXTENSION TUBE 100CM LONG	95
D410B D420		BLACK JUMBO ADDAHEAD JUMBO GAG GOBO	151 151	FF3248 FF3249	TELESCOPIC POST EXTENDABLE FROM 85CM TO 203CM SMALL TELESCOPIC POST EXTENDABLE FROM 60CM TO 128CM	95 95
D420B	AVENCER	BLACK JUMBO GAG GOBO	151	FF3257	SPIGOT ADAPTER 16MM FEMALE 28MM FEMALE	92
D430 D430B		JUMBO GRIP HELPER BLACK JUMBO GRIP HELPER	151 151	FF3260 FF3261	SPIGOT ADAPTER 16MM/28MM BALANCE ADJUSTMENT BRACKET	92 92
D500	AVENCER	20" EXTENSION GRIP ARM	151	FF3262	BRACKET FOR MULTIPLE MOUNTING	93
D500B		BLACK 20" EXTENSION GRIP ARM	151	FF3265	UNIVERSAL SUPPORT FOR FLASH GENERATORS AND BALLAST	93
D520 D520B		40" EXTENSION GRIP ARM BLACK 40" EXTENSION GRIP ARM	151 151	FF3272 FF3276	OVERHEAD OUTLET-BOX WITH 3 UNIVERSAL SOCKETS SAFETY STEEL CABLE	93 95
D550	AVENCER	FUN GRIP ARM	151	FF3278	POWER SUPPLY CABLE	93
D550B D560		BLACK FUN GRIP ARM BALL AND SOCKET FLAG ARM	151 155	FF3286MKIT FF3288MKIT	POWER SUPPLY KIT 4 CHANNEL POWER SUPPLY KIT 8 CHANNEL	95 95
D570		EXTENSION ARM WITH SWIVEL PIN	180	FF3290	TOP TWIST	96
D570B		BLACK EXTENSION ARM WITH SWIVEL PIN	180	FF3325	DOUBLE SLIDING CARRIAGE WITH AN EXTRA HEIGHT	89
D580 D600		UNIVERSAL ARTICULATED ARM KIT MINI BOOM	154 180	FF3340 FF3350	MOTORISED CARRIAGE WITH 5/8" SPIGOT MOTORISED DOUBLE CARRIAGE	88 89
D600CB	AVENCER	BLACK CHROME MINI BOOM	180	FF3400	TOP TWIST/S	97
D610 D650		C-BOOM/FISHPOLE HOLDER JUNIOR BOOM ARM	161 180	FF3450 FF3512N86	MOTORISED HEAD PANTOGRAPH TOP 2C	88 94
D700B	AVENCER	COLLAPSIBLE REFLECTOR HOLDER	156	FF3514N86	PANTOGRAPH TOP 4C	94
D705B D750		COLLAPSIBLE REFLECTOR HOLDER LONG 40MM (1.6") TELESCOPIC POLY HOLDER	156 157	FF3531 FF3532	SPRING TYPE 4 RED SPRING TYPE 12 RED	94 94
		GRIP KIT	151	FF3533	SPRING TYPE 4 BLUE	94
E100		SPECIAL ADAPTER	195	FF3534	SPRING CLAMP 12 BLUE	94
E110 E200		SPECIAL ADAPTER 28MM MALE ADAPTER	195 194	FF3856 FF6003B	FIXED BRACKET ON RAIL WITH 16MM SPIGOT 3M RAIL ANODIZED (BLACK)	90 84
E250		16MM MALE ADAPTER	193	FF6004B	4M RAIL ANODIZED (BLACK)	84
E300 E390		16MM MALE ADAPTER 16MM FFMALE ADAPTER	193 192	FF6005B G100	5M RAIL ANODIZED (BLACK) SMALL SAND BAG	84 149
E600		SNAP-IN PIN FOR SUPER CLAMP	151-195	G200 Avenuers	LARGE SAND BAG	149
E600C E610		STEEL SNAP-IN PIN FOR SUPER CLAMP SPECIAL ADAPTER	151-195 195		MODULAR FRAME 12X12" MODULAR FRAME CONVERSION KIT FROM 12X12" TO 20X20"	163 163
E620		SPECIAL ADAPTER	195		MODULAR FRAME 20X20"	163
E650		SPECIAL ADAPTER	193		FOLD AWAY FRAME 6X6" FOLD AWAY FRAME 8X8"	162
E700 E710		BABY DROP DOWN PIN JUNIOR DROP DOWN PIN	67-127 67-127		FOLD AWAY FRAME 8X8" FOLD AWAY FRAME 12X12"	162 162
F100		JUNIOR OFFSET ARM-28MM PIN & 28MM SOCKET	182	H2020BAG	BAG FOR 20X20" BUTTERFLY TEXTILES	164
F1000 F1100		PUMP CUP WITH 16MM BABY SWIVEL SPIGOT PUMP CUP WITH 16MM BABY FIXED SPIGOT	186 186		BAG FOR 20X20" CROMAKEY TEXTILES AVENGER FOLD AWAY FRAME COMPACT 8X8"	164 162
F1200	AVENGER	COLUMN ARM	182	H2512 Avenues	AVENGER FOLD AWAY FRAME COMPACT 12X12"	162
F1501		30MM (1.2") POLYHOLDER FOAMCORE FORK 16MM PIN	157 157		AVENGER MODULAR FRAME 4X4" AVENGER MODULAR FRAME CONVERSION KIT FROM 4X4" TO 6X6"	163 163
F1504 F1520		50MM (2") POLYHOLDER W/SWIVEL JOINT, 28 MM SPIGOT	157		AVENGER MODULAR FRAME CONVERSION KIT FROM 4X4 TO 6X6 AVENGER MODULAR FRAME CONVERSION KIT FROM 4X4" TO 8X8"	163
F1521		50MM (2") POLYHOLDER W/SWIVEL JOINT, 16 MM SPIGOT	157		LIGHTWEIGHT FRAME 4X4"	163
F200 F300		JUNIOR ADJUSTABLE SIDE ARM-28MM SOCKET JUNIOR WALL PLATE	182 187		BAG FOR 4X4" AND 6X6" BUTTERFLY TEXTILES MODULAR FRAME 6X6"	164 163
F600	AVENCER	BABY OFFSET ARM/TWIN 16MM PIN & 16MM SOCKET	182	H660 AVENOR	LIGHTWEIGHT FRAME 6X6"	163
F700 F800		BABY SIDE ARM TWIN 16MM PIN 3" BABY WALL PLATE	182 187	H6BAG H800M	I FRAME BAG MODULAR FRAME 8X8"	163 163
F805	AVENCER	6" BABY WALL PLATE	187	H806EXT	MODULAR FRAME CONVERSION KIT FROM 20X20", 12X12" AND 8X8" TO 6X6"	163
F808		9" BABY WALL PLATE	187		MODULAR FRAME CONVERSION KIT FROM 8X8" TO 12X12"	163
F809 F810		BABY PLATE WITH 90 PIN BABY PLATE WITH 16MM SWIVEL SPIGOT	187 187		BAG FOR 8X8" AND 12X12" BUTTERFLY TEXTILES DI.Y. BUTTERFLY PIPE CORNER KIT 1 1/2"	164 163
F815	AVENCER	BABY PLATE "T" PIN	187	H9500	D.I.Y. BUTTERFLY PIPE CORNER KIT 1 1/4"	163
F820 F820RH		SWIVELLING ADAPTER SWIVELLING ADAPTER	196 196		DOT AND FINGER - SOLID BLACK 3" DOT AND FINGER - DOUBLE SCRIM 3"	153 153
F820TH	AVENCER	SWIVELLING ADAPTER	196	I100GS	DOT AND FINGER - GOLD/SILVER 3"	153
F825 F825RH		SWIVELLING ADAPTER SWIVELLING ADAPTER	196 196		DOT AND FINGER - SILK 3" DOT AND FINGER - SINGLE SCRIM 3"	153 153
F825TH		SWIVELLING ADAPTER SWIVELLING ADAPTER	196		DOT AND FINGER - SINGLE SCRIM 3 DOT AND FINGER - SUNLITE/WHITE 3"	153
F830		SWIVELLING ADAPTER	196	I1010	FLOPPIE AND CUTTER - MEAT AXE FLAG 30X36"	153
F830RH F830TH		SWIVELLING ADAPTER SWIVELLING ADAPTER	196 196		FLOPPIE AND CUTTER - CLOSE FRAME ONLY 30X36" FLOPPIE AND CUTTER - MINI MEAT AXE FLAG 24X48"	153 153
F900		BABY TRIPLE HEADER 5 X 16MM PIN & 16MM SOCKET	182	I1011FRAME	FLOPPIE AND CUTTER - CLOSE FRAME ONLY 24X48"	153
FF3032 FF3033		TOP SYSTEM 32 TOP SYSTEM 33	98 98		I FLOPPIE AND CUTTER - CUTTER 10X42" I FLOPPIE AND CUTTER - CLOSE FRAME ONLY 10X42"	153 153
FF3043		TOP SYSTEM 43	99		FLOPPIE AND CUTTER - CUTTER 18X48"	153

Art N°	Description	Page	Art N°	Description	Page
	FLOPPIE AND CUTTER - CLOSE FRAME ONLY 18X48"	153		SCRIM AND FLAG - CHINA SILK 24X30"	152
	FLOPPIE AND CUTTER - CUTTER 24X72" FLOPPIE AND CUTTER - CLOSE FRAME ONLY 24X72"	153 153		SCRIM AND FLAG - DOUBLE SCRIM 24X30" SCRIM AND FLAG - DOUBLE SCRIM WHITE 24X30"	152
	FLOPPIE AND CUTTER - CLOSE FRAME ONLY 24X72	153		SCRIM AND FLAG - DOUBLE SCRIM WHITE 24X30	152 152
	FLOPPIE AND CUTTER - CLOSE FRAME ONLY 40X40"	153	1700K4	SCRIM AND FLAG - 1/4 STOP SILK SCRIM 24X30"	152
	FLOPPIE AND CUTTER - CUTTER 48X48 FLOPPIE AND CUTTER - CLOSE FRAME ONLY 48X48"	153 153		SCRIM AND FLAG - SINGLE SCRIM 24X30" SCRIM AND FLAG - SINGLE SCRIM WHITE 24X30"	152 152
	FLOPPIE AND CUTTER - CLOSE TRAINE ONE! 40X40	153		SCRIM AND FLAG - SINGLE SCRIM WHITE 24X30"	152
	FLOPPIE AND CUTTER - FLOPPY CUTTER 48X48"	153		SCRIM AND FLAG - TRIPLE SCRIM WHITE 24X30"	152
	DOTS & FINGER KIT BAG FOR OVAL REFLECTOR 20X15"	153 165		SCRIM AND FLAG - CLOSED FRAME ONLY 24X30" BAG FOR OVAL REFLECTOR 73X48"	152 165
	OVAL REFLECTOR - TRANSLUCENT 20X15"	165	•	SCRIM AND FLAG - OPEN FRAME ONLY 24X36"	152
	OVAL REFLECTOR - SUNFIRE / WHITE 20X15"	165		SCRIM AND FLAG - SOLID BLACK FLAG 24X36"	152
	DOT AND FINGER - SOLID BLACK 6" DOT AND FINGER - DOUBLE SCRIM 6"	153 153		SCRIM AND FLAG - CHINA SILK 24X36" SCRIM AND FLAG - DOUBLE SCRIM 24X36"	152 152
	DOT AND FINGER - GOLD/SILVER 6"	153	-	SCRIM AND FLAG - DOUBLE SCRIM WHITE 24X36"	152
	DOT AND FINGER - SILK 6"	153		SCRIM AND FLAG - SILK SCRIM 24X36"	152
	DOT AND FINGER - SINGLE SCRIM 6" DOT AND FINGER - SUNLITE/WHITE 6"	153 153		SCRIM AND FLAG - 1/4 STOP SILK SCRIM 24X36" SCRIM AND FLAG - SINGLE SCRIM 24X36"	152 152
	OVAL REFLECTOR - SILVER / WHITE 20X15"	165		SCRIM AND FLAG - SINGLE SCRIM WHITE 24X36"	152
	OVAL REFLECTOR - SILVER / GOLD 20X15"	165		SCRIM AND FLAG - TRIPLE SCRIM 24X36"	152
	OVAL REFLECTOR - GOLD / WHITE 20X15" DOT AND FINGER - SOLID BLACK 10"	165 153		SCRIM AND FLAG - TRIPLE SCRIM WHITE 24X36" SCRIM AND FLAG - CLOSED FRAME ONLY 24X36"	152 152
1300D	DOT AND FINGER - DOUBLE SCRIM 10"	153	1760 AVEN	COLLAPSIBLE SCRIM AND FLAG - FRAME ONLY 24X36"	152
	DOT AND FINGER - GOLD/SILVER 10" DOT AND FINGER - SILK 10"	153		COLLAPSIBLE SCRIM AND FLAG - SOLID BLACK 24X36" COLLAPSIBLE SCRIM AND FLAG - DOUBLE SCRIM 24X36"	152 152
	DOT AND FINGER - SICK TO DOT AND FINGER - SINGLE SCRIM 10"	153 153		COLLAPSIBLE SCRIM AND FLAG - DOUBLE SCRIM 24X36	152
	DOT AND FINGER - SUNLITE/WHITE 10"	153		COLLAPSIBLE SCRIM AND FLAG - KIT WITH BAG 24X36"	152
	BAG FOR OVAL REFLECTOR 37X28" OVAL REFLECTOR - TRANSLUCENT 37X28"	165 165		COLLAPSIBLE SCRIM AND FLAG - SINGLE SCRIM 24X36" SCRIM AND FLAG - OPEN FRAME ONLY 30X36"	152 152
	OVAL REFLECTOR - TRANSLOCEIN 3/X28" OVAL REFLECTOR - SUNFIRE / WHITE 37X28"	165		SCRIM AND FLAG - OPEN PRAINE ONLY 30336	152
13831	OVAL REFLECTOR - SILVER / WHITE 37X28"	165	1780CK AVEN	SCRIM AND FLAG - CHINA SILK 30X36"	152
	OVAL REFLECTOR - SILVER / GOLD 37X28" OVAL REFLECTOR - GOLD / WHITE 37X28"	165 165		SCRIM AND FLAG - DOUBLE SCRIM 30X36" SCRIM AND FLAG - DOUBLE SCRIM WHITE 30X36"	152 152
	DOT AND FINGER - SOLID BLACK 2X12"	153		SCRIM AND FLAG - BOOBLE SCRIM WHITE SOX30	152
	DOT AND FINGER - DOUBLE SCRIM 2X12"	153		SCRIM AND FLAG - 1/4 STOP SILK SCRIM 30X36"	152
	DOT AND FINGER - GOLD/SILVER 2X12" DOT AND FINGER - SILK 2X12"	153 153	-	SCRIM AND FLAG - SINGLE SCRIM 30X36" SCRIM AND FLAG - SINGLE SCRIM WHITE 30X36"	152 152
	DOT AND FINGER - SINGLE SCRIM 2X12"	153		SCRIM AND FLAG - SINGLE SCRIM WHITE SOX36"	152
	DOT AND FINGER - SUNLITE/WHITE 2X12"	153		SCRIM AND FLAG - TRIPLE SCRIM WHITE 30X36"	152
	BAG FOR OVAL REFLECTOR 48X35" OVAL REFLECTOR - TRANSLUCENT 48X35"	165 165		SCRIM AND FLAG - CLOSED FRAME ONLY 30X36" SCRIM AND FLAG - CHINA SILK 48X48"	152 152
	OVAL REFLECTOR - TRANSECCENT 40033	165		SCRIM AND FLAG - CHINA SIER 40X40 SCRIM AND FLAG - DOUBLE SCRIM 48X48"	152
	OVAL REFLECTOR - SILVER / WHITE 48X35"	165		SCRIM AND FLAG - DOUBLE SCRIM WHITE 48X48"	152
	OVAL REFLECTOR - SILVER / GOLD 48X35" OVAL REFLECTOR - GOLD / WHITE 48X35"	165 165		SCRIM AND FLAG - SILK SCRIM 48X48" SCRIM AND FLAG - 1/4 STOP SILK SCRIM 48X48"	152 152
	DOT AND FINGER - SOLID BLACK 4X14"	153		SCRIM AND FLAG - SINGLE SCRIM 48X48"	152
	DOT AND FINGER - DOUBLE SCRIM 4X14"	153		SCRIM AND FLAG - SINGLE SCRIM WHITE 48X48"	152
	DOT AND FINGER - GOLD/SILVER 4X14" DOT AND FINGER - SILK 4X14"	153 153		SCRIM AND FLAG - TRIPLE SCRIM 48X48" SCRIM AND FLAG - TRIPLE SCRIM WHITE 48X48"	152 152
	DOT AND FINGER - SINGLE SCRIM 4X14"	153		BLACK METAL FLAG	155
	DOT AND FINGER - SUNLITE/WHITE 4X14"	153		MOUNTING STIRRUP FOR 40" REFLECTOR BOARD	157
	SCRIM AND FLAG - OPEN FRAME ONLY 12X18" SCRIM AND FLAG - SOLID BLACK FLAG 12X18"	152 152		BLACK PLASTIC FLAG BUTTERFLY TEXTILE - BLACK DOUBLE NET 4X4"	155 164
1600CK	SCRIM AND FLAG - CHINA SILK 12X18"	152	1905BL AVEN	BUTTERFLY TEXTILE - BLACK COMMANDO 4X4"	164
	SCRIM AND FLAG - DOUBLE SCRIM 12X18" SCRIM AND FLAG - DOUBLE SCRIM WHITE 12X18"	152 152		BUTTERFLY TEXTILE - BLACK SINGLE NET 4X4" BUTTERFLY TEXTILE - CHINA SILK 4X4"	164 164
	SCRIM AND FLAG - DOUBLE SCRIM WHITE 12X16	152		BUTTERFLY TEXTILE - CROMAKEY BLUE 4X4"	164
I600K4	SCRIM AND FLAG - 1/4 STOP SILK SCRIM 12X18"	152	1905CKG	BUTTERFLY TEXTILE - CROMAKEY GREEN 4X4"	164
	SCRIM AND FLAG - SINGLE SCRIM 12X18" SCRIM AND FLAG - SINGLE SCRIM WHITE 12X18"	152 152		BUTTERFLY TEXTILE - GRIFOLYN WHITE 4X4" BUTTERFLY TEXTILE - SILK (ARTIFICIAL) 4X4"	164 164
	SCRIM AND FLAG - SINGLE SCRIM WHITE 12X18	152		BUTTERFLY TEXTILE - SILK (ARTHOGAL) 4X4	164
1600TW	SCRIM AND FLAG - TRIPLE SCRIM WHITE 12X18"	152	1905MB	BUTTERFLY TEXTILE - MUSLIN BLEACHED 4X4"	164
	SCRIM AND FLAG - CLOSED FRAME ONLY 12X18" COLLAPSIBLE SCRIM AND FLAG - FRAME ONLY 12X18"	152 152		BUTTERFLY TEXTILE - MUSLIN UNBLEACHED 4X4" BUTTERFLY TEXTILE - SOFT DIFFUSER (GRID) 4X4"	164 164
	COLLAPSIBLE SCRIM AND FLAG - SOLID BLACK 12X18"	152		BUTTERFLY TEXTILE - SOFT DIFFUSER LIGHT (LIGHT GRID) 4X4"	164
	COLLAPSIBLE SCRIM AND FLAG - DOUBLE SCRIM 12X18"	152		BUTTERFLY TEXTILE - SUNFIRE SILVER 4X4"	164
	COLLAPSIBLE SCRIM AND FLAG - SILK 12X18" COLLAPSIBLE SCRIM AND FLAG - KIT WITH BAG 12X18"	152 152		BUTTERFLY TEXTILE - SILVER / WHITE 4X4" BUTTERFLY TEXTILE - WHITE BLOCK 4X4"	164 164
1610S	COLLAPSIBLE SCRIM AND FLAG - SINGLE SCRIM 12X18"	152		BUTTERFLY TEXTILE - WHITE BLOCK 4X4	164
	OVAL REFLECTOR - TRANSLUCENT 73X48"	165		BUTTERFLY TEXTILE - WHITE / GOLD 4X4"	164
	OVAL REFLECTOR - SUNFIRE / WHITE 73X48" OVAL REFLECTOR - SILVER / WHITE 73X48"	165 165		BUTTERFLY TEXTILE - WHITE SINGLE NET 4X4" BUTTERFLY TEXTILE - BLACK DOUBLE NET 6X6"	164 164
	OVAL REFLECTOR - SILVER / GOLD 73X48"	165		BUTTERFLY TEXTILE - BLACK COMMANDO 6X6"	164
	OVAL REFLECTOR - GOLD / WHITE 73X48"	165		BUTTERFLY TEXTILE - BLACK SINGLE NET 6X6"	164
	SCRIM AND FLAG - OPEN FRAME ONLY 18X24" SCRIM AND FLAG - SOLID BLACK FLAG 18X24"	152 152		BUTTERFLY TEXTILE - CHINA SILK 6X6" BUTTERFLY TEXTILE - CROMAKEY BLUE 6X6"	164 164
	SCRIM AND FLAG - SOLID BLACK FLAG 16824	152		BUTTERFLY TEXTILE - CROMAKEY GREEN 6X6"	164
	SCRIM AND FLAG - DOUBLE SCRIM 18X24"	152		BUTTERFLY TEXTILE - GRIFOLYN WHITE 6X6"	164
	SCRIM AND FLAG - DOUBLE SCRIM WHITE 18X24" SCRIM AND FLAG - SILK SCRIM 18X24"	152 152		BUTTERFLY TEXTILE - SILK (ARTIFICIAL) 6X6" BUTTERFLY TEXTILE - SILK 1/4 STOP 6X6"	164 164
I650K4	SCRIM AND FLAG - 1/4 STOP SILK SCRIM 18X24"	152	I910MB	BUTTERFLY TEXTILE - MUSLIN BLEACHED 6X6"	164
	SCRIM AND FLAG - SINGLE SCRIM 18X24"	152		BUTTERFLY TEXTILE - MUSLIN UNBLEACHED 6X6"	164
	SCRIM AND FLAG - SINGLE SCRIM WHITE 18X24" SCRIM AND FLAG - TRIPLE SCRIM 18X24"	152 152		BUTTERFLY TEXTILE - SOFT DIFFUSER (GRID) 6X6" BUTTERFLY TEXTILE - SOFT DIFFUSER LIGHT (LIGHT GRID) 6X6"	164 164
1650TW	SCRIM AND FLAG - TRIPLE SCRIM WHITE 18X24"	152	1910SET	ELASTIC HOOK SET	164
	SCRIM AND FLAG - CLOSED FRAME ONLY 18X24" COLLAPSIBLE SCRIM AND FLAG - FRAME ONLY 18X24"	152		BUTTERFLY TEXTILE - SUNFIRE SILVER 6X6"	164
	COLLAPSIBLE SCRIM AND FLAG - FRAME ONLY 18X24" COLLAPSIBLE SCRIM AND FLAG - SOLID BLACK 18X24"	152 152		BUTTERFLY TEXTILE - SILVER / WHITE 6X6" BUTTERFLY TEXTILE - WHITE BLOCK 6X6"	164 164
1660D	COLLAPSIBLE SCRIM AND FLAG - DOUBLE SCRIM 18X24"	152	1910WDN	BUTTERFLY TEXTILE - WHITE DOUBLE NET 6X6"	164
	COLLAPSIBLE SCRIM AND FLAG - SILK 18X24" COLLAPSIBLE SCRIM AND FLAG - KIT WITH BAG 18X24"	152 152		BUTTERFLY TEXTILE - WHITE / GOLD 6X6" BUTTERFLY TEXTILE - WHITE SINGLE NET 6X6"	164 164
	COLLAPSIBLE SCRIM AND FLAG - KIT WITH BAG 18X24 COLLAPSIBLE SCRIM AND FLAG - SINGLE SCRIM 18X24"	152		BUTTERFLY TEXTILE - WHITE SINGLE NET 8X8"	164
1700 AVIII	SCRIM AND FLAG - OPEN FRAME ONLY 24X30"	152	1915BL AVEN	BUTTERFLY TEXTILE - BLACK COMMANDO 8X8"	164
1700B	SCRIM AND FLAG - SOLID BLACK FLAG 24X30"	152	1915BSN	BUTTERFLY TEXTILE - BLACK SINGLE NET 8X8"	164

Art N°	Description	Pag
1915CK	BUTTERFLY TEXTILE - CHINA SILK 8X8"	16
915CKB 915CKG	BUTTERFLY TEXTILE - CROMAKEY BLUE 8X8" BUTTERFLY TEXTILE - CROMAKEY GREEN 8X8"	16 16
915GB	BUTTERFLY TEXTILE - GRIFOLYN BLACK 8X8"	16
915K	BUTTERFLY TEXTILE - SILK (ARTIFICIAL) 8X8"	16
915K4	BUTTERFLY TEXTILE - SILK 1/4 STOP 8X8"	16
915MB 915MU	BUTTERFLY TEXTILE - MUSLIN BLEACHED 8X8" BUTTERFLY TEXTILE - MUSLIN UNBLEACHED 8X8"	16
915SD	BUTTERFLY TEXTILE - SOFT DIFFUSER (GRID) 8X8"	16
915SDL	BUTTERFLY TEXTILE - SOFT DIFFUSER LIGHT (LIGHT GRID) 8X8"	16
915SUS	BUTTERFLY TEXTILE - SUNFIRE SILVER 8X8"	16
915SW 915WB	BUTTERFLY TEXTILE - SILVER / WHITE 8X8" AVENUE BUTTERFLY TEXTILE - WHITE BLOCK 8X8"	16
915WDN		16
915WG	AVENGES BUTTERFLY TEXTILE - WHITE / GOLD 8X8"	16
915WSN	BUTTERFLY TEXTILE - WHITE SINGLE NET 8X8"	16
920BDN 920BL	BUTTERFLY TEXTILE - BLACK DOUBLE NET 12X12" BUTTERFLY TEXTILE - BLACK COMMANDO 12X12"	16 16
920BSN	BUTTERFLY TEXTILE - BLACK SINGLE NET 12X12"	16
920CK	BUTTERFLY TEXTILE - CHINA SILK 12X12"	16
920CKB	BUTTERFLY TEXTILE - CROMAKEY BLUE 12X12"	16
920CKG 920GW	BUTTERFLY TEXTILE - CROMAKEY GREEN 12X12" BUTTERFLY TEXTILE - GRIFOLYN WHITE 12X12"	16
920K	BUTTERFLY TEXTILE - SILK (ARTIFICIAL) 12X12"	16
920K4	BUTTERFLY TEXTILE - SILK 1/4 STOP 12X12"	16
920MB	BUTTERFLY TEXTILE - MUSLIN BLEACHED 12X12"	16
920MU 920SD	BUTTERFLY TEXTILE - MUSLIN UNBLEACHED 12X12" BUTTERFLY TEXTILE - SOFT DIFFUSER (GRID) 12X12"	16 16
920SDL	BUTTERFLY TEXTILE - SOFT DIFFUSER LIGHT (LIGHT GRID) 12X12"	16
920SUS	BUTTERFLY TEXTILE - SUNFIRE SILVER 12X12"	16
920SW	BUTTERFLY TEXTILE - SILVER / WHITE 12X12"	16
920WB 920WDN	BUTTERFLY TEXTILE - WHITE BLOCK 12X12" BUTTERFLY TEXTILE - WHITE DOUBLE NET 12X12"	16 16
920WDN 920WG	BUTTERFLY TEXTILE - WHITE JOUBLE NET 12X12	16
920WSN	BUTTERFLY TEXTILE - WHITE SINGLE NET 12X12"	16
930BDN	BUTTERFLY TEXTILE - BLACK DOUBLE NET 20X20"	16
930BL 930BSN	BUTTERFLY TEXTILE - BLACK COMMANDO 20X20" BUTTERFLY TEXTILE - BLACK SINGLE NET 20X20"	16
930CK	BUTTERFLY TEXTILE - CHINA SILK 20X20"	16
930CKB	BUTTERFLY TEXTILE - CROMAKEY BLUE 20X20"	16
930CKG	BUTTERFLY TEXTILE - CROMAKEY GREEN 20X20"	16
930GW 930K	BUTTERFLY TEXTILE - GRIFOLYN WHITE 20X20" BUTTERFLY TEXTILE - SILK (ARTIFICIAL) 20X20"	16 16
930K4	BUTTERFLY TEXTILE - SILK 1/4 STOP 20X20"	16
930MB	BUTTERFLY TEXTILE - MUSLIN BLEACHED 20X20"	16
930MU	BUTTERFLY TEXTILE - MUSLIN UNBLEACHED 20X20"	16
930SD 930SDL	BUTTERFLY TEXTILE - SOFT DIFFUSER (GRID) 20X20" BUTTERFLY TEXTILE - SOFT DIFFUSER LIGHT (LIGHT GRID) 20X20"	16
930SUS	BUTTERFLY TEXTILE - SUNFIRE SILVER 20X20"	16
930SW	BUTTERFLY TEXTILE - SILVER / WHITE 20X20"	16
930WB 930WDN	BUTTERFLY TEXTILE - WHITE BLOCK 20X20"	16
930WDN 930WG	BUTTERFLY TEXTILE - WHITE DOUBLE NET 20X20" BUTTERFLY TEXTILE - WHITE / GOLD 20X20"	16
930WSN	BUTTERFLY TEXTILE - WHITE SINGLE NET 20X20"	16
950BL	TEXTILE ROLL - FABRIC ROLL 10M X 2M BLACK SOLID	16
950BSN	TEXTILE ROLL - FABRIC ROLL 10M X 9.15 BLACK SINGLE NET	16
950CK 950CKB	TEXTILE ROLL - FABRIC ROLL 10M X 1.36M CHINA SILK TEXTILE ROLL - FABRIC ROLL 10M X 1.35M CROMAKEY BLUE	16 16
	TEXTILE ROLL - FABRIC ROLL 10M X 1.35M CROMAKEY GREEN	16
	TEXTILE ROLL - FABRIC ROLL 10M X 3.55M GRIFFOLYN BLACK	16
950K 950K4	TEXTILE ROLL - FABRIC ROLL 10M X 1.5M SILK	16
950K4 950MB	TEXTILE ROLL - FABRIC ROLL 10M X 2.95M 1/4 STOP SILK TEXTILE ROLL - FABRIC ROLL 7M X 3M MUSLIN BLEACHED	16
950MU	AVENUE ROLL - FABRIC ROLL 7M X 3M MUSLIN UNBLEACHED	16
950SD	TEXTILE ROLL - FABRIC ROLL 10M X 1.5M SOFT DIFFUSER	16
950SDL 950SUS	TEXTILE ROLL - FABRIC ROLL 10M X 1.5M SOFT DIFFUSER LIGHT AVENUE TEXTILE ROLL - FABRIC ROLL 10M X 1.5M SUNFIRE / SILVER	16
950SUS 950SW	TEXTILE ROLL - FABRIC ROLL 10M X 1.5M SUNFIRE / SILVER TEXTILE ROLL - FABRIC ROLL 10M X 1.5M SILVER / WHITE	16
950WB	TEXTILE ROLL - FABRIC ROLL 10M X 1.1M WHITE SOLID	16
950WG	TEXTILE ROLL - FABRIC ROLL 10M X 1.5M GOLD / WHITE	16
950WSN 999	TEXTILE ROLL - FABRIC ROLL 10M X 9.15 WHITE SINGLE NET SWATCH TEXTILE SAMPLES	16 16
AICC1	MICROPHONE CLIP	3
AICC2	MICROPHONE SPRING CLIP	3
AICC4	UNIVERSAL SHOCK MOUNT MICROPHONE HOLDER	3
MT001	BASIC CLAMPS VADIARI E ANGLE CLAMP	10
/T002 /T003	VARIABLE ANGLE CLAMP DOUBLE VARIABLE ANGLE CLAMP	10
/T004	"T" CLAMP	10
/T005	RIGHT ANGLE CLAMP	10
MT007	PANEL WITH HOLES	10
//T007P //T008	PANEL PANEL WITH HOLES	10
/T008P	PANEL	10
/T009	PANEL WITH HOLES	10
/T009P	PANEL	10
/T011	PANEL WITH HOLES	10
MT011P MT013	PANEL PANEL CLAMP	10
VIT013	PARALLEL CLAMP	10
MT015	RUBBER TUBE FOOT	10
/IT016	RUBBER TUBE COVER	10
MT017	TUBE END PLUG	10
VIT018	TUBE CUTTER	10

Art N°	Description	Page
MT021	FOOT ADAPTER	106
MT022	ADJUSTABLE FOOT	106
MT023	OUTDOOR SPIKE	107
MT024	WALL TO WALL ADAPTER	106
MT025	16MM SOCKET	108
MT029	90CURVED CLAMP	106
MT030	DISK FOOT	107
MT034	RUBBER SUCKER	108
MT036	LARGE FOOT ADAPTER	106
MT045	ARTICULATED JOINT 180	105
MT046	ARTICULATED JOINT 360	105
MT052	AUTOPOLE2® TO MULTITUBE ADAPTER	109
MT056	FIVE-WAY BASE CLAMP	106
MT062	BROCHURE HOLDER	109
MT065	DISC BASE	107
MT105	50CM LONG ALUMINIUM TUBE	108
MT105B	BLACK 50CM LONG ALUMINIUM TUBE	108
MT110	100CM LONG ALUMINIUM TUBE	108
MT110B	BLACK 100CM LONG ALUMINIUM TUBE	108
MT115	150CM LONG ALUMINIUM TUBE	108
MT115B	BLACK 150CM LONG ALUMINIUM TUBE	108
MT120	200CM LONG ALUMINIUM TUBE	108
MT120B	BLACK 200CM LONG ALUMINIUM TUBE	108
	STAND ATTACHMENT	197

As after sale service Manfrotto can supply the spare parts of all products those are described in this catalogue. You can find all the drawings in our web site www.manfrotto.com





Lino Manfrotto + Co., S.p.A.

Via Sasso Rosso 19 I-36061 Bassano del Grappa (VI) Italia Tel +39 0424 555 855 Fax +39 0424 808 999 www.manfrotto.com

Cover image by Roberto Bigano/Multistudio: Bugatti Coupè Atalante SC

"In the dark, lit by the butterfly textile, Atlante is a dazzling vision. Atlante is very difficult to light, so I had to use all my experience and Manfrotto and Avenger range of accessories to point out its shape. Among my photos, this is the one that most thoroughly represents the concept of lighting control".

Product photography: Roberto Bigano/Multistudio Concept: Claim adv

© Gruppo Manfrotto 2006

Whilst every effort has been made to ensure that the information contained within this catalogue is correct, Gruppo Manfrotto srl accepts no liability for errors or omissions. Technical specifications and data are provided for guidance only. All rights are strictly reserved, Products shown in this catalogue are protected by international patents, while this publication (in whole or in part) without written consent from Gruppo Manfrotto srl is strictly forbidden and punishable by law. Because we constantly aim to improve our products, we reserve the right to amend or alter at any time and without prior notice the specifications of any item detailed in this publication.

ISSUE CODE LCAT06,G ISSUE NUMBER N°1 - 01/06